Washoe County Fiscal Year 2025-2029
County Manager Recommended Capital
Improvement Plan

Washoe County
Commission
Meeting
May 21, 2024

Eric P. Brown, County Manager







#### Five-Year Capital Improvement Plan

Capital Improvement Plan (CIP) - Planning tool to outline the County's capital needs for the next five years.

- NRS 354.5945; Submit to State Department of Taxation and Deb Management Commission by August 1st Each Year
- Estimated Cost > \$100,000 with a life-span > 1 Year
- Purchases, construction, improvement, or replacement of land, buildings, or equipment
- Technology Systems new or upgrade
- Maintenance of current physical assets



#### Infrastructure Scorecard

6/30/2022										06/3	30/20	23							
	Cata	cital Condi	tion Fund	ing Entire	eneed only	Public	afety Resili	ence Innova	tion over	<b>&gt;</b>	Capa	condi	tion Fundi	n& Futur	heed only	Public	afety Resili	ence Innova	ion overall
Road Pavement	Α	В-	С	D-	C-	A-	Α	В+	B-	Road Pavement	Α	C+	D+	D-	C-	A-	A-	B-	C+
Stormwater	Α	TBD	D	F	C-	A-	C	B+	С	Stormwater	C+	C-	D	F	C-	В	С	В	C-
Parks	В	C+	F	F	D	В	C	B+	D+	Parks	B+	С	С	D	D	B+	B-	В	C
Facilities Building	B-	C-	C-	D-	D	B-	Α	В-	C-	Facilities Building	B+	C-	B+	D	D-	B-	Α	B-	C+
Fleet	B+	C+	A-	A-	Α-	Α	Α	B+	В+	Fleet	В	C	Α-	Α-	Α	Α	Α	B+	B+
Sewer Collection	В	A-	A-	A-	В	В-	A-	B+	A-	Sewer Collection	A-	A-	A-	Α-	B+	A+	Α-	A-	Α
Reclaim Water	В	A-	A-	B+	В	A-	A-	B+	В+	Reclaim Water	B+	Α	A-	В	A-	Α	B+	В+	A-
Sewer Treatment	В+	В	Α-	Α-	В+	В+	В	В+	В+	Sewer Treatment	В+	В	A-	A-	В+	В+	В	В+	B+

The Infrastructure Scorecard tool provides and overall grade for the current state of our infrastructure and addresses the needs for maintaining and improving our infrastructure to support our community. Operational increases focus on the O&M grade, which also address funding, and condition. Capital focus addresses condition, funding, and future need.

FY23 compared to FY22, overall grades for Road Pavement and Stormwater decreased while Parks, Facilities Building, Sewer Collection, and Reclaim Water increased. Fleet and Sewer Treatment overall grades remained the same.

The baseline for capital infrastructure maintenance and repairs is approximately \$18M annually. General Fund support for FY25 to the Capital Improvements Fund increased by \$1M to \$12M for FY25 with the intent to increase the support each year until we reach the baseline.

#### **CIP-Committee:**

- Assistant County Managers
- Chief Financial Officer
- Chief Information Officer
- Comptroller
- Budget Manager
- Community Services
   Director


WASHOE COUNTY CAPITAL IMPROVEMENTS PLAN FISCAL YEAR 2025-2029 FUND SUMMARY									
	Year 1	Year 2	Year 3	Year 4	Year 5				
CAPITAL FUNDS SUMMARY	FY 2025	FY 2026	FY 2027	FY 2028	FY 2029	Total 5 Years			
Fund									
Capital Improvements Fund	130,180,578	28,465,545	11,658,284	27,521,245	8,069,312	205,894,965			
Parks Capital Fund	9,134,095	11,500,000	1,450,000	6,190,000	4,650,000	32,924,095			
Capital Facilities Tax Fund	_	-	-	-	-	-			
Roads Fund	4,306,000	4,383,680	4,515,190	4,650,646	4,790,165	22,645,682			
Other Funds	3,902,175	_	-	-	-	3,902,175			
Utilities Fund	82,088,000	8,700,000	16,472,000	14,857,000	3,250,000	125,367,000			
Equipment Services Fund	5,479,690	4,453,944	4,494,179	7,826,652	9,219,584	31,474,049			
<b>Total Funding Sources and Uses</b>	\$ 235,090,538	\$ 57,503,169	\$ 38,589,654	\$ 61,045,543	\$ 29,979,062	\$ 422,207,966			

FUNCTIONAL SUMMARY										
Functional Summary	Year 1 FY 2025	Year 2 FY 2026	Year 3 FY 2027	Year 4 FY 2028	Year 5 FY 2029	Total 5 Years				
Functional Summary	F1 2023	F1 2020	F1 2027	F1 2028	F1 2029	Total 5 Years				
Function										
General Government	21,284,909	8,577,608	7,585,701	18,249,728	12,462,202	68,160,148				
Judicial	4,875,345	2,486,569	596,569	334,069	1,347,319	9,639,871				
Public Safety	44,049,459	6,378,220	513,364	2,359,050	1,889,575	55,189,667				
Public Works	22,175,963	4,770,180	4,765,190	4,900,646	5,040,165	41,652,145				
Health and Sanitation	23,051,444	-	-	-	-	23,051,444				
Welfare	22,438,399	724,072	7,206,829	1,082,550	787,500	32,239,350				
Culture and Recreation	14,982,019	25,866,520	1,450,000	19,262,500	5,202,300	66,763,340				
Utilities	82,088,000	8,700,000	16,472,000	14,857,000	3,250,000	125,367,000				
Golf	75,000	-	-	-	-	75,000				
Building and Safety	70,000	-	-	-	-	70,000				
Total	\$ 235,090,538	\$ 57,503,169	\$ 38,589,654	\$ 61,045,543	\$ 29,979,062	\$ 422,207,966				



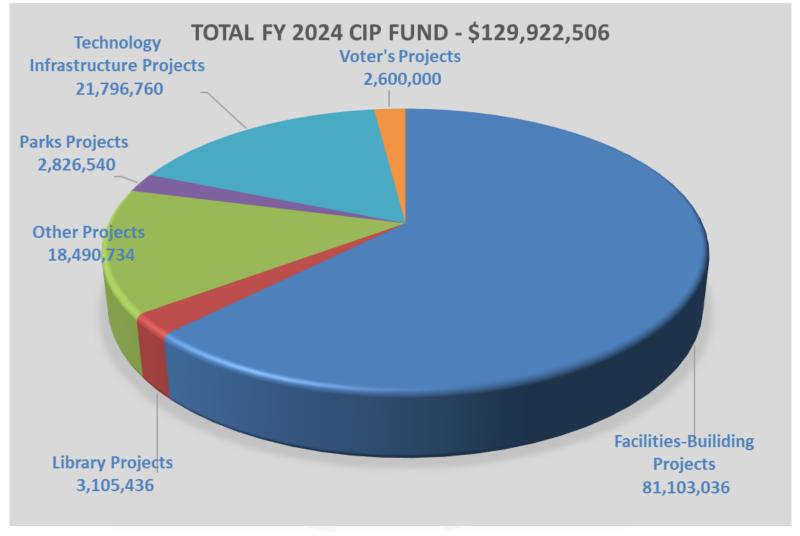
## FY 2025 Capital Improvements Fund

Recommended New Projects FY 2025	Estimated Cost
911 Parr Parking Lot Rehabilitation Phase II	12,000,000
Juvenile Services Case Mngmnt System (Other Funding Source)	1,200,000
CIP Grant Match	3,000,000
West Hills Rehabilitation (Other Funding Source)*	13,500,000
9th Street Data Center Upgrade	464,200
Recommended New Projects	30,164,200
*Note - West Hills Rehabilitation total budget is \$14 million; FY 2024 is	
expected to have \$500,000 in expenditures	
Other Projects and Expenditures	<b>Estimated Cost</b>
Existing Projects Carry-Over	97,424,706
Undesignated Budget	2,333,600
Salaries and Wages; Benefits; Other	258,072
Subtotal Other	100,016,378
Total Capital Improvements Fund	130,180,578





#### FY 2025 Capital Improvements Fund



\*Does not include \$258,072 of Personnel, Contracted Services, or Investment expenditures



## FY 2025 Parks Capital Fund



FY 2025 Recommended Projects - Parks Capital Fund	Estimated Cost
Galena Schoolhouse-Interior Renovations (carry-over)	446,563
South Valleys Regional Park Master Plan Implementation	759,500
Galena School House Reno CCCHP (carry-over)	147,086
Lazy 5 Drainage Improvements	150,000
Sun Valley Regional Park - Bike Park (carry-over)	150,000
Ballardini Loop Trails WC-1 (carry-over)	272,468
Carcione-Canepa Master Plan Implementation (carry-over)	252,810
WC-1 Lake Tahoe Bike Phase 4 (carry-over)	285,000
Rancho San Rafael Playground (carry-over)	708,573
Bowers Mansion Seismic Retrofit Ph III (carry-over)	410,727
WC-1 Riverbend Trails Phase 2 (carry-over)	195,967
Truckee Riverbend Trail LWCF (carry-over)	121,745
Rancho San Rafael Playground LWCF (carry-over)	428,183
Ballardini Water Rights WC-1 (carry-over)	58,742
Rancho Wetlands/UNR (carry-over)	287,887
Sierra Front Trail Planning (carry-over)	11,019
Bikeway Crystal Bay Incline TRPA (carry-over)	1,139,932
Undesignated Budget	3,307,895
Total Parks Capital Fund	9,134,095



### FY 2025 Utilities Fund







FY 2025 Recommended Projects - Utilities Fund	Estimated Cost
Steamboat Lift Station Replacement and 2nd Force Main (Rates)	3,800,000
Dump Truck (Rates)	350,000
STMWRF Projects (Rates)	250,000
Cold Springs WRF Projects (Rates)	1,046,400
LVWRF-RSWRF Upgrade, Lift Station, Effluent Pipeline, Decommissioning	
(Rates)	10,000
LVWRF-RSWRF Upgrade, Lift Station, Effluent Pipeline, Decommissioning	
(Connection Fees)	240,000
Pleasant Valley Interceptor - Reach 3 Conveyance Project (Connection Fees)	16,131,000
Steamboat Lift Station Replacement and 2nd Force Main (Connection Fees)	15,200,000
STMWRF 2020 Expansion (Connection Fees)	30,963,000
Effluent Distribution Expansion - Programmatic (Connection Fees)	13,400,000
Cold Springs WRF Projects (Connection Fees)	697,600
Total Utilities Fund	82,088,000




#### FY 2025 Roads/Equipment Services/Other Funds

FY 2025 Recommended Projects - Roads	<b>Estimated Cost</b>
Slurry Seal	3,300,000
Undesignated and Street Cut	1,006,000
Total Roads Capital	4,306,000
*Slurry Seal for FY25 includes Lemmon Valley, Crystal Bay, Bartley Ranch, Gerlach	Sun Valley, and
FY 2025 Recommended Projects - Equipment Services Fund and	
Other Funds	Estimated Cost
Equipment Services Capital (Heavy and Light Fleet)	5,479,690
Other Fund Projects	3,902,175







Note: Capital
Facilities Tax
appropriations
do not fund
Capital
Improvement
Projects, and
are not included
in the capital
projects total of
\$235.1 M.

FY 2025 Capital Facilities Tax	<b>Estimated Cost</b>
Services and Supplies	52,175
Payments to Other Agencies (City of Reno/City of Sparks)	1,240,552
Payments to State Highway Fund	6,766,646
Transfers to Roads Special Revenue Fund	5,175,000
Total Capital Facilities Tax	13,234,373

# STEED THE PROPERTY OF THE PROP

### Capital Improvement Program

- Long Term Capital Needs for Major New Facilities/Projects
  - IT Infrastructure/Systems Replacement
  - North Valleys Library
  - Second Judicial District Court Building
  - Senior Facilities
  - Detention Facility Infirmary
  - New Crime Lab
  - Regional Parks, Trails and Open Space Expansions
- No final decisions on any of the above needs
- Only Year 1 of the 5-Year CIP is funded per the Annual Budget
- May require use of debt financing with identified debt repayment revenue sources

# Questions/Discussion?

