COMMUNICATIONS AND REPORTS AUGUST 16, 2022

The following communications and reports were received, duly noted, and ordered placed on file with the Clerk:

COMMUNICATIONS

A. State of Nevada Department of Transportation – Contract No. 3930, Project No. SPSR-0659(004), dated July 29, 2022.

MONTHLY STATEMENTS/REPORTS

A. Clerk of the Court, Monthly Statement for month ending July 31, 2022.



STATE OF NEVADA DEPARTMENT OF TRANSPORTATION

1263 South Stewart Street Carson City, Nevada 89712

> KRISTINA SWALLOW, P.E. Director

July 29, 2022

Granite Construction Company 585 West Beach St Watsonville, CA 95076 Executed Copies Contract #3930

Contract #3930, Project #SPSR-0659(004), on SR 659, in Washoe County

Dear Sir or Madam:

This is to advise you that the subject contract has been completely executed effective July 29, 2022, and a satisfactory bond furnished and approved. We are, therefore, releasing your bid bond which accompanied your proposal.

A completed Contract Bonds and Proposal has been sent to you via DocuSign.

Sincerely,

Docusigned by:

Vanessa Pickles

Vanessa Pickles Contract Services

cc: Michael Fuess, District Engineer Ryan Hornback, Resident Engineer Contract Compliance Construction County Clerk

CONTRACT FORM

CONTRACT #3930

This Contract, made and entered into this 21st day of July 2022, by and between the State of Nevada Department of Transportation, hereinafter called the Department, and Granite Construction Company of 585 West Beach Street, Watsonville, CA 95076, hereinafter called the Contractor.

Witnesseth: The Contractor agrees with the Department that, for the consideration and agreements hereinafter mentioned and contained to be made and performed by the Department, and under the conditions expressed in a bond bearing even date with these presents, and hereunto annexed, that the Contractor shall and will at its own proper cost and expense, do all the work and furnish all the materials necessary for the substantial construction and completion, and to the satisfaction of the Department, of a portion of the highway system of the State of Nevada, being in the County of Washoe, on SR 659, Route Section SR659-1, Mileposts MP WA 17.05 to MP WA 17.90, for mill and fill, hereinafter called the Project, in strict conformity, in every part and particular, with the Department's Standard Specifications for Road and Bridge Construction 2014, Project Plans, Project Special Provisions, and Project Invitation to Bid, which are made a part hereof, and in full compliance with the terms of this Contract.

And the Contractor hereby further agrees to receive and accept the prices set forth in the Proposal – Contract #3930, Total Proposal Amount: Two Million Six Hundred Thirty-Three Thousand Six Hundred Thirty-Three Dollars and 00/100 Dollars (\$2,633,633.00), hereto annexed and thereby made a part of this Contract, as full compensation for furnishing all materials and labor, and the doing of all work, in strict accordance with the drawings and specifications hereinbefore mentioned, to the satisfaction of the Architect/Engineer and in the manner and under the conditions hereinbefore specified.

The Department hereby promises and agrees with the Contractor, to employ, and does hereby employ, the Contractor to provide the materials and do the work according to the terms and conditions herein contained and referred to, for the prices aforesaid, and hereby contracts to pay the same at the time, in the manner, and upon the conditions set forth herein; and the parties themselves, their heirs, executors, administrators, successors, and assigns, do hereby agree to the full performance of the covenants herein contained. The Contractor further agrees that no moneys payable under this Contract shall be assigned by power of attorney, or otherwise, except upon the written consent of the Department.

In the event that a Bidder's Preference was applied to the Contractor's Proposal and Bidder's Preference contributed to the Contractor being awarded the Contract, pursuant to subsection 2 of NRS 338.1389, subsection 2 of NRS 338.147, subsection 3 of NRS 338.1693, subsection 3 of NRS 338.1727 or subsection 2 of NRS 408.3886 a contractor must submit to the Department a signed affidavit which certifies that, for the duration of the project, collectively, and not on any specific day:

- a) At least 50 percent of the workers employed on the project, including, without limitation, any employees of the Contractor and of any subcontractor engaged on the project, will hold a valid driver's license or identification card issued by the Department of Motor Vehicles of the State of Nevada;
- b) All vehicles used primarily for the project will be:
 - 1. Registered and partially apportioned to Nevada pursuant to the International Registration Plan, as adopted by the Department of Motor Vehicles pursuant to NRS 706.826; or
 - 2. Registered in this State.
- c) The Contractor and any subcontractor engaged on the project will maintain and make available for inspection within this State his or her records concerning payroll relating to the project.

Contractor agrees that failure to comply with any requirement of paragraphs (a) to (c), inclusive, above at any time during the entire duration of the Project is a material breach of this Contract and entitles the Department to liquidated damages against the party responsible for a failure to comply with a requirement of paragraphs (a) to (c), inclusive above. If a party to the Contract causes a material breach of contract between the Contractor and the Department as a result of a failure to comply with paragraphs (a) to (c), inclusive, above, the party is liable to the Department for liquidated damages in the amount of one percent (1%) of the cost of the largest contract to which he or she is a party. The Department may recover this amount directly against the party that causes the material breach, and no other party is liable to the Department for liquidated damages. These damages are not intended as a penalty. Damages are difficult to ascertain, and the Parties agree that this amount is a reasonable estimate of presumed actual damages. Contractor must provide in any contract between Contractor and any subcontractor for the apportionment of liquidated damages assessed pursuant to this section if a person other than Contractor was responsible for the breach of this Contract for the Project caused by a failure to comply with a requirement of paragraphs (a) to (c), inclusive, above. The apportionment of liquidated damages must be in proportion to the responsibility of each party for the breach.

During the performance of this contract, the contractor, for itself, its assignees and successors in interest agrees as follows:

- (1) Compliance with Regulations: The Contractor shall comply with the Regulation relative to nondiscrimination in federally-assisted programs of the Department of Transportation (hereinafter, "DOT") Title 49, Code of Federal Regulations, Part 21, and the Federal Highway Administration (hereinafter "FHWA") Title 23, Code of Federal Regulations, Part 200 as they may be amended from time to time, (hereinafter referred to as the Regulations), which are herein incorporated by reference and made a part of this contract.
- (2) Nondiscrimination: The Contractor, with regard to the work performed by it during the contract, shall not discriminate on the basis of race, color, religion, sex, sexual orientation, gender identity or expression, age, disability, or national origin and low-income status in the selection and retention of subcontractors, including procurements of materials and leases of equipment. The Contractor shall not participate either directly or indirectly in the discrimination prohibited by 49 CFR, section 21.5 of the Regulations, including employment practices when the contract covers a program set forth in Appendix B of the Regulations.
- (3) Solicitations for Subcontractors, Including Procurements of Materials and Equipment: In all solicitations either by competitive bidding or negotiation made by the Contractor for work to be performed under a subcontract, including procurements of materials or leases of equipment, each potential subcontractor or supplier shall be notified by the Contractor of the Contractor's obligations under this contract and the Regulations relative to nondiscrimination on the grounds of race, color, religion, sex, sexual orientation, gender identity or expression, age, disability, or national origin and low income status.
- (4) Information and Reports: The Contractor shall provide all information and reports required by the Regulations or directives issued pursuant thereto, and shall permit access to its books, records, accounts, other sources of information, and its facilities as may be determined by the Nevada Department of Transportation (hereinafter, "NDOT") or the FHWA to be pertinent to ascertain compliance with such Regulations, orders and instructions. Where any information required of a Contractor is in the exclusive possession of another who fails or refuses to furnish this information the Contractor shall so certify to the NDOT, or the FHWA as appropriate, and shall set forth what efforts it has made to obtain the information.
- (5) **Sanctions for Noncompliance:** In the event of the Contractor's noncompliance with the nondiscrimination provisions of this contract, the NDOT shall impose such contract sanctions as it or the FHWA may determine to be appropriate, including, but not limited to:
 - a. withholding of payments to the Contractor under the contract until the Contractor complies, and/or
 - b. cancellation, termination or suspension of the contract, in whole or in part.

(6) **Incorporation of Provisions:** The Contractor shall include the provisions of paragraphs (1) through (6) in every subcontract, including procurements of materials and leases of equipment, unless exempt by the Regulations, or directives issued pursuant thereto.

It is further agreed, by and between the parties hereto, that should there be any conflict between the terms of this Contract and the Proposal of the Contractor, then this Contract shall control, and nothing herein shall be considered an acceptance of the terms of such Proposal conflicting therewith.

And the Contractor hereby further agrees that the payment of the final amount due under this Contract shall release the State of Nevada and the Department of Transportation from any and all claims or liability on account of work performed under this Contract other than such claims, if any, as may be specifically excepted by the Contractor in writing at the time final payment is made.

In Witness Whereof, each party to the presents have hereunto caused this Contract to be executed by a duly authorized representative as of the year and date first above written.

Attested:	Through the Department of Transportation
Existina L. Swallow	
Director, Department of Transportation	Chairman, Board of Directors, Department of Transportation
	Dated:
Approved as to Form and Legality: Dennis Gallagur 65EE3F49CACD400	By: Usuay Stinson
Deputy Attorney General, Chief Counsel	Ashley Stinson Vice President Name and Title



PERFORMANCE BOND

Whereas, the Nevada Department of Transportation, hereinafter designated as "NDOT", has awarded to Granite Construction Company of 585 West Beach Street, Watsonville, CA 95076, hereinafter designated "PRINCIPAL", Contract #3930 dated July 21, 2022, for the following work: Construction of a portion of the State Route Highway System in Washoe County, on SR 659, for mill and fill; and

Whereas, PRINCIPAL is required under the terms of said Contract and by law to furnish a Bond for the performance of said Contract:

Now therefore, we PRINCIPAL, and Travelers Casualty and Surety Company of America

(Surety Company Name and Primary Address)

hereinafter designated "SURETY", are held and firmly bound unto NDOT, in the sum of Two Million Six Hundred Thirty-Three Thousand Six Hundred Thirty-Three Dollars and 00/100 Dollars (\$2,633,633.00), lawful money of the United States, being not less than one hundred percent (100%) of the estimated contract cost of the work, for the payment of which sum well and truly to be made, we bind ourselves, our heirs, executors, administrators, and successors, jointly and severally, firmly by these presents.

THE CONDITION OF THIS OBLIGATION IS SUCH, that if the above-bounden PRINCIPAL's heirs, executors, administrators, successors, or assigns, shall in all things stand to and abide by, and well and truly keep and faithfully perform the covenants, conditions, and agreements in the Contract and any alterations made as therein provided, on PRINCIPAL's part to be kept and performed at the time and in the manner therein specified, and in all respects according to their true intent and meaning; and shall indemnify and save harmless NDOT, its officers and agents, as therein stipulated; then this obligation shall become null and void. Otherwise, it shall be and remain in full force and virtue.

SURETY, for value received, hereby stipulates and agrees that no change, extension of time, alteration or addition to the terms of Contract, or to the work to be performed thereunder, shall in any way affect its obligation on this Bond, and it does hereby waive notice of any such change, extension of time, alteration or addition to the terms of the Contract or to the work.

And SURETY, for value received, hereby stipulates and agrees, if requested to do so by NDOT, to perform and fully complete the work mentioned and described in said Contract, pursuant to the terms, conditions and covenants thereof, if for any cause, said Principal fails or neglects to so perform and fully complete said work; the said SURETY further agrees to commence said work to full completion within twenty (20) days after notice thereof from NDOT, and to fully complete the same with all due diligence and in accordance with the plans and specifications.

And SURETY, for value received, further stipulates and agrees that should NDOT incur attorney's fees or other expenses for the enforcement of the Contract or this Bond, the same shall be paid by SURETY to NDOT.

The Surety Company hereby certifies that it is duly authorized by certificate of authority issued by the State of Nevada Division of Insurance to conduct business in the State of Nevada.

By:

Docusigned by:

John Gilliand

Attorney in Fact (on file with the NV Division of Insurance)

Name: John Gilliland

Date: 07/25/2022

By:

Granite Construction Company

Docusigned by:

Still Still

8886A935194A49fignature on behalf of Principal

Name and Title: Ashley Stinson

Vice President

Alliant Insurance Services, Inc.

Name of Resident Agent

2300 West Sahara Street, Suite 800

Resident Agent Street Address

Las Vegas, NV 89102

Resident Agent City and State

NOTE TO SURETY ON BOND: Certificates of authority for Attorneys in Fact must be on file with the Department of Transportation and the Insurance Commissioner of the State of Nevada.

Bond No(s): 107611642

______ Approval of Bond

Dunn's Gallaguer

07/25/2022

Deputy Attorney General, Chief Counsel

Date

PAYMENT BOND

Whereas, the Nevada Department of Transportation, hereinafter designated as "NDOT", has awarded to Granite Construction Company of 585 West Beach Street, Watsonville, CA 95076, hereinafter designated "PRINCIPAL", Contract #3930 dated July 21, 2022, for the following work: Construction of a portion of the State Route Highway System in Washoe County, on SR 659, for mill and fill; and

Whereas, PRINCIPAL is required under the terms of said Contract and by law to furnish a Bond for labor and materials used in said Contract:

Now therefore, we PRINCIPAL, and Travelers Casualty and Surety Company of America

(Surety Company Name and Primary Address)

hereinafter designated "SURETY", are held and firmly bound unto NDOT, in the sum of Two Million Six Hundred Thirty-Three Thousand Six Hundred Thirty-Three Dollars and 00/100 Dollars (\$2,633,633.00), lawful money of the United States, being not less than one hundred percent (100%) of the estimated contract cost of the work, for the payment of which sum well and truly to be made, we bind ourselves, our heirs, executors, administrators, and successors, jointly and severally, firmly by these presents.

THE CONDITION OF THIS OBLIGATION IS SUCH, that if the above-bounden PRINCIPAL's heirs, executors, administrators, successors, or assigns, shall in all things stand to and abide by, and well and truly keep and faithfully perform the covenants, conditions, and agreements in the Contract and any alterations made as therein provided, on PRINCIPAL's part to be kept and performed at the time and in the manner therein specified, and in all respects according to their true intent and meaning; and shall indemnify and save harmless NDOT, its officers and agents, as therein stipulated; then this obligation shall become null and void. Otherwise, it shall be and remain in full force and virtue.

SURETY, for value received, hereby stipulates and agrees that no change, extension of time, alteration or addition to the terms of Contract, or to the work to be performed thereunder, shall in any way affect its obligation on this Bond, and it does hereby waive notice of any such change, extension of time, alteration or addition to the terms of the Contract or to the work.

And SURETY, for value received, hereby stipulates and agrees, if requested to do so by NDOT, to perform and fully complete the work mentioned and described in said Contract, pursuant to the terms, conditions and covenants thereof, if for any cause, said Principal fails or neglects to so perform and fully complete said work; the said SURETY further agrees to commence said work to full completion within twenty (20) days after notice thereof from NDOT, and to fully complete the same with all due diligence and in accordance with the plans and specifications.

And SURETY, for value received, further stipulates and agrees that should NDOT incur attorney's fees or other expenses for the enforcement of the Contract or this Bond, the same shall be paid by SURETY to NDOT.

The Surety Company hereby certifies that it is duly authorized by certificate of authority issued by the State of Nevada Division of Insurance to conduct business in the State of Nevada.



Name: John Gilliland

Date: 07/25/2022



Name and Title: Ashley Stinson

Vice President

Alliant Insurance Services, Inc.

Name of Resident Agent

Granite Construction Company

2300 West Sahara Street, Suite 800

Resident Agent Street Address

Las Vegas, NV 89102

Resident Agent City and State

NOTE TO SURETY ON BOND: Certificates of authority for Attorneys in Fact must be on file with the Department of Transportation and the Insurance Commissioner of the State of Nevada.

Bond No(s): 107611642

Dennis Gallaguer

Dennis Gallaguer

07/25/2022

Deputy Attorney General, Chief Counsel

Date

Nevada Department of Transportation

Bid Proposal



The undersigned, as bidder, declares that the only person or parties interested in this proposal as principals are those named herein, that this proposal is made without collusion with any other person, firm, or corporation, that they have carefully examined the proposed form of contract and the plans and specifications therein referred to and made a part thereof, and they propose and agree, if this proposal is accepted, that they will contract with the Nevada Department of Transporation, in the form of the contract prescribed, to provide all necessary machinery, tools, apparatus and other means of construction, and to do all work and furnish all the materials specified in the contract and annexed plans and specifications, in the manner and time prescribed and according to the requirements of the Engineer as therein set forth, it being understood and agreed that the quantities shown herein are approximate only and are subject to increase or decrease, and that they will accept full payment.

Contract Number:	3930
Location:	SR 659
County:	WASHOE

Contractor Profile:

Contractor: Granite Construction Company

Contractor ID: 125

Address: 585 West Beach Street

Watsonville, CA 95076

Phone: (831) 724-1011

Fax: (775) 358-0372

Email: kyle.larkin@gcinc.com

Submission/Upload Date/Time (PT): July 07, 2022 11:33 AM

Acknowledgment of Addenda:

Seq#	Date	User
1	7/7/2022	Taylor Polan

Proposal Guaranty

Bond Amount: \$131,681.65 Surety 2000

Bond Authorization Code or Check#SNV07016660

Contract Number: 3930

Bid Opening Date: July 07, 2022 01:30 PM

Contract Number: 3930 Location: SR 659

Description: mill and fill

Proposal For: Granite Construction Company

County: WASHOE **Project Funding:** STATE

District: DISTRICT 2

Seq#	Item#	Description	Unit	Quantity	Unit Price	Extended Price
1	2020925	REMOVAL OF PULL BOX	EACH	13.000	\$240.00	\$3,120.00
2	2020935	REMOVAL OF COMPOSITE SURFACE	CUYD	20.000	\$200.00	\$4,000.00
3	2020955	REMOVAL OF BITUMINOUS SHOULDER DIKE	LINFT	16.000	\$37.00	\$592.00
4	2020990	REMOVAL OF BITUMINOUS SURFACE (COLD MILLING)	SQYD	56,867.000	\$5.40	\$307,081.80
5	2020995	REMOVAL OF BITUMINOUS SURFACE (MISCELLANEOUS COLD MILLING)	SQYD	2,843.000	\$5.90	\$16,773.70
6	3020140	TYPE 1 CLASS B AGGREGATE BASE	CUYD	15.000	\$290.00	\$4,350.00
7	4020130	PLANTMIX BITUMINOUS SHOULDER DIKES	LINFT	16.000	\$170.00	\$2,720.00
8	4020180	PLANTMIX SURFACING (TYPE 2) (WET)	TON	9,278.000	\$132.00	\$1,224,696.00
9	4030110	PLANTMIX OPEN-GRADED SURFACING (3/8-INCH) (WET)	TON	2,182.000	\$205.00	\$447,310.00
10	6090260	ADJUSTING MANHOLE COVERS (METHOD B)	EACH	9.000	\$4,200.00	\$37,800.00
11	6090570	ADJUSTING COVERS (SPECIAL)	EACH	1.000	\$4,200.00	\$4,200.00
12	6090600	ADJUSTING VALVE COVERS (METHOD B)	EACH	3.000	\$4,200.00	\$12,600.00
13	6130880	CLASS AA CONCRETE CURB AND GUTTER (TYPE 7) (MODIFIED)	LINFT	19.000	\$195.00	\$3,705.00
14	6180250	REMOVE AND RESET GUARDRAIL	LINFT	84.000	\$65.75	\$5,523.00
15	6230230	NO. 5 PULL BOX	EACH	13.000	\$1,040.00	\$13,520.00
16	6230775	LOOP DETECTOR	EACH	96.000	\$690.00	\$66,240.00
17	6231820	3-INCH CONDUIT	LINFT	120.000	\$40.00	\$4,800.00
18	6240130	UNIFORMED TRAFFIC CONTROL OFFICER	FA	1.000	\$21,000.00	\$21,000.00
19	6240140	TRAFFIC CONTROL SUPERVISOR	DAY	30.000	\$1,400.00	\$42,000.00
20	6250490	RENT TRAFFIC CONTROL DEVICES	LS	1.000	\$150,000.00	\$150,000.00
21	6280120	MOBILIZATION	LS	1.000	\$192,947.25	\$192,947.25
22	6320800	EPOXY PAVEMENT STRIPING (VARIES)	SQFT	1,120.000	\$10.00	\$11,200.00
23	6320830	EPOXY PAVEMENT STRIPING (8-INCH DOTTED WHITE)	LINFT	633.000	\$0.75	\$474.75
24	6320870	EPOXY PAVEMENT STRIPING (BROKEN WHITE)	MILE	2.960	\$1,000.00	\$2,960.00
25	6320920	EPOXY PAVEMENT STRIPING (6-INCH SOLID WHITE)	MILE	1.580	\$5,000.00	\$7,900.00

27 6320950 EPOXY PAVEMENT STRIPING (12-INCH SOLID WHITE) LINFT 68.000 \$6.00 28 6321010 EPOXY PAVEMENT STRIPING (SOLID YELLOW) MILE 1.480 \$4,000.00 29 6341030 THERMOPLASTIC PAVEMENT MARKING (24-INCH SOLID WHITE) LINFT 1,071.000 \$16.50 30 6341060 THERMOPLASTIC PAVEMENT MARKING (VARIES) SQFT 907.000 \$20.00	Seq# Item# 6320930		Unit LINFT	Quantity 2,640.000	Unit Price \$0.75	Extended Price \$1,980.00
29 6341030 THERMOPLASTIC PAVEMENT MARKING (24-INCH SOLID WHITE) LINFT 1,071.000 \$16.50	27 6320950	950 EPOXY PAVEMENT STRIPING (12-INCH SOLID WHITE)	LINFT	68.000	\$6.00	\$408.00
	28 6321010	010 EPOXY PAVEMENT STRIPING (SOLID YELLOW)	MILE	1.480	\$4,000.00	\$5,920.00
30 6341060 THERMOPLASTIC PAVEMENT MARKING (VARIES) SQFT 907.000 \$20.00	29 6341030	030 THERMOPLASTIC PAVEMENT MARKING (24-INCH SOLID WHITE)	LINFT	1,071.000	\$16.50	\$17,671.50
	6341060	060 THERMOPLASTIC PAVEMENT MARKING (VARIES)	SQFT	907.000	\$20.00	\$18,140.00
31 6370110 TEMPORARY POLLUTION CONTROL LS 1.000 \$2,000.00	6370110	110 TEMPORARY POLLUTION CONTROL	LS	1.000	\$2,000.00	\$2,000.00

Total Bid for Award Consideration:

\$2,633,633.00



Travelers Casualty and Surety Company of America Travelers Casualty and Surety Company St. Paul Fire and Marine Insurance Company

POWER OF ATTORNEY

KNOW ALL MEN BY THESE PRESENTS: That Travelers Casualty and Surety Company of America, Travelers Casualty and Surety Company, and St. Paul Fire and Marine Insurance Company are corporations duly organized under the laws of the State of Connecticut (herein collectively called the "Companies"), and that the Companies do hereby make, constitute and appoint **John D Gilliland** of **WATSONVILLE**,

California , their true and lawful Attorney-in-Fact to sign, execute, seal and acknowledge any and all bonds, recognizances, conditional undertakings and other writings obligatory in the nature thereof on behalf of the Companies in their business of guaranteeing the fidelity of persons, guaranteeing the performance of contracts and executing or guaranteeing bonds and undertakings required or permitted in any actions or proceedings allowed by law.

IN WITNESS WHEREOF, the Companies have caused this instrument to be signed, and their corporate seals to be hereto affixed, this 3rd day of February, 2017.







State of Connecticut

City of Hartford ss.

By: Robert L. Raney, Senior Vice President

On this the **3rd** day of **February**, **2017**, before me personally appeared **Robert L. Raney**, who acknowledged himself to be the Senior Vice President of Travelers Casualty and Surety Company of America, Travelers Casualty and Surety Company, and St. Paul Fire and Marine Insurance Company, and that he, as such, being authorized so to do, executed the foregoing instrument for the purposes therein contained by signing on behalf of the corporations by himself as a duly authorized officer.

In Witness Whereof, I hereunto set my hand and official seal.

My Commission expires the 30th day of June, 2021



Marie C Tetraut

This Power of Attorney is granted under and by the authority of the following resolutions adopted by the Boards of Directors of Travelers Casualty and Surety Company of America, Travelers Casualty and Surety Company, and St. Paul Fire and Marine Insurance Company, which resolutions are now in full force and effect, reading as follows:

RESOLVED, that the Chairman, the President, any Vice Chairman, any Executive Vice President, any Senior Vice President, any Vice President, any Second Vice President, the Treasurer, any Assistant Treasurer, the Corporate Secretary or any Assistant Secretary may appoint Attorneys-in-Fact and Agents to act for and on behalf of the Company and may give such appointee such authority as his or her certificate of authority may prescribe to sign with the Company's name and seal with the Company's seal bonds, recognizances, contracts of indemnity, and other writings obligatory in the nature of a bond, recognizance, or conditional undertaking, and any of said officers or the Board of Directors at any time may remove any such appointee and revoke the power given him or her; and it is

FURTHER RESOLVED, that the Chairman, the President, any Vice Chairman, any Executive Vice President, any Senior Vice President or any Vice President may delegate all or any part of the foregoing authority to one or more officers or employees of this Company, provided that each such delegation is in writing and a copy thereof is filed in the office of the Secretary; and it is

FURTHER RESOLVED, that any bond, recognizance, contract of indemnity, or writing obligatory in the nature of a bond, recognizance, or conditional undertaking shall be valid and binding upon the Company when (a) signed by the President, any Vice Chairman, any Executive Vice President, any Senior Vice President or any Vice President, any Second Vice President, the Treasurer, any Assistant Treasurer, the Corporate Secretary or any Assistant Secretary and duly attested and sealed with the Company's seal by a Secretary or Assistant Secretary; or (b) duly executed (under seal, if required) by one or more Attorneys-in-Fact and Agents pursuant to the power prescribed in his or her certificate or their certificates of authority or by one or more Company officers pursuant to a written delegation of authority; and it is

FURTHER RESOLVED, that the signature of each of the following officers: President, any Executive Vice President, any Senior Vice President, any Vice President, any Assistant Vice President, any Secretary, and the seal of the Company may be affixed by facsimile to any Power of Attorney or to any certificate relating thereto appointing Resident Vice Presidents, Resident Assistant Secretaries or Attorneys-in-Fact for purposes only of executing and attesting bonds and undertakings and other writings obligatory in the nature thereof, and any such Power of Attorney or certificate bearing such facsimile signature or facsimile seal shall be valid and binding upon the Company and any such power so executed and certified by such facsimile signature and facsimile seal shall be valid and binding on the Company in the future with respect to any bond or understanding to which it is attached.

I, **Kevin E. Hughes**, the undersigned, Assistant Secretary of Travelers Casualty and Surety Company of America, Travelers Casualty and Surety Company, and St. Paul Fire and Marine Insurance Company, do hereby certify that the above and foregoing is a true and correct copy of the Power of Attorney executed by said Companies, which remains in full force and effect.

Dated this 25

day of July

2022.







Kevin E. Hughes, Assistant Secretary

DocuSign Envelope ID: F6C8B158-D93B-4030-9FB1-FA6732837C8B

(6) **Incorporation of Provisions:** The Contractor shall include the provisions of paragraphs (1) through (6) in every subcontract, including procurements of materials and leases of equipment, unless exempt by the Regulations, or directives issued pursuant thereto.

It is further agreed, by and between the parties hereto, that should there be any conflict between the terms of this Contract and the Proposal of the Contractor, then this Contract shall control, and nothing herein shall be considered an acceptance of the terms of such Proposal conflicting therewith.

And the Contractor hereby further agrees that the payment of the final amount due under this Contract shall release the State of Nevada and the Department of Transportation from any and all claims or liability on account of work performed under this Contract other than such claims, if any, as may be specifically excepted by the Contractor in writing at the time final payment is made.

In Witness Whereof, each party to the presents have hereunto caused this Contract to be executed by a duly authorized representative as of the year and date first above written.

Attested:	STATE OF NEVADA
	Through the Department of Transportation
Director, Department of Transportation	Chairman, Board of Directors, Department of Transportation
	Dated: 2-76-22
Approved as to Form and Legality:	
DocuSigned by:	
Dennis Gallagher	By: Ashley Stinson
——65EE3F49CACD400 Deputy Attorney General, Chief Counsel	8B86A935194A4DF
one of financial processors of the copyright and the copyright of the copyright and	Ashley Stinson Vice President
	Name and Title



Nevada Department of Transportation

Estimate of Quantities Report

Quantities shown are approximate and subject to change

Bid Opening Date: July 07, 2022 01:30 PM

District: DISTRICT 2

Contract Number: 3930

Estimate Range: R19 \$1,550,000.01 to \$1,850,000

Location: SR 659

Description: mill and fill

Project No(s): SPSR-0659(004)

Project Funding: STATE

Seq#	Item Number	Unit of Measure	Quantity	Description
1	2020925	EACH	13.000	REMOVAL OF PULL BOX
2	2020935	CUYD	20.000	REMOVAL OF COMPOSITE SURFACE
3	2020955	LINFT	16.000	REMOVAL OF BITUMINOUS SHOULDER DIKE
4	2020990	SQYD	56,867.000	REMOVAL OF BITUMINOUS SURFACE (COLD MILLING)
5	2020995	SQYD	2,843.000	REMOVAL OF BITUMINOUS SURFACE (MISCELLANEOUS COLD MILLING)
6	3020140	CUYD	15.000	TYPE 1 CLASS B AGGREGATE BASE
7	4020130	LINFT	16.000	PLANTMIX BITUMINOUS SHOULDER DIKES
8	4020180	TON	9,278.000	PLANTMIX SURFACING (TYPE 2) (WET)
9	4030110	TON	2,182.000	PLANTMIX OPEN-GRADED SURFACING (3/8-INCH) (WET)
10	6090260	EACH	9.000	ADJUSTING MANHOLE COVERS (METHOD B)
11	6090570	EACH	1.000	ADJUSTING COVERS (SPECIAL)
12	6090600	EACH	3.000	ADJUSTING VALVE COVERS (METHOD B)
13	6130880	LINFT	19.000	CLASS AA CONCRETE CURB AND GUTTER (TYPE 7) (MODIFIED)
14	6180250	LINFT	84.000	REMOVE AND RESET GUARDRAIL
15	6230230	EACH	13.000	NO. 5 PULL BOX
16	6230775	EACH	96.000	LOOP DETECTOR
17	6231820	LINFT	120.000	3-INCH CONDUIT

Contract Number: 3930 Page 1 of 2

Nevada Department of TransportationEstimate of Quantities Report

Quantities shown are approximate and subject to change

Seq# 18	Item Number 6240130	Unit of Measure FA	Quantity 1.000	Description UNIFORMED TRAFFIC CONTROL OFFICER
19	6240140	DAY	30.000	TRAFFIC CONTROL SUPERVISOR
20	6250490	LS	1.000	RENT TRAFFIC CONTROL DEVICES
21	6280120	LS	1.000	MOBILIZATION
22	6320800	SQFT	1,120.000	EPOXY PAVEMENT STRIPING (VARIES)
23	6320830	LINFT	633.000	EPOXY PAVEMENT STRIPING (8-INCH DOTTED WHITE)
24	6320870	MILE	2.960	EPOXY PAVEMENT STRIPING (BROKEN WHITE)
25	6320920	MILE	1.580	EPOXY PAVEMENT STRIPING (6-INCH SOLID WHITE)
26	6320930	LINFT	2,640.000	EPOXY PAVEMENT STRIPING (8-INCH SOLID WHITE)
27	6320950	LINFT	68.000	EPOXY PAVEMENT STRIPING (12-INCH SOLID WHITE)
28	6321010	MILE	1.480	EPOXY PAVEMENT STRIPING (SOLID YELLOW)
29	6341030	LINFT	1,071.000	THERMOPLASTIC PAVEMENT MARKING (24-INCH SOLID WHITE)
30	6341060	SQFT	907.000	THERMOPLASTIC PAVEMENT MARKING (VARIES)
31	6370110	LS	1.000	TEMPORARY POLLUTION CONTROL

Contract Number: 3930 Page 2 of 2

NEVADA DEPARTMENT OF TRANSPORTATION

INVITATION TO BID

Contract No. 3930

SR 659, in Washoe County

Mill and Fill

Engineer's Estimate: R19 (\$1,550,000.01 to \$1,850,000.00)

State Bidder's Preference applies to this project

This project has a Small Business Enterprise (SBE) Goal of 4.50%.



For questions regarding bid preparation, obtaining plans, specifications and project documents, please contact:

NDOT Contract Services 1263 South Stewart Street, Room 101 Carson City, NV 89712 Phone: (775) 888-7070 Hours: 8:00am – 5:00pm Monday to Friday

CONTENTS

BID PREPARATION	2
STATE BIDDER'S PREFERENCE	3
DOCUMENTS INCORPORATED INTO THE CONTRACT	3
DOCUMENTS TO ASSIST IN BID PREPARATION	3
*DISCLAIMER	4
AFFIRMATIVE ACTION	4
SMALL BUSINESS ENTERPRISES	6
OSHA/MSDS REQUIREMENTS	7
CLEAN WATER ACT	
CLEAN AIR REQUIREMENTS	7
BID PROTESTS	7
DEPARTMENT DISCLAIMERS	9
BID CHECKLIST	10

BID PREPARATION

The bid opening date and time for this project (unless modified by an addenda) is July 7, 2022, 1:30:00 PM, PDT. It is the responsibility of the Contractor to ensure their bid, subcontractor reports and any supporting documentation is received by the Nevada Department of Transportation (NDOT) via the Electronic Bidding System (iCX) no later than the submittal deadlines. NDOT will not be responsible for bids and reports not completed and/or successfully transmitted by the deadline for submittal.

The right is reserved to reject any or all proposals, or to accept the proposal deemed best for the interests of the State of Nevada.

All bids are subject to NDOT verification.

- 1. Contractors and subcontractors are required to hold a valid Contractor's license of a class corresponding to the work to be done, in accordance with the provisions of NRS 624, prior to submitting a bid.
- 2. All bidders must be prequalified in accordance with the provisions of NRS 408, and the prequalification statement must be current through the date the contract is awarded.
- 3. Bidders are responsible to comply with all State, County and Local laws, statutes, policies and procedures required to perform the scope of work. All bidders must comply with the requirements of doing business in Nevada, as directed by the Office of the Secretary of State (including a State Business License), and any other County or Local agencies as may be applicable.
- 4. All Contractors doing business in Nevada must have a Federal Tax Identification Number.
- 5. Carefully review the accompanying plans and specifications for this contract. Any questions regarding the project must be submitted in writing via the Department's website at http://www.nevadadot.com/doing-business/contractors-construction. Questions should be submitted before 4:00 pm Pacific Time 10 days prior to the scheduled bid opening to ensure an answer. Questions submitted after the deadline will be answered at the discretion of the Project Manager.
- 6. All proposals must be accompanied by a proposal guaranty (bid bond or other guaranty) made unconditionally payable to the Nevada Department of Transportation in the amount equal to 5% of total bid amount. The guaranty may be cash, cashier's check, certified check, money order, bank draft, an undertaking executed by a corporate surety company authorized to do business in the State of Nevada, an electronic bid bond validated with Surety 2000 or SurePath, or any other guaranty that may be especially approved by the Department. Such proposal guaranty is to be forfeited to the Department should the bidder to whom the contract is awarded fail to enter into the contract within 20 days of the award of the contract.
- 7. No bids can be accepted after the time set for opening bids. Electronic bids cannot be submitted to the vault after the bid opening time. NDOT cannot make any exceptions due to bidder's internet services or any other emergency situations.
- 8. The successful bidder will enter into a contract with NDOT using the standard contract form, a draft of which is included in this document.

06/15/2022 Contract #3930 Page 2 of 82

STATE BIDDER'S PREFERENCE

This is a State funded project. Nevada-owned businesses meeting the qualifications of NRS 338.1389 and holding a valid Certificate of Eligibility issued by the Nevada State Contractor's Board are eligible to receive a 5% bidder's preference in the evaluation of their proposal for ranking purposes. A Uniform Affidavit of Certification for Preference Bidding (Bidder's Preference Affidavit) must be acknowledged via the NDOT Electronic Bidding system no later than 2 hours after the bid opening. Bidders must also upload their Certificate of Eligibility via the NDOT Electronic Bidding System (iCX).

DOCUMENTS INCORPORATED INTO THE CONTRACT

1. The Qualified Products List (QPL) dated March 14,2022, shall be used on this contract.

DOCUMENTS TO ASSIST IN BID PREPARATION

- 1. Transportation Management Plans (TMP) * (see disclaimer below)
- 2. Project Workforce (Apprenticeship Utilization Act of 2019):
 - a. AUA Project Workforce Checklist (form attached)
 - b. AUA Request for Waiver (form attached)

also available at:

https://www.nevadadot.com/doing-business/external-civil-rights/contract-compliance

- 3. Other files * (see disclaimer below)
 - a. Informational Purposes Only Documents
 - b. Flood Control
- 4. The FHWA Publications "Manual on Uniform Traffic Control Devices, 2009 (MUTCD)" and the "Standard Highway Signs" may be purchased using links provided at: http://mutcd.fhwa.dot.gov/ser-pubs.htm.
- 5. The "Rental Rate Blue Book" may be purchased from Equipment Watch at: https://equipmentwatch.com or by calling 1-800-669-3282.
- 6. The Nevada Sign Supplement, 2006, is available at: http://www.nevadadot.com/home/showdocument?id=4462
- 7. The following is a list of documents available for purchase from NDOT Contract Services:

•	Standard Specifications for Road and Bridge Construction, 2014**	\$20.00
•	Digital Elevation Models (Disclaimer and Agreement required at time of purchase)	\$10.00
•	Standard Plans for Road and Bridge Construction, 2017**	\$15.00
•	Construction Stakeout Manual	\$ 7.00
•	Construction Site Best Management Practices Manual (BMPs)	\$30.00

^{**}also available at no charge in pdf format at:

http://www.nevadadot.com/doing-business/about-ndot/ndot-divisions/engineering/design/standard-specifications-and-plans

8. Employment lists may be obtained from the Nevada Department of Employment, Training and Rehabilitation.

06/15/2022 Contract #3930 Page 3 of 82

*DISCLAIMER

If available, additional electronic engineering data—plans, profiles, maps, digital elevation models, images, and their associated cartographic or survey information—compiled for specific Nevada Department of Transportation (NDOT) applications only, are available for download for the above referenced contract. Documents or links can be found on the Contract Documents tab on the website here: https://www.nevadadot.com/doing-business/contractors-construction/contract-services/bid-letting. They are for informational purposes only.

This digital information is furnished by NDOT and/or its representatives as a courtesy and is accepted or used by the recipient with the understanding that the State of Nevada and/or its representatives make no warranties, expressed or implied, concerning the accuracy, completeness, reliability or suitability of this data, of its constituent parts, or of any supporting data. Recompilation of the raw data provided, exceeding the Horizontal/Vertical metadata accuracies and portraying it as a separate dataset or improved dataset, is prohibited.

Further, the reselling of this data is prohibited. Should one make use of this information in any submittal report, or other document, such submittal, report or other document shall bear the stamp of a professional engineer licensed to practice in the State of Nevada, certifying said information is accurate and signifying the assumption of any and all risk and liability with respect to the provision and use of the information.

Furthermore, the recipient agrees that it will make no claim against NDOT and/or its representatives arising from the related use of the information whether sounding in contract, tort or any other legal theory, and expressly waives any and all such claims.

The recipient shall indemnify NDOT and/or its representatives and it shall be liable for all costs and attorney's fees incurred in the defense of and in securing dismissal of such claim whether brought by the undersigned company or any entity to whom the undersigned company sold or otherwise provided this data.

AFFIRMATIVE ACTION

The Nevada Department of Transportation (NDOT) hereby notifies all bidders that it will affirmatively ensure that in any contract entered into pursuant to this advertisement, minority business enterprises will be afforded full opportunity to submit bids in response to this invitation and will not be discriminated against on the basis of race, color, religion, sex, sexual orientation, gender identity or expression, age, disability or national origin in consideration for an award.

NDOT hereby notifies all bidders that it will not discriminate in the award of this contract on the basis of race, color, religion, sex, sexual orientation, gender identity or expression, age, disability or national origin in consideration for an award.

NDOT will on its own initiative, take affirmative action, including the imposition of contract sanctions and the initiation of appropriate legal proceedings under any applicable State or Federal law to achieve equal employment opportunity on all Projects and will actively cooperate with the Federal Highway Administration in all investigations and enforcement actions undertaken by the Federal Highway Administration. In conjunction with the above statement, the Department will not issue plans to an irresponsible bidder. Subsection (B) of Section 112 of Title 23 United States Code has been amended by adding at the end thereof, the following: "Contracts for the construction of each project shall be awarded only on the basis of the lowest responsive bid submitted by a bidder meeting established criteria of responsibility."

NDOT will, in addition to the other Equal Employment Opportunity provisions which are enumerated elsewhere in the Special Provisions, require an affirmative action program from each Contractor who holds an individual contract or subcontract in excess of \$10,000.00. This program, which included certain specific items relative to this project, can be submitted on the Department-furnished form.

The following requirements apply to the person, firm, association or corporation in order for the bid to be considered.

06/15/2022 Contract #3930 Page 4 of 82

NOTICE OF REQUIREMENT FOR AFFIRMATIVE ACTION TO ENSURE EQUAL EMPLOYMENT OPPORTUNITY (EXECUTIVE ORDER 11246)

The Offeror's or Bidder's attention is called to the "Equal Opportunity Clause" and the "Standard Federal Equal Employment Specifications" set forth herein.

FEMALE PARTICIPATION STATEWIDE	
Time Period	Goal
Until further notice	6.9%
MINORITY PARTICIPATION STATEWIDE	
SMSA Counties, NV Clark	13.9%
163 Las Vegas, NV	
4120 Las Vegas, NV	
Non-SMSA Counties, NV Esmeralda, NV Lincoln, NV Nye	12.6%
SMSA Counties, NV Washoe	8.2%
164 Reno, NV	
6720 Reno, NV	
Non-SMSA Counties, NV Churchill, NV Douglas,	9.2%
NV Elko, NV Eureka, NV Humboldt, NV Lander,	
NV Lyon, NV Mineral, NV Pershing, NV Storey,	
NV White Pine, NV Carson City	
·	

These goals are applicable to all the Contractor's construction work (whether or not it is Federal or federally assisted) performed in the covered area. If the contractor performs construction work in a geographical area located outside of the covered area, it shall apply the goals established for such geographical area where the work is actually performed. With regard to this second area, the contractor also is subject to the goals for both its federally involved and non-federally involved construction.

The Contractor's compliance with the Executive Order and the regulations in 41 CFR part 60-4 shall be based on its implementation of the Equal Opportunity Clause, specific affirmative action obligations required by the specifications set forth in 41 CFR 60-4.3(a), and its efforts to meet the goals. The hours of minority and female employment and training must be substantially uniform throughout the length of the contract, and in each trade, and the contractor shall make a good faith effort to employ minorities and women evenly on each of its projects. The transfer of minority or female employees or trainees from Contractor to Contractor or from project to project for the sole purpose of meeting the Contractor's goals shall be a violation of the contract, the Executive Order and the regulations in 41 CFR part 60-4. Compliance with the goals will be measured against the total work hours performed.

The Contractor shall provide written notification to the Director of the Nevada Department of Transportation and the Director of the Office of Federal Contract Compliance Programs within 10 working days of award of any construction subcontract in excess of \$10,000 at any tier for construction work under the contract resulting from this solicitation. The notification shall list the name, address and telephone number of the subcontractor; employer identification number of the subcontractor; estimated dollar amount of the subcontract; estimated starting and completion dates of the subcontract; and the geographical area in which the subcontract is to be performed.

During the performance of this contract, the contractor agrees as follows:

(1) The contractor will not discriminate against any employee or applicant for employment because of race, color, religion, sex, sexual orientation, gender identity or expression, age, disability, or national origin. The contractor will take affirmative action to ensure that applicants are employed, and that employees are treated during employment, without regard to race, color, religion, sex, sexual orientation, gender identity or expression, age, disability or national origin. Such action shall include, but not be limited to the following: employment, upgrading, demotion, or transfer; recruitment or recruitment advertising; layoff or termination; rates of pay or other forms of compensation; and selection for training, including apprenticeship. The contractor agrees to post in conspicuous places, available to employees and applicants for employment, notices to be provided by the contracting officer setting forth the provisions of this nondiscrimination clause.

06/15/2022 Contract #3930 Page 5 of 82

- (2) The contractor will, in all solicitations or advancements for employees placed by or on behalf of the contractor, state that all qualified applicants will receive consideration for employment without regard to race, color, religion, sex, sexual orientation, gender identity or expression, age, disability or national origin.
- (3) The contractor will send to each labor union or representative of workers with which he has a collective bargaining agreement or other contract or understanding, a notice, to be provided by the agency contracting officer, advising the labor union or workers' representative of the contractor's commitments under Section 202 of Executive Order No. 11246 of September 24, 1965, and shall post copies of the notice in conspicuous places available to employees and applicants for employment.
- (4) The contractor will comply with all provisions of Executive Order No. 11246 of Sept. 24, 1965, and of the rules, regulations, and relevant orders of the Secretary of Labor.
- (5) The contractor will furnish all information and reports required by Executive Order No. 11246 of September 24, 1965, and by the rules, regulations, and orders of the Secretary of Labor, or pursuant thereto, and will permit access to his books, records, and accounts by the contracting agency and the Secretary of Labor for purposes of investigation to ascertain compliance with such rules, regulations, and orders.
- (6) In the event of the contractor's noncompliance with the nondiscrimination clauses of this contract or with any of such rules, regulations, or orders, this contract may be cancelled, terminated, or suspended in whole or in part and the contractor may be declared ineligible for further Government contracts in accordance with procedures authorized in Executive Order No. 11246 of Sept. 24, 1965, and such other sanctions may be imposed and remedies invoked as provided in Executive Order No. 11246 of September 24, 1965, or by rule, regulation, or order of the Secretary of Labor, or as otherwise provided by law.
- (7) The contractor will include the provisions of paragraphs (1) through (7) in every subcontract or purchase order unless exempted by rules, regulations, or orders of the Secretary of Labor issued pursuant to Section 204 of Executive Order No. 11246 of September 24, 1965, so that such provisions will be binding upon each subcontractor or vendor. The contractor will take such action with respect to any subcontract or purchase order as may be directed by the Secretary of Labor as a means of enforcing such provisions including sanctions for noncompliance: Provided, however, that in the event the contractor becomes involved in, or is threatened with, litigation with a subcontractor or vendor as a result of such direction, the contractor may request the United States to enter into such litigation to protect the interests of the United States." [Sec. 202 amended by EO 11375 of Oct. 13, 1967, 32 FR 14303, 3 CFR, 1966-1970 Comp., p. 684, EO 12086 of Oct. 5, 1978, 43 FR 46501, 3 CFR, 1978 Comp., p. 230, EO 13672 of July 21, 2014, 79 FR 42971].

The Contractor shall take such action with respect to any subcontract or procurement as NDOT or the FHWA may direct as a means of enforcing such provisions including sanctions for non-compliance: provided, however, that, in the event a Contractor becomes involved in, or is threatened with, litigation with a subcontractor or supplier as a result of such direction, the Contractor may request NDOT to enter into such litigation to protect the interests of NDOT, and, in addition, the Contractor may request the United States to enter into such litigation to protect the interests of the United States.

SMALL BUSINESS ENTERPRISES

This project is subject to NRS 408.32872 to NRS 408.38728. The Contractor agrees to ensure that Small Business Enterprises, as defined in NRS 408.32872 to NRS 408.38728, have an equal opportunity to participate in the performance of the contracts and subcontracts. The requirements for compliance are contained in Subsections 102.03, 102.16, and 103.08 of the Standard Specifications and in the Additional Contract Provisions appended to the Special Provisions.

Bidders are required to submit SBE information via the NDOT Electronic Bidding System (iCX) at the time of bid submittal. Good Faith Effort (GFE) supplemental documentation, if applicable, and SBE confirmation Documentation must be submitted to NDOT no later than 5:00 pm on the next business day following the bid opening.

Note: In addition to Nevada Certified Small Business Enterprises (SBE), All Nevada Certified Disadvantaged Business Enterprises (DBE) are considered an SBE.

06/15/2022 Contract #3930 Page 6 of 82

OSHA/MSDS REQUIREMENTS

In compliance with the multi-employer worksite provisions of the Occupational Safety and Health Administration's (OSHA) Hazard Communication Standard 29 CFR Part 1910.1200 (e) (2) the Contractor is required to provide current Material Safety Data Sheets (MSDS) for all hazardous chemicals [as defined in 29 CFR Part 1910.1200 (c)] to be used by the Contractor in this contract. It will be the Contractor's responsibility to submit a list of all hazardous chemicals to be used on this contract 7 days in advance of the pre-construction conference. MSDS must be submitted prior to the beginning of any phase of work which requires the use of the hazardous chemical. An MSDS shall be submitted prior to use of the hazardous chemical on the contract, for any additional hazardous material not covered by the original list.

CLEAN WATER ACT

The bidder's attention is directed to Sections 401 and 404 of the Clean Water Act (CWA). This contract must be constructed under a United States Army Corps of Engineers nationwide permit obtained by the Department subject to conditions outlined in Subsection 108.04. This contract must be constructed pursuant to the Nevada Division of Environmental Protection's 401 Water Quality Certification obtained by the Department subject to conditions outlined in Section 637. Compliance with all rules, regulations, special stipulations and laws pertaining to the CWA shall be the responsibility of the Contractor and the cost of said compliance shall not be measured or paid for directly, but the cost thereof shall be considered in the contract unit price bid for other items of work.

If, in the duration of this contract, any change to the project is considered, the party proposing the change shall be responsible for (1) insuring that the project continues in compliance with Sections 401 and 404 of the CWA and (2) any resultant delays and/or increased costs.

CLEAN AIR REQUIREMENTS

This project is located in Washoe County, Nevada. The bidder shall contact the Washoe County District Health Department (Air Quality Division) regarding special considerations concerning air quality requirements in the county.

Compliance with all rules, regulations, special stipulations, and laws pertaining to air quality shall be the responsibility of the Contractor and the cost of said compliance will be measured and paid for as specified in Section 637. Contractor penalties associated with non-compliance of these rules, regulations, special stipulations and laws shall not be sufficient cause for increases in costs or time to the contract.

BID PROTESTS

1. Applicability

This section sets forth the exclusive protest remedies available with respect to this Invitation to Bid. These provisions prescribe the exclusive procedures for protests regarding:

- a) a bidder protesting the determination that the apparent-low bid is responsive to the requirements of this Invitation to Bid and related specifications, or as to whether the apparent-low bidder is responsible, as applicable.
- b) if the Department provides notice of its intention to award a bid to the apparent second-low bidder, the determination that the apparent second-low bid is responsive to the requirements of this Invitation to Bid and related specifications, or as to whether the apparent second-low bidder is responsible, as applicable.
- c) a bidder's own bid being deemed non-responsive by the Department

2. Deadlines for Protests

Protests concerning the issues described in subsection 1(a) must be received by the Department as soon as the basis for the protest is known, but no later than 5:00pm seven (7) calendar days after the announcement of the apparent-low bidder is made. Announcement of the apparent-low bidder will be made by either:

- a) the Unofficial Bid Results being made publicly available, or
- b) direct notification to all bidders, or

c) in the case of a change to the apparent-low bidder, the updated/revised Unofficial Bid Results being made publicly available.

Protests concerning the issues described in subsection 1(b) must be received by the Department as soon as the basis for the protest is known, but no later than 5:00pm five (5) calendar days after the publishing of a notice of intent to award to the apparent second-low bidder. Announcement of the Department's intention to award to the apparent second-low bidder will be made by either:

- a) the notice of such intention being made publicly available, or
- b) direct notification to all bidders.

Protests concerning the issues described in subsection 1(c) must be received by the Department as soon as the basis for the protest is known, but no later than 5:00pm five (5) calendar days after bidder's receipt of notice that their bid is non-responsive.

Notices under this section will be deemed to be received by the bidder either:

- a) on the day, they are emailed to the person who submitted the bid; or
- b) two (2) calendar days after they are sent via regular mail to the address on file with the Department; or
- c) on the day, they are made publicly available; whichever is earlier.

3. Content of Protests

Protests filed in accordance with this section must completely and succinctly state the grounds for protest, its legal authority, and its factual basis, and include all factual and legal documentation in sufficient detail to establish the merits of the protest.

All protests must contain the following affirmation:

The undersigned does hereby affirm that the preceding Protest is submitted in accordance with the relevant protest requirements and that foregoing facts cited in this Protest are true and correct to the best of my knowledge.

Date Signed	
Signature	
Printed Name	

4. Filing of Protest

The notice of protest must be clearly marked as a "Notice of Protest" and submitted to:

Notice of Protest
Project/Bid Number____
Nevada Department of Transportation
Attn: Administrative Services Division Chief
1263 S Stewart St. #101
Carson City, NV 89712

A courtesy copy may be sent via email to NDOTContractServices@dot.nv.gov.

5. Burden of Proof

The protestant has the burden of proving their protest by clear and convincing evidence. The Department may, in its sole discretion, discuss the protest with the protestant and other bidders. No hearing will be held on the protest. The protest will be decided on the basis of written submissions.

6. Decision on Protests

The Department Director, or his/her designee, will issue a written decision regarding each protest within thirty (30) calendar days after the receipt of the detailed statement of protest submitted under this section. The decision by the Department Director, or his/her designee, will be final. The written decision of the Department Director, or his/her designee, will be final, binding, and not subject to appeal.

7. Protestant's Payment of Costs

If a protest is denied, the bidder filing the protest may be liable for the Department's costs reasonably incurred to defend against or resolve the protest, including legal and consultant fees and costs and any unavoidable damages sustained by the Department as a consequence of the protest.

At the sole discretion of the Department, a bidder filing a notice of protest may be required to submit to the Department, at the time the notice of protest is filed, evidence of a bond posted with a good and solvent surety authorized to do business in Nevada or submit other security, in a form approved by the Department. If a bond or other security is required, the Department will hold such bond or other security until a determination is made on the protest. A bond posted, or other security submitted with a notice of protest must be in an amount equal to:

- (a) Twenty-five (25) percent of the total value of the bid submitted by the bidder filing the notice of protest; or
- (b) Two hundred fifty thousand dollars (\$250,000); whichever is less.

If the protest is upheld, the bond posted, or other security submitted with the notice of protest will be returned to the person who posted the bond or submitted the security. If the protest is rejected, the Department may make a claim against the bond or other security in an amount equal to the expenses incurred by the Department because of the unsuccessful protest. Any money remaining after the claim has been satisfied will be returned to the person who posted the bond or submitted the security.

8. Rights and Obligations of Bidders

Each bidder, by submitting their bid, expressly recognizes and agrees to the limitation on its rights to protest provided in this section, and expressly waives all other rights and remedies that may be available to the bidder under Federal and State laws. These provisions are included in the Invitation to Bid expressly in consideration for such waiver and agreement by the bidders. If bidder disregards, disputes, or does not follow the exclusive protest remedies provided in this section, it shall indemnify and hold the Department and its officers, employees, agents, and consultants harmless from and against all liabilities, fees, and costs, including legal and consultant fees and costs and damages incurred or suffered as a result of such bidder's actions. Each bidder, by submitting a bid, shall be deemed to have irrevocably and unconditionally agreed to this indemnity obligation.

A notice of protest filed in accordance with the provisions of this section operates as a stay of action in relation to the awarding or execution of any contract until a determination on the protest is made by the Department. A person who makes an unsuccessful bid may not seek any type of judicial intervention until the Department has made a determination on the protest and awarded the contract.

Neither the Department nor any authorized representative of the Department is liable for any costs, expenses, attorney's fees, loss of income or other damages sustained by a person who makes a bid, whether or not the person files a notice of protest.

<u>DEPARTMENT DISCLAIMERS</u>

This Invitation to Bid does not commit the Department to enter into any contract. The Department assumes no obligations, responsibilities, or liabilities, fiscal or otherwise, to reimburse all or part of the costs incurred or alleged to have been incurred by parties considering a response to and/or responding to this Invitation to Bid. All of such costs shall be borne solely by each bidder.

In no event shall the Department be bound by, or liable for, any obligations with respect to the Project until such time (if at all) as the contract, if any, in form and substance satisfactory to the Department, has been authorized and executed by the Department and, then, only to the extent set forth therein. In submitting a bid in response to this Invitation to Bid the bidder is specifically acknowledging these disclaimers.

06/15/2022 Contract #3930 Page 9 of 82

BID CHECKLIST

To submit a bid, the bidder must have access to iCX software on the web. For information on obtaining and using iCX, contact NDOT Contract Services at NDOTContractservices@dot.nv.gov or via phone (775) 888-7070, option 3.

☐ Enter Bid Bond Information:

- a. Enter and validate an electronic bid bond number in Electronic Bidding System (iCX). Must be Surety2000 or SurePath if submitting electronically.
- b. Alternatively, submit a paper proposal guaranty to NDOT Contract Services, 1263 S. Stewart St., Carson City, NV 89712, prior to bid opening time.
 - i. In the Electronic Bidding System (iCX), enter proposal guaranty surety type and then bond or check #, then select "Validate Bond".
 - ii. The status will change to "Validated", HOWEVER, NDOT MUST STILL RECEIVE YOUR PAPER GUARANTY PRIOR TO BID OPENING.

Complete the Suspension and Debarment certification via the NDOT Electronic Bidding System (iCX).
Submit the bid to the secure vault. All subcontractor and supplier information listed, certifications acknowledged, and any additional documentation uploaded before bid submission will automatically be submitted with the bid.
Acknowledge the Uniform Affidavit of Certification for Preference Bidding (Bidder's Preference Affidavit) via the NDOT Electronic Bidding system no later than 2 hours after the bid opening. Bidders must also upload their Certificate of Eligibility via the NDOT Electronic Bidding System (iCX). All Bidder's Preference documentation completed before bid submission will automatically be submitted with the bid.
Submit any updated subcontractor and supplier information that is listed after bid submission. Subcontractors exceeding 1% of the contract (or \$50,000.00, whichever is greater) or subcontractors which will exceed \$250,000.00, must be submitted within 2 hours after bid opening. A list of all subcontractors and suppliers used and not used must be submitted by 5:00 pm the next business day following the bid opening. All subcontractor and supplier information listed before bid submission will automatically be submitted with the bid.
All bidders must upload SBE confirmation letters, via the Electronic Bidding System (iCX) and any Good Faith Effort (GFE) if applicable, by 5:00 pm the next business day following the bid opening. All confirmation letters and GFE uploaded before bid submission will automatically be submitted with the bid.
Project Workforce Information: a. Prior to bid opening, the prime Contractor shall upload a completed Project Workforce Checklist, provided by the Department, into the Department's Electronic Bidding System (iCX), in the Good Faith Effort section, until further notice (form attached)

- Faith Effort section, until further notice (form attached).
- b. By 5:00 pm the next business day following bid-opening, the apparent 3 lowest bidders shall upload a completed Project Workforce Checklist for all named subcontractors into the Department's Electronic Bidding System (iCX), in the Good Faith Effort section, until further notice (form attached).
- c. Within 10 days of bid-opening, the apparent low bidder shall submit a Request for Waiver form, provided by the Department, for the prime Contractor and all named subcontractors. All supporting documentation for waivers, shall be submitted with the Request for Waiver form. The Reguest for Waiver form and supporting documentation shall be sent via email, fax or delivered to the Department's Contract Compliance Office, ContractComplianceProjects@dot.nv.gov. If waivers are not needed, please indicate such on the Request for Waiver form, and submit as directed above (form attached).

06/15/2022 Contract #3930 Page 10 of 82 A request for waiver may be submitted for one of the following:

- i. No Registered Apprentice Programs exist for the craft/type of work required by the project.
- ii. A request of Apprentices was denied, or not acted upon with 5 business days of submission.
- iii. The project required the performance of uniquely complex or hazardous work.

Failure to submit the workforce/apprentice utilization forms and supporting documentation described above, within the required time, may deem the bid non-responsive.

NEVADA DEPARTMENT OF TRANSPORTATION Project Workforce Checklist

For Compliance with the Nevada Apprenticeship Utilization Act, 2019

Contract No.:Contractor/Subcontractor: Craft/Trade	More than 3 Employees	Anticipate Needing
	Anticipated?	Waiver?
Air Balance Technician	Yes 🗌 No 🗌 N/A 🗌	Yes 🗌 No 🗌
Alarm Installer (see also Electrician)	Yes No No N/A	Yes No
Boilermaker	Yes No N/A	Yes No
Bricklayer , can also include tile setter, terrazzo workers and marble masons.	Yes 🗌 No 🗌 N/A 🗍	Yes 🗌 No 🗌
Carpenter , can also include cement masons, floor coverer, millwright and piledriver (non-equipment), plasterers and terrazzo workers.	Yes 🗌 No 🗌 N/A 🗍	Yes No
Electrician includes communication technician, line, neon sign and wireman. Can also include alarm installer.	Yes 🗌 No 🗌 N/A 🗍	Yes 🗌 No 🗌
Elevator Constructor	Yes No No N/A	Yes 🗌 No 🗌
Glazier (see also Painters and Allied Trades)	Yes 🗌 No 🗌 N/A 🗌	Yes 🗌 No 🗌
Hod Carrier (see also Laborers) includes brick-mason tender and plaster tender.	Yes 🗌 No 🗌 N/A 🗍	Yes 🗌 No 🗌
Iron Worker can also include fence erectors (steel/iron)	Yes No No N/A	Yes 🗌 No 🗌
Laborer includes asbestos abatement, fence erector (non-steel/iron), flag person, highway striper and traffic barrier erector. Can also include cement masons, hod carrier brick mason tender and plaster tender	Yes No No N/A	Yes 🗌 No 🗌
Lubrication and Service Engineer	Yes No No N/A	Yes 🗌 No 🗌
Mason , can also include cement mason, plasterer, tile setter, terrazzo workers and marble masons	Yes 🗌 No 🗌 N/A 🗍	Yes 🗌 No 🗌
Mechanical Insulator	Yes 🗌 No 🗌 N/A 🗌	Yes 🗌 No 🗌
Millwright (see also carpenter)	Yes No N/A	Yes No
Operating Engineer , can also include equipment greaser, piledriver, soils and material tester, steel fabricator/erector (with equipment), surveyor (non-licensed) and well driller.	Yes No No N/A	Yes 🗌 No 🗌
Painters and Allied Trades , can also include glaziers, floor coverers, and tapers.	Yes No No N/A	Yes 🗌 No 🗌
Plumber/Pipefitter	Yes No No N/A	Yes No
Refrigeration	Yes No No N/A	Yes No
Roofer (not sheet metal)	Yes No N/A	Yes No
Sheet Metal Worker, can also include air balance technician.	Yes No N/A	Yes No
Sprinkler Fitter	Yes No N/A	Yes No
Truck Driver	Yes No N/A	Yes No
Well Driller (see also Operating Engineer)	Yes No No N/A	Yes No
I affirm I am fully authorized to sign on behalf of the contractor/subcontra is true and correct to the best of my knowledge. Additionally, I acknowledge have an impact on compliance with the Nevada Apprenticesh a revised form within five (5) calendar days of the change.	ctor listed above, and that the wledge any changes to the a	information provided nticipated workforce
Signed:	Date:	
Name and Title:		
Nevada Department of Transportation		Phone: (775) 888-7497

Nevada Department of Transportation Contract Compliance Office 1263 South Stewart Street Carson City, NV 89712

Fax: (775) 888-7235 contractcomplianceprojects@dot.nv.gov

Rev. 02/2020

NEVADA DEPARTMENT OF TRANSPORTATION Request for Waiver

For Compliance with the Nevada Apprenticeship Utilization Act, 2019

Contract No.:	Contractor/Subcontractor:		r:	
Contact:			License Number:	
Phone:	Fax:	e-mail:		
☐ No waivers n	eeded for this cont	ractor/subcontra	ctor in any crafts/trades.	
☐ Waiver ne	eeded for the followir	ng craft(s)/trade(s)		
Apprenticesh		jurisdiction where	prenticeship Program registered by the Nevada State the public work is to be completed. Please describe vided:	
Waiver n	eeded for the following	ng craft(s)/trade(s)		
		en denied or not a	uested Apprentices from a registered Apprenticeship oproved within 5 business days. Please describe vided:	
── Waiver n	eeded for the following	ng craft(s)/trade(s)		
			rm uniquely complex or hazardous tasks on the project, tise of a journeyman:	
I affirm I am ful		n on behalf of th	e needed to support the request for waiver. e contractor/subcontractor listed above, and that the y knowledge.	
Signed:			Date:	
Nevada Department of Contract Compliance O	Transportation		Phone: (775) 888-7497 Fax: (775) 888-7235	

Contract Compliance Office 1263 South Stewart Street Carson City, NV 89712

contractcomplianceprojects@dot.nv.gov

STATE OF NEVADA

STEVE SISOLAK GOVERNOR

TERRY REYNOLDS DIRECTOR

SHANNON M. CHAMBERS LABOR COMMISSIONER



Office of the Labor Commissioner 3300 West Sahara Avenue, Suite 225 Las Vegas, Nevada 89102 Phone: (702) 486-2650 Fax (702) 486-2660

Office of the Labor Commissioner 1818 College Parkway, Suite 102 Carson City, NV 89706 Phone: (775) 684-1890 Fax (775) 687-6409

2022 PREVAILING WAGE RATES WASHOE COUNTY

DATE OF DETERMINATION: October 1, 2021

APPLICABLE FOR PUBLIC WORKS PROJECTS OVER \$100,000 BID/AWARDED OCTOBER 1, 2021 THROUGH SEPTEMBER 30, 2022

Pursuant to Nevada Revised Statutes (NRS) section 338.030(9)(a), "If the contract for a public work: (a) Is to be awarded pursuant to a competitive bidding process, the prevailing wages in effect at the time of the opening of the bids for a contract for a public work must be paid until the completion or termination of the contract or for the 36 months immediately following the date on which the bids were opened, whichever is earlier." For contracts not awarded pursuant to competitive bidding, please see NRS section 338.030(9)(b). However, if a project exceeds 36 months new wage rates may apply pursuant to NRS section 338.030(9)(10). Prevailing Wage Rates may be adjusted based on Collective Bargaining Agreements (CBA's) and adjustments to those agreements. (See NRS 338.030)

PREVAILING WAGE DETERMINATIONS - NRS 338.030 subsection 7, the wages so determined must be:

(a) Issued by the Labor Commissioner on October 1 of the odd-numbered year in which the survey was conducted and, except as otherwise provided in subsection 8, remain effective for 2 years after that date; and (b) Made available by the Labor Commissioner to any public body which awards a contract for any public work.

Senate Bill 243 passed during the 80th Nevada Legislative Session (2019) and set forth in NRS section 338.025, now requires the Labor Commissioner to calculate the Prevailing Wage Rates by region. NRS section 338.025 Prevailing wage regions. For the purpose of determining the prevailing rate of wages pursuant to NRS section 338.030, four prevailing wage regions are hereby established in this State as follows:

- 1. The Washoe Prevailing Wage Region consisting of Washoe County;
- 2. The Northern Rural Prevailing Wage Region consisting of Carson City and the counties of Churchill, Douglas, Elko Eureka, Humboldt, Lander, Lyon, Mineral, Storey, Pershing and White Pine;
- 3. The Clark Prevailing Wage Region consisting of Clark County; and
- 4. The Southern Rural Prevailing Wage Region consisting of the counties of Esmeralda, Lincoln and Nye.

OBJECTIONS TO PREVAILING WAGE DETERMINATIONS – NRS section 338.030 subsection 2. Objections to the Prevailing Wage Determinations must be submitted within 30 days after the Prevailing Wage Determinations are issued.

Pursuant to NRS section 338.030 subsection 8, the Labor Commissioner will review the prevailing wage rates in each even-numbered year to determine if adjustments should be made.

As <u>Amendments/Revisions</u> are made to the wage rates, they will be posted on the website for each respective Region. Please review regularly for any Amendments/Revisions that are posted or contact our offices directly for further assistance.

Air Balance Technician	4
Alarm Installer	<u>5</u>
Boilermaker	6
Bricklayer	7
Carpenter	8
Cement Mason	9
Electrician - Communication Technician	10
Electrician - Lineman	
Electrician – Neon Sign	
Electrician - Wireman	1 <u>5</u>
Elevator Constructor	16
Fence Erector	1 <u>8</u>
Flagperson	1 <u>9</u>
Floorcoverer	20
Glazier	21
Highway Striper	22
Hod Carrier-Brick Mason	
Hod Carrier – Plasterer Tender	24
Ironworker	26
Laborer	29
Lubrication And Service Engineer (Mobile And Grease Rack)	4 <u>6</u>
Mechanical Insulator	31
Millwright	32
Operating Engineer	
Operating Engineer – Steel Fabricator & Erector	34
Operating Engineer – Piledriver	3 <u>5</u>
Painter	
Piledriver (Non-Equipment)	39
Plasterer	
Plumber/Pipefitter	41
Refrigeration	42
Roofer	<u>43</u>
Sheet Metal Worker	
Soils and Material Tester	46
Sprinkler Fitter	46
Surveyor	
Taper	
Tile/Terrazzo Worker/Marble Mason Finisher	49
Tile/Terrazzo Worker/Marble Mason	49
Traffic Barrier Erector	51
Truck Driver	52
Well Driller	54
Group Classifications	
Labor Group Classifications	55
Onerating Engineers	50

NRS section 338.010 subsection (25) "Wages" means:

- a) The basic hourly rate of pay; and
- b) The amount of pension, health and welfare, vacation and holiday pay, the cost of apprenticeship training or other similar programs or other bona fide fringe benefits which are a benefit to the worker.

NRS section 338.035 Bona Fide Fringe Benefits - Discharge of part of obligation of contractor or subcontractor engaged on public work to pay wages by making certain contributions in name of workman. "Bona fide fringe benefit" means a benefit in the form of a contribution that is made not less frequently than monthly to an independent third party pursuant to a fund, plan or program: (a) Which is established for the sole and exclusive benefit of a worker and his or her family and dependents; and (b) For which none of the assets will revert to, or otherwise be credited to, any contributing employer or sponsor of the fund, plan or program. The term includes, without limitation, benefits for a worker that are determined pursuant to a collective bargaining agreement and included in the determination of the prevailing wage by the Labor Commissioner pursuant to NRS section 338.030.

Please see NRS sections 338.010, 338.020, and 338.035 and Nevada Administrative Code (NAC) sections 338.0097 and 338.092 through 338.100 for further details on "Bona fide fringe benefits" and reporting requirements and exceptions.

Job Descriptions for Recognized Classes of Workers

Regarding job descriptions for public works projects, please take notice of the following:

- 1. The job description links have been redacted to include ONLY the scope of work for the craft.
- 2. Pursuant to NAC section 338.0095(1)(a) A worker employed on a public work must be paid the applicable prevailing rate of wage for the type of work that the worker actually performs on the public work and in accordance with the recognized class of the worker.
- 3. The work description for a particular class is not intended to be jurisdictional in scope.
- 4. Any person who believes that a type of work is not classified, or who otherwise needs clarification pertaining to the recognized classes or job descriptions, shall contact the Labor Commissioner in writing for a determination of the applicable classification and pay rate for a particular type of work.
- 5. The job descriptions set forth or referenced herein supersede any, and all descriptions previously agreed upon by the Labor Commissioner in any settlement agreements or stipulations arising out of contested matters.
- 6. The following specific provisions, where applicable, shall prevail over any general provisions of the job descriptions:
 - Amendments to the prevailing wage determinations.
 - Group Classifications and/or descriptions recognized by the Labor Commissioner and included with wage determinations for a particular type of work in a particular county.

Zone Rates

The zone rate has been added to each applicable craft.

Premium Pay Premium pay for hours worked in excess of a shift of 8 hours or 12 hours, or such other time increment set forth in the Collective Bargaining Agreement or on a weekend or holiday.

Craft: AIR BALANCE TECHNICIAN (Union Rate)

Prevailing wage rates include the base rate as well as all applicable fringes

Air Balance Te	echnician Journeyman	68.43
Air Balance Te	echnician-Foreman	72.45
Air Balance Te	echnician-General Foreman	76.47

ADD ZONE RATE

In addition to AIR BALANCE rates add the applicable amounts per hour, calculated based on a road from the courthouse in Reno, Nevada:

Zone 1	0 to 75 miles	\$0.00
Zone 2	75 to 100 miles	\$5.00
Zone 3	Over 100 miles	\$10.00 the employee shall be provided reasonable lodging and meal expenses.

ADD PREMIUM PAY

All hourly rates are subject to Over Time (One and one half 1 ½) of the Regular rate:

- 1. For all hours worked over Eight (8) Hours in one day or shift.
- 2. For the first Eight (8) Hours work on Saturday.

All hourly rates are subject to Double Time of the Regular Rate:

- 1. For all hours worked over Ten (10) Hours in one day or shift.
- 2. For all hours worked over Eight (8) Hours on Saturday.
- 3. For all hours worked on Sunday, New Year's Day, President's Day, Memorial Day, Independence Day, Labor Day, Nevada Day, Thanksgiving Day, Day after Thanksgiving, Day before Christmas, and Christmas Day.

RECOGNIZED HOLIDAYS

New Year's Day, President's Day, Memorial Day, Independence Day, Labor Day, Nevada Day, Thanksgiving Day, Day after Thanksgiving, Day before Christmas, and Christmas Day

JOB DESCRIPTION: Excerpt from Sheet Metal Local 26 Collective Bargaining Agreement

(a) manufacture, fabrication, assembling, handling, erection, installation, dismantling, conditioning, adjustment, alteration, repairing and servicing of all ferrous or nonferrous metal work and all other materials used in lieu thereof and of all HVAC systems, air veyor systems, exhaust systems, and air-handling systems regardless of material used including the setting of all equipment and all reinforcements in connection therewith; (b) all lagging over insulation and all duct lining; (c) testing and balancing of all air-handling equipment and duct work; (d) the preparation of all shop and field sketches whether manually drawn or computer assisted used in fabrication and erection, including those taken from original architectural and engineering drawings or sketches; (e) metal roofing; and (f) all other work included in the jurisdictional claims of International Association of Sheet Metal, Air, Rail and Transportation Workers.

Craft: ALARM INSTALLER (Non-Union Rate)

Prevailing wage rates include the base rate as well as all applicable fringes

Alarm Installer

JOB DESCRIPTION:

Includes but is not limited to:

- 1. Installing or testing electrical protective signaling systems used to provide notification of fire, burglary or other irregularities on the premises of the subscriber of the system;
- 2. Installing of wiring and signaling units;
- 3. Repairing electrical protective signaling systems
- 4. Starting up, programming and documenting systems;

Craft: BOILERMAKER (Union Rate) Prevailing wage rates include the base rate as well as all applicable fringes

Boilermaker	65.94
Boilermaker Foreman	65.94
Boilermaker General	65.94

ADD PREMIUM PAY

Premium pay for hours worked in excess of a shift of 8 hours or 12 hours or such other time increment set forth in the Collective Bargaining Agreement or on a weekend or holiday.

JOB DESCRIPTION:

Includes but is not limited to:

- 1. Constructing, assembling, maintaining and repairing stationary steam boilers and boiler house auxiliaries;
- 2. Aligning structures or plate sections to assemble boiler frame tanks or vats;
- 3. Assisting in the testing of assembled vessels, directing cleaning of boilers and boiler furnaces;
- 4. Inspecting and repairing boiler fittings, including, without limitation, safety valves, regulators, automatic-control mechanisms, water columns and auxiliary machines.

Craft: BRICKLAYER (Union Rate) Prevailing wage rates include the base rate as well as all applicable fringes

Bricklayer Journeyman	46.91
Bricklayer Foreman	48.16

Add Zone pay

Zone	75 miles and Over	\$8.13
------	-------------------	--------

ADD PREMIUM PAY

One and one half $(1 \frac{1}{2})$ the regular straight time hourly rate shall be paid:

- 1. For all hours worked over eight (8) hours in one day or shift.
- 2. For any hours worked on Saturday from midnight to midnight.

Double the regular straight time hourly rate shall be paid for all time:

- 1. For all hours worked over twelve (12) hours in one day or shift.
- 2. For any hours worked on Sunday from midnight to midnight.
- 3. For any hours worked on holidays from midnight to midnight.

RECOGNIZED HOLIDAYS

New Year's Day, Memorial Day, 4th of July, Labor Day, Admission Day, Thanksgiving Day, Day after Thanksgiving Day, Christmas Day.

<u>JOB DESCRIPTION:</u> Excerpt from Agreement between No, NV Masonry Contractors and LIUNA Local 169

This shall apply to and cover the work of Brick/Block Masonry, Stone Masonry, Artificial Masonry Marble Masonry.

Craft: CARPENTER (Union Rate)

Prevailing wage rates include the base rate as well as all applicable fringes

Carpenter Journeyman	53.16
Carpenter Foreman	56.52
Carpenter General Foreman	60.22

ADD ZONE RATE

(Building and Heavy Highway and Dam Construction)

In addition to CARPENTER rates add the applicable amounts per hour, calculated from the Washoe County Courthouse:

Zone 1	0 to 75 miles	\$0.00 (Road miles from the Washoe County Courthouse)
Zone 2	75 to 150 miles	\$4.00
Zone 3	150 to 300 miles	\$5.00
Zone 4	Over 300 miles	\$6.00

ADD PREMIUM PAY

Any work performed over eight (8) hours per day and on Saturdays shall be compensated at time and one-half (1-1/2x) the appropriate hourly rate. All work performed on Sundays, holidays and over twelve (12) hours in one (1) day shall be compensated at two times (2x) the appropriate hourly rate. In the event a day's work is lost because of severe weather conditions or major mechanical breakdown, work may be performed on a voluntary basis on a Saturday at the straight time hourly rate for eight (8) hours provided the straight time hours worked in one (1) week do not exceed forty (40) hours.

RECOGNIZED HOLIDAYS

New Year's Day, Memorial Day, 4th of July, Labor Day, Admission's Day, Thanksgiving Day, the Friday after Thanksgiving, Christmas Day.

<u>JOB DESCRIPTION</u> Excerpt from Southwest Regional Council of Carpenters and Affiliated Local Unions Master Labor Agreement

- (1) All building construction, including but not limited to the construction, erection, alteration, repair, modification, demolition, addition, or improvement in whole or in part of any building structure. All rigging of Carpenters', and Piledrivers' materials.
- (2) All heavy, highway and engineering construction, including but not limited to the construction, improvement, modification and demolition of all or any part of the streets, highways, bridges, viaducts, railroads, tunnels, airports, water supply, irrigation, flood control and draining systems, sewers and sanitation projects, dams, power houses, refineries, aqueducts, canals, river and harbor projects, wharves, docks, breakwaters, jetties, quarrying of breakwaters or rip rap stone or operations incidental to such heavy construction work and whether such work is above or below the water line level.
- (3) The character of such work covered by this Agreement shall include but not be limited to all carpenter, concrete form work, shoring, drywall, metal stud, drywall finishing, plaster, scaffold, modular furniture, trade show work, insulation, acoustical, and lathing work on such construction
- (4) All interior and/or exterior wall finish work, including EIFS and other wet wall finish work.

Craft: CEMENT MASON (Union Rate)

Prevailing wage rates include the base rate as well as all applicable fringes

Cement Mason -	Journeyman	47.12
Cement Mason -	Foreman	50.57

ADD ZONE RATE

In addition to CEMENT MASON rates add the applicable amounts per hour, calculated from the Reno Post Office, 50 So. Virginia St., Reno, Nevada:

Zone 1	0 to 90 miles	\$0.00
Zone 2	over 90 miles	\$6.00

ADD PREMIUM PAY

OVERTIME – Any worked performed over eight (8) hours per day shall be compensated at time and one half the hourly rate. All work performed after twelve (12) consecutive hours shall be paid at double the hourly rate. All worked performed on Saturdays shall be compensated at time and one half the hourly rate. All Sunday and Holiday work shall be paid for at double time.

RECOGNIZED HOLIDAYS

New Year's Day, Memorial Day, Independence Day, Labor Day, Admissions Day, Thanksgiving Day and the following Friday following Thanksgiving Day, and Christmas

JOB DESCRIPTIONS

- 1. All building construction, including but not limited to the construction, erection, alteration, repair, modification, demolition, addition, or improvement in whole or in part of any building structure.
- 2. All heavy, highway and engineering construction, including but not limited to construction, improvement, modification, demolition, of all or any part of streets and highways (including sidewalks, curbs and gutters), bridges, viaducts, rail roads, tunnels, airports, water supply, irrigation, flood control and drainage systems, sewers and sanitation projects, dams, power houses, refineries, aqueducts, canals, river and harbor projects, wharves, docks, breakwaters, jetties, quarrying of breakwater or rip-rap stone, or operation incidental to such heavy construction work.
- 3. The work to be performed by Cement Masons shall include but not be limited to the following, when tools of the Cement Masons trade are used or required:

Setting screeds, screed pins, curb forms and curb and gutter forms, rodding, spreading and tamping concrete, hand application of curing compounds, applying topping (wet or dry) colors or grits; using Darby and push floats, hand troweling or hand floating; marking edging, brooming or brushing, using base cove or step tools; chipping, and stoning, patching or sacking; dry packing; spreading and finishing gypsum, operating mechanical finishers (concrete) such as Clary, Jackson, Bidwell Bridge Deck Paver or similar types; grinding machines; troweling machines, floating machines powered concrete saws; finishing of epoxy and resin materials, bush hammering and exposed finishes for architectural work.

Operation of skill saw, chain saw, Laser Screed, Laser Level, Curb and Slipform machines, Epoxy Type Injection pumps, stamps or other means of texturing, any new devices, which are beneficial to the construction of or with concrete or related products.

Craft: ELECTRICIAN COMMUNICATION TECHNICIAN (Union Rate)

Prevailing wage rates include the base rate as well as all applicable fringes

Communication Installer	41.15
Communication Technician	45.78
Senior Technician	48.87

ADD ZONE RATE

In addition to Electrician Communication Tech rates add the applicable amounts per hour, calculated from the Washoe County Courthouse:

Zone 1	0 to 70 miles	\$0.00
Zone 2	70 to 90 miles	\$8.00
Zone 3	90 miles and over	\$10.00

ADD PREMIUM PAY

One and one half (1 ½) the regular straight time hourly rate shall be paid:

- 1. For all hours worked over eight (8) hours in one day or shift.
- 2. For the first eight (8) hours worked on Saturday

Double the regular straight time hourly rate shall be paid for all time:

- 1. For all hours worked over eight (10) hours in one day or shift.
- 2. For any hours worked on Sunday
- 3. For any hours worked on Holidays

Shift Rates

- 1. Swing shift to be paid at seventeen-point three (17.3) percent the regular straight time rate for hours between 4:30 p.m. and 1:00 a.m.
- 2. Graveyard shift to be paid at thirty-one-point four (33.4) percent the regular straight time rate for hours between 12:30 a.m. and 9:00 a.m.
- 3. Shifts are established for at least five (5) consecutive days or double the regular straight time rate shall be paid.

JOB DESCRIPTION:

The work covered by this Agreement shall include the installation testing, service and maintenance, of the following systems which utilize the transmission and/or transference of voice, sound, vision and digital for commercial, education, security and entertainment purposes for the following: TV monitoring and surveillance, background-foreground music, intercom and telephone interconnect, inventory control systems, microwave transmission, multi-media, multiplex, nurse call system, radio page, school intercom and sound, burglar alarms and low voltage master clock systems.

A. SOUND AND VOICE TRANSMISSION/TRANSFERENCE SYSTEMS 1. Background-foreground music 2. Intercom and telephone interconnect systems 3. Telephone systems 4. Nurse call systems 5. Radio page systems 6. School intercom and sound systems 7. Burglar alarm systems 8. Low-voltage

^{**}Note – Double the straight time rate is the max rate paid. (No pyramiding of overtime rates)

master clock systems 9. Multi-media/multiplex systems 10. Sound and musical entertainment systems 11. RF Systems 12. Antennas and Wave Guide

- B. FIRE ALARM SYSTEMS * 1. Installation, wire pulling and testing
- C. Television and Video Systems 1. Television monitoring and surveillance systems 2. Video security systems 3. Video entertainment systems 4. Video educational systems 5. Microwave transmission systems 6. CATV and CCTV
- D. Security Systems 1. Perimeter security systems 2. Vibration sensor systems 3. Card access systems 4. Access control systems 5. Sonar/Infrared monitoring equipment
- E. COMMUNICATION SYSTEMS THAT TRANSMIT OR RECEIVE INFORMATION AND/OR CONTROL SYSTEMS THAT ARE INTRINSIC TO THE ABOVE LISTED SYSTEMS (IN THE SCOPE) 1. SCADA (Supervisory Control and Data Acquisition) 2. PCM (Pulse Code Modulation) 3. Inventory Control Systems 4. Digital Data Systems 5. Broadband and Baseband and Carriers 6. Point of Sale Systems 4.7. VSAT Data Systems 8. Data Communication Systems 9. RF and Remote-Control Systems 10. Fiber Optic Data Systems

Craft: ELECTRICIAN LINEMAN/GROUNDMAN/HEAVY EQUIPMENT OPERATOR (Union Rate)

Prevailing wage rates include the base rate as well as all applicable fringes

Electrician-Groundman	56.09
Lineman-Journeyman	81.13
Lineman-Foreman	87.80
Lineman-General Foreman	94.54
Lineman-Equipment Man	67.81

ADD ZONE RATE

Electrician Lineman/Groundman/Heavy Equipment Operator, rates, add the applicable amounts per Day, Road Miles from the Employee's Residence to the Reporting Location:

ADD PREMIUM PAY

Premium pay for hours worked in excess of a shift of 8 hours or 12 hours or such other time increment set forth in the Collective Bargaining Agreement or on a weekend or holiday.

RECOGNIZED HOLIDAYS

New Year's Day, Martin Luther King Holiday, President's Day, Memorial Day, Independence Day, Labor Day, Nevada Day, Veteran's Day, Thanksgiving Day, Day after Thanksgiving Day, Christmas Day.

JOB DESCRIPTION:

Outside, overhead and underground construction and maintenance work on electrical transmission lines, switch yards, substations and distribution systems which shall include:

- 1. Pole line work (whether built of wood, metal or other material): the digging and back-filling of holes for poles or anchors (by hand or mechanical equipment): the loading or unloading, handling, sorting and moving of materials; the assembly or erection of all materials including the guying, stringing of conductors and fiber optics or other work necessary on through to the ultimate completion of such pole work.
- 2. Steel or metal structures used for the purpose of carrying electrical wire, conductors, or equipment (this includes transmission towers, outdoor substations, switch racks, or similar electrical structures); the moving of men, tools or equipment; the loading or unloading, handling, sorting and moving of materials; the assembly and erection of all materials used on the job site, including the assembly of the grillage and foundations, on through to the ultimate completion of such structures. Work covered shall include the grounding of all such structures except the bonding of stub-angle to rebar cage; the stringing and installation of wires, cables and insulators or other electrical equipment suspended from structure; also the handling and placing of transformers or O.C.B.'s and other related electrical equipment.

The moving of men, tools or equipment; the loading or unloading, handling, sorting and moving of materials; the assembly of all electrical materials on race-ways such as ducts, shall be performed by workmen under the Agreement. This shall also include CIC (cable in conduit), CC (coiliable conduit), the placing of fish wire, the pulling of cables or wires through such race-ways, installing and making up of termination and the splicing of such conductors.

Street lighting systems where such work properly comes under the outside jurisdiction shall be handled in the same manner as pole line construction.

06/15/2022 Contract #3930 Page 25 of 82

Installing and maintaining the catenary and trolley work and bonding of rails shall be handled in the same manner as pole line, and steel construction.

In connection with all of the above items, it is understood the scope of this Agreement shall include not only new installation work but shall also govern the repair, maintenance or dismantling of such structures, lines or equipment; the handling and operating of all equipment used to transport men, tools and/or materials on the job site as well as the equipment used to move, raise or place materials used in the Outside Branch of the Electrical Industry shall be performed by workmen under this Agreement unless otherwise excluded herein.

Craft: ELECTRICIAN – NEON SIGN (Non-Union Rate)

Prevailing wage rates include the base rate as well as all applicable fringes

Licotriolari (1001) Olgir Godino yinari	trician Neon Sign Journeyman	35.9	92
---	------------------------------	------	----

ELECTRICIAN-NEON SIGN, includes but is not limited to:

- 1. Installing, servicing and repairing plastic, neon and illuminated signs;
- 2. Ascending ladders or operating hydraulic or electric hoist to install, service, or examine sign to determine cause of malfunction;
- 3. Wiring, rewiring or removing defective parts and installing new parts using electrician's tools;
- 4. Removing sign or part of sign for repairs, such as structural fabrication, scroll repair, or transformer repair;

06/15/2022 Contract #3930 Page 27 of 82

Craft: ELECTRICIAN WIREMAN (Union Rate)

Prevailing wage rates include the base rate as well as all applicable fringes

Wireman	63.45
Wireman-Cable Splicer	
Wireman Forman	
Wireman General Foreman	72.20

ADD ZONE RATE

In addition to ELECTRICIAN-Wireman, rates, add the applicable amounts per hour, calculated from Washoe County Courthouse, Reno Nevada:

Zone 1	0 to 70 miles	\$0.00
Zone 2	70 to 90 miles	\$8.00
Zone 3	90 miles and over	\$10.00

ADD PREMIUM PAY

Premium pay for hours worked in excess of a shift of 8 hours or 12 hours or such other time increment One and one half (1 ½) the regular straight time hourly rate shall be paid:

- 1. For all hours worked over eight (8) hours in one day or shift.
- 2. For the first eight (8) hours worked on Saturday

Double the regular straight time hourly rate shall be paid for all time:

- 3. For all hours worked over ten (10) hours in one day or shift.
- 4. For any hours worked on Sunday
- 5. For any hours worked on Holidays

Shift Rates

- 1. Swing shift to be paid at seventeen-point three (17.3) percent the regular straight time rate for hours between 4:30 p.m. and 1:00 a.m.
- 2. Graveyard shift to be paid at thirty-one-point four (33.4) percent the regular straight time rate for hours between 12:30 a.m. and 9:00 a.m.
- 3. Shifts are established for at least five (5) consecutive days or double the regular straight time rate shall be paid.

RECOGNIZED HOLIDAYS

New Year's Day, Memorial Day, Independence Day, Labor Day, Admission Day, Veteran's Day, Thanksgiving Day, Friday following Thanksgiving Day, Christmas Day.

JOB DESCRIPTION: Excerpt from Agreement between NECA and Local Union 401, IBEW

All electrical construction, installation, or erection work including fabrication or prefabrication of boxes, brackets, bends and nipples and all electrical maintenance thereon including the final running tests. This shall include the installation and maintenance of temporary wiring and the installation of all electrical lighting, heat and power equipment, installation of all raceway systems, including underground conduits and all supports, underground utility conduits, photovoltaic power generation systems, wind power generation systems and geothermal power generating systems. Further all salvage of electrical work shall be included.

^{**}Note – Double the straight time rate is the max rate paid. (No pyramiding of overtime rates)

Craft: ELEVATOR CONSTRUCTOR (Union Rate)

Prevailing wage rates include the base rate as well as all applicable fringes

Elevator	Constructor-Journeym	nan Mechanic		 113.70
Elevator	Constructor-Journeym	nan Mechanic In	Charge	 123.43

ADD PREMIUM PAY

Work performed on Construction Work on Saturdays, Sundays and before and after 30 the regular working day on Monday to Friday, inclusive, shall be classed as overtime, and paid for at double the rate of single time.

RECOGNIZED HOLIDAYS

New Year's Day, Memorial Day, Independence Day, Labor Day, Nevada Day, Veteran's Day, Thanksgiving Day, Day after Thanksgiving Day, Christmas Day.

JOB DESCRIPTION: Excerpt from Agreement of International Union of Elevator Constructors

The handling and unloading of all equipment coming under the jurisdiction of the Elevator Constructor, from the time such equipment arrives at or near the building site, shall be handled and unloaded by the Elevator Constructors. Mechanical equipment such as a forklift or truck mounted swing boom may be used by the Elevator Constructors. A derrick, crane or material hoist can be used under the supervision of Elevator Constructors to handle and unload the heavy material described in Par. 5(a). Where unusual conditions are expected to exist prior to delivery of equipment at or near the building site in regard to handling and unloading of equipment in the primary or secondary jurisdiction of the local union, the Company shall contact the Local's Business Representative to make appropriate arrangements for the handling and unloading of such equipment. In areas outside the jurisdiction of the local union, the Company shall contact the Regional Director.

- (b) The erecting and assembling of all elevator equipment to wit: electric, hydraulic, steam, belt, dumbwaiters, residence elevators, parking garage elevators (such as Bowser, Pigeon Hole, or similar types of elevators), shuttles, compressed air and handpower, automatic people movers, monorails, airport shuttles and like-named devices used in the transportation of people for short distances of travel (less than 5 miles), as well as vertical reciprocating conveyor systems.
- (c) It is understood and agreed that the preassembly of all escalators, moving stairways and link belt carriers that may be done in the factory shall include the following:
- 1. Truss or truss sections with tracks, drive units, machines, handrail drive sheaves, drive chains, skirts on the incline sections but not curved sections, step chains and steps installed and permanently aligned.
- 2. Balustrade brackets may be shipped attached but not aligned.
- 3. Setting of all controllers and all wiring and conduit from the controller.

All other work on escalators, moving stairways and link belt carriers shall be performed in the field before or after the truss or truss sections are joined and/or hoisted and placed in permanent position. This includes any and all work not done in the factory. The erecting and assembly of all theater stage and curtain elevator equipment and guides and rigging thereto, organ consoles and orchestra elevators

- (d) All wiring, conduit, and raceways from main line feeder terminals on the controller to other elevator apparatus and operating circuits. Controllers are not to be shipped from the factory with extended wiring attached thereto.
- (e) The erecting of all guide rails.
- (f) The installation of all grating under the control of the Company. The installation of all counterweight screens, overhead work, either wood or iron, and all material used for mounting of elevator apparatus in machine room, overhead or below.
- (g) The drilling of overhead beams for attaching machines, sheaves, kick angles, and all other elevator equipment.
- (h) The setting of all templates.
- (i) All foundations, either of wood or metal, that should take the place of masonry.
- (j) The assembly of all cabs complete.
- (k) The installation of all indicators.
- (1) The erecting of all electrical or mechanical automatic or semi-automatic gates complete.
- (m) The hanging of all automatic or semi-automatic elevator hoistway doors, together with the installation of hangers and tracks.
- (n) The installation of all devices for opening and closing and locking of elevator car and hoistway doors and gates.
- (o) The drilling of doors for mounting of closing devices.
- (p) The drilling of angle supports for mounting of closing devices except one template hole.
- (q) The drilling of sills for sill trips.
- (r) The operating of temporary cars.
- (s) The setting of all elevator pressure open or pit tanks.
- (t) The setting of hydraulic power units (power units include: motor, pump, drive valve system, internal piping, muffler, internal wiring, controller and tank). Where power units arrive in parts, they shall be assembled at the job site. The wiring and piping to and between multiple hydraulic power units shall be performed at the job site.
- (u) All air cushions with the exception of those built of brick or those put together with hot rivets.
- (v) Landing door entrances.

Craft: FENCE ERECTOR (Union Rate)

Prevailing wage rates include the base rate as well as all applicable fringes

Fence Erector4	3.	.9	36
----------------	----	----	----

ADD ZONE RATE

In addition to FENCE ERECTOR rates add the applicable amounts per hour, calculated based on a <u>road</u> miles from either the Carson City Courthouse or the Washoe County Courthouse:

Zone 1	0 to 75 miles	\$0.00
Zone 2	75 to 150 miles	\$4.00
Zone 3	150 to 300 miles	\$5.00
Zone 4	300 miles or over	\$6.00

ADD PREMIUM PAY

One and one half $(1 \frac{1}{2})$ the regular straight time hourly rate shall be paid:

- 1. For all hours worked over eight (8) hours in one day or shift.
- 2. For any hours worked on Saturday from midnight to midnight.

Double the regular straight time hourly rate shall be paid for all time:

- 1. For all hours worked over twelve (12) hours in one day or shift.
- 2. For any hours worked on Sunday from midnight to midnight.
- 3. For any hours worked on holidays from midnight to midnight.

RECOGNIZED HOLIDAYS

If any of these holidays fall on Sunday, the Monday following shall be considered a Holiday. New Year's Day, President's Day, Memorial Day, Independence Day, Labor Day, Veteran's Day, Thanksgiving Day, Day after Thanksgiving Day, Christmas Day.

JOB DESCRIPTION:

Includes but is not limited to:

- 1. Erecting or repairing chain link, wooden, tortoise, wire/wire mesh, or temporary fencing;
- 2. Mixing and pouring concrete around bases of posts and tamping soil into post hole to embed post;
- 3. Digging post holes with a spade, post hole digger or power-driven auger;
- 4. Aligning posts through the use of lines or by sighting;
- 5. Verifying vertical alignment of posts with a plumb bob or spirit level;

Craft: FLAG PERSON (Union Rate)

Prevailing wage rates include the base rate as well as all applicable fringes

Flag	Person	40	8.0
riag	Person	40	,

ADD ZONE RATE

In addition to FLAG PERSON add the applicable amounts per hour, calculated based on a road miles from either the Carson City Courthouse or the Washoe County Courthouse:

Zone 1	0 to 75 miles	\$0.00
Zone 2	75 to 150 miles	\$4.00
Zone 3	150 to 300 miles	\$5.00
Zone 4	300 miles or over	\$6.00

ADD PREMIUM PAY

One and one half (1 ½) the regular straight time hourly rate shall be paid:

- 1. For all hours worked over eight (8) hours in one day or shift.
- 2. For any hours worked on Saturday from midnight to midnight.

Double the regular straight time hourly rate shall be paid for all time:

- 1. For all hours worked over twelve (12) hours in one day or shift.
- 2. For any hours worked on Sunday from midnight to midnight.
- 3. For any hours worked on holidays from midnight to midnight.

RECOGNIZED HOLIDAYS

If any of these holidays fall on Sunday, the Monday following shall be considered a Holiday. New Year's Day, Memorial Day, 4th of July, Labor Day, Admission Day, Thanksgiving Day, Day after Thanksgiving Day, Christmas Day

JOB DESCRIPTION

FLAG PERSON, includes but is not limited to:

- 1. Directing movement of vehicular traffic through construction projects;
- 2. Distributing traffic control signs and markers along site in designated pattern;
- 3. Informing drivers of detour routes through construction sites;

Craft: FLOOR COVERER (Union Rate)

Prevailing wage rates include the base rate as well as all applicable fringes

Floor Coverer	Journeyman	.49.	19
Floor Coverer	Foreman	.51.	46

ADD PREMIUM PAY

Shift work

1. \$2.00 per hour will be added to the taxable net wage to shift schedule of hours worked between 6:00 p.m. and 6:00 a.m.

One and one half $(1 \frac{1}{2})$ time -shall be calculated using one (1) hour of the taxable net wage and one half (1/2) the base wage, to be paid for all time:

- 1. For all hours worked over ten (10) hours in one day or shift.
- 2. For any hours worked on Saturday from midnight to midnight

Double time -shall be calculated using one (1) hour of the taxable net wage and one (1) of the base wage, to be paid for all time:

- 1. For any hours worked on Sunday from midnight to midnight
- 2. For any hours worked on holidays from midnight to midnight

RECOGNIZED HOLIDAYS

New Year's Day, Memorial Day, Independence Day, Labor Day, Admissions Day, Thanksgiving Day, Day after Thanksgiving Day, Christmas Day.

<u>JOB DESCRIPTION:</u> Excerpt from Agreement between Painters and Allied Trades DC 16 and Independent Flooring Contractors of No Nevada

Measuring, cutting, fabricating, fitting, installing to be cemented, tacked or otherwise applied to its base wherever it may be, all materials whether used either as a decorative covering or as an acoustical appliance such as carpets of all types and designs, wall carpets, sheet rubber, sheet vinyl, cork carpet, rubber tile, asphalt tile, tile, cork tile, linoleum tile, mastic in sheets or the tile from vinyl tile, interlocking tile, laminate flooring, engineered wood, hardwood, composition in sheet or tile form and all derivatives of above; the fittings of all devices for the attachment of the above materials and the fitting of all decorative or protective trim to and adjoining the above materials which shall include the drilling and plugging of holes and attaching of strips, slats, nosing, etc. on any base where the above materials are to be installed, or applied, such as drilling, plugging, slating, and slating for installing or fastening of carpet, the installing of all nosing, cap strips, corner beads and edging of any material and the preparatory work of the craft for all of the aforesaid. Also, the cleaning of rugs, carpets, and drapery hanging, make-up and the installation of drapes, the spraying and/or rolling of adhesives as required for double stick installation and carpet tiles.

Craft: GLAZIER (Non-Union Rate)

Prevailing wage rates include the base rate as well as all applicable fringes

Glazier Journe	eyman	24.4
Ciazici Journ	Cyman	

JOB DESCRIPTION:

Includes but is not limited to:

- 1. Installing, setting, cutting, preparing, or removal of glass, or materials used in lieu thereof, including, without limitation, in windows, doorways, showers, bathtubs, skylights and display cases;
- 2. Installing glass on surfaces, including, without limitation, fronts of buildings, interior walls and ceilings;
- 3. Installing pre-assembled framework for windows and doors designed to be fitted with glass panels, including stained glass windows by using hand tools;
- 4. Loading and arranging of glass on trucks at the site of the public work;

Craft: Highway Striper (Union Rate)

Prevailing wage rates include the base rate as well as all applicable fringes

Highway	Striper4	1 6.48
Highway	Striper Foreman	1 6.98

ADD ZONE RATE

In addition to HIGHWAY STRIPER rates add the applicable amounts per hour, calculated based on a road miles from either the Carson City Courthouse or the Washoe County Courthouse:

Zone 1	0 to 75 miles	\$0.00
Zone 2	75 to 150 miles	\$4.00
Zone 3	150 to 300 miles	\$5.00
Zone 4	300 miles or over	\$6.00

ADD PREMIUM PAY

One and one half $(1 \frac{1}{2})$ the regular straight time hourly rate shall be paid:

- 1. For all hours worked over eight (8) hours in one day or shift.
- 2. For any hours worked on Saturday from midnight to midnight.

Double the regular straight time hourly rate shall be paid for all time:

- 1. For all hours worked over twelve (12) hours in one day or shift.
- 2. For any hours worked on Sunday from midnight to midnight.
- 3. For any hours worked on holidays from midnight to midnight.

RECOGNIZED HOLIDAYS

If any of these holidays fall on Sunday, the Monday following shall be considered a Holiday. New Year's Day, Memorial Day, 4th of July, Labor Day, Admission Day, Thanksgiving Day, Day after Thanksgiving Day, Christmas Day.

JOB DESCRIPTION:

Includes but is not limited to:

- 1. Painting highways, streets and parking surfaces by using manually propelled or mechanically propelled machines, brushes, rollers or spray guns;
- 2. Installing any device or application of any material used in lieu of paint for traffic direction, including, without limitation, buttons, tapes, plastics, rumble bars and other similar materials;

Craft: Hod Carrier-Brick Mason Tender (Union Rate)

Prevailing wage rates include the base rate as well as all applicable fringes

Brick Mason Journeyman	44.23
Brick Mason Foreman	44.63

ADD ZONE RATE

In addition to Hod Carrier Brick Mason Tender rates add the applicable amounts per hour, calculated based on road miles from the Washoe County Courthouse:

Zone 75 miles and Over \$8.13	Zone	75 miles and Over	\$8.13
-------------------------------	------	-------------------	--------

ADD PREMIUM PAY

One and one half $(1 \frac{1}{2})$ the regular straight time hourly rate shall be paid:

- 1. For all hours worked over eight (8) hours in one day or shift.
- 2. For any hours worked on Saturday from midnight to midnight.

Double the regular straight time hourly rate shall be paid for all time:

- 1. For all hours worked over twelve (12) hours in one day or shift.
- 2. For any hours worked on Sunday from midnight to midnight.
- 3. For any hours worked on holidays from midnight to midnight.

RECOGNIZED HOLIDAYS

If any of these holidays fall on Sunday, the Monday following shall be considered a Holiday. New Year's Day, Memorial Day, 4th of July, Labor Day, Admission Day, Thanksgiving Day, Day after Thanksgiving Day, Christmas Day.

JOB DESCRIPTION: Excerpt from Agreement between No, NV Masonry Contractors and LIUNA Local 169

Conveying of all materials used by the Brick and Stone Masons from the first point of delivery to the Mechanic whether done manually or by a piece of machinery or equipment devised to replace the wheelbarrow or buggy, including but not limited to the forklift. The handling of Bricks, Blocks, mortar, or any other material to serve the bricklayer in any capacity building and dismantling scaffolds of any kind or type used by Bricklayers for masonry work including but not limited to tower scaffolds, access scaffolds, or other specialty scaffolds, mixing and tempering mortar by hand and/or machine, mixing grout and cleaning up after the bricklayer, the repairing and maintenance of all equipment, either on the job or in the yard.

Craft: Hod Carrier-Plasterer Tender (Union Rate)

Prevailing wage rates include the base rate as well as all applicable fringes

Plasterer Tender-Journeyman	44.57
Plasterer Tender- Gun Tender	45.57
Plasterer Tender-Foreman	45.93

ADD ZONE RATE

In addition to: HOD CARRIER-PLASTERER TENDER rates add the applicable amounts per hour, calculated based on road miles from So. Virginia St., Reno, Nevada:

Zone 1	0 to 70 miles	\$0.00
Zone 2	70 miles and Over	\$8.00

ADD PREMIUM PAY

One and one half (1 ½) the regular straight time hourly rate shall be paid:

- 1. For all hours worked over eight (8) hours in one day or shift.
- 2. For any hours worked on Saturday from midnight to midnight.

Double the regular straight time hourly rate shall be paid for all time:

- 1. For all hours worked over twelve (12) hours in one day or shift.
- 2. For any hours worked on Sunday from midnight to midnight.
- 3. For any hours worked on holidays from midnight to midnight.

RECOGNIZED HOLIDAYS

If any of these holidays fall on Sunday, the Monday following shall be considered a Holiday. New Year's Day, Memorial Day, Fourth of July, Labor Day, Veteran's Day, Thanksgiving Day, Day after Thanksgiving Day, Christmas Day.

<u>JOB DESCRIPTION:</u> Excerpt from Agreement between Plasterers Contractors and LIUNA Local Union 169

Any Employee within the scope of this division tending or serving any other worker performing plasterers work, any plasterer, plasterers, or apprentices in any capacity performing plasterers work including but not limited to, handling and conveying of all materials after delivery used by plasters, including but not limited to, inside finish coat, outside finish coat, brown coat, scratch coat, sprayed or trawled on fireproofing, EIFS systems, and other materials or systems for the same or similar purpose whether done manually or by a piece of machinery or equipment devised to replace the wheelbarrow or buggy, including but not limited to the forklift, tusky hoist, and rigging and signaling for cranes to the point or points of application or installation, making mixing and preparing after delivery all materials used by plasters, whether by hand or machine including but not limited to mixers, pumps for plaster or fire proofing, plaster, finish coats, fireproofing, including Monocoat, Cafco or other materials for the same or similar use, moving any rolling scaffolding, building and handling all necessary trestle, scaffolding and planking of scaffolding for plasterers and lathers, building mortar boxes, mortar boards and stands, and the repairing and maintenance of all equipment either on the job or in the yard, the spreading of all temporary protective drop cloths, building paper or plastic covers and taping of same (in a composite crew with the plasterers when necessary), the cleaning of all floors, and debris, behind the plasterers or any other worker performing plasterers work in connection with the work performed all work necessary for cold weather protection and cure including but not limited to handling installing or tending to blankets, visqueen, and space heaters, and running putty.

Tending to plasterers or any other worker performing plasterers work on EFIS system work shall include all work after the wallboard is installed including but not limited to any preparatory sealing or leveling, placing foam, mesh, and plaster including any rough, finish, and color coats.

For sprayed on fire proofing work only, including Monocoat, Cafco or other materials for the same or similar use an Employer signatory to this Agreement and the Local 169, Laborers Master Agreement may employ Laborers at the Group 1 wage rate to perform overspray protection, the spreading of all temporary protective drop cloths, building paper or plastic covers and taping of same, the cleaning of all floors, and debris, cold weather protection and cure including but not limited to handling installing or tending to blankets, visqueen, and space heaters and moving rolling scaffolding.

Craft: Ironworker (Union Rate)

Prevailing wage rates include the base rate as well as all applicable fringes

Ironworker-Journeyman	76.90
Ironworker - Foreman	80.57
Ironworker -General Foreman	85.93

ADD ZONE RATE

SEE AMENDMENT 1

In addition to Iron Worker rates add the applicable amounts per day, calculated based on a road mile from the Reno City Hall.

Zone 1	60 to 75 miles	\$25.00
Zone 2	75 to 100 miles	\$50.00
Zone 3	100 miles and over	\$60.00

ADD PREMIUM PAY

One and one half (1X) the regular straight time hourly rate shall be paid:

- 1. For the first two (2) hours worked in excess of eight (8) on a regular workday Monday-Friday
- 2. For the first eight (8) hours on Saturday

Double the regular straight time hourly rate shall be paid for all time:

- 1. For all hours worked over ten (10) hours in one day or shift.
- 2. For any hours worked on Sunday.
- 3. For all hours worked over eight (8) on Saturday
- 4. For all hours worked on Holidays

Shift Pay

- 1. 2nd shift add 6% of hourly wage
- 2. 3rd shift add 13% of hourly wage
- 3. Dedicated shift add 6% of hourly wage

RECOGNIZED HOLIDAYS

New Year's Day, President's Day, Memorial Day, Independence Day, Labor Day, Thanksgiving Day, Day after Thanksgiving Day, Christmas Day.

JOB CLASSIFICATION: Excerpt from Agreement between NV AGC and DC of Ironworkers

All work in connection with field fabrication and/or erection or deconstruction of structural, ornamental and reinforcing steel, including but not limited to the fabrication, rigging and signaling, erection and construction of all iron and steel, ornamental lead, bronze, brass, copper and aluminum, plastics and all other substitute materials, including, but not limited to, composites, carbon fiber and fiberglass, all barrier railings, handrail, aluminum, steel, glass and plastic, reinforced concrete structures or parts thereof; bridges, viaducts, inclines, dams, docks, dredges, vessels, locks, gates, guides, aqueducts, reservoirs, spillways, flumes, caissons, cofferdams, subways, tunnels, cableways, tramways, monorails, blast furnaces, stoves, kilns, coolers, crushers, agitators, pulverizers, mixers, concentrators, ovens, cupolas, roof decking such as but not limited to "Cofar", "Trusdeck", Mahon "M"; smoke conveyors, penstocks, flag poles, drums, shafting, shoring, fur and storage rooms, fans and hot rooms, stacks, bunkers, conveyors, dumpers, elevators, vats, tanks, enamel tanks, enamel vats, towers, pans, hoppers, plates, anchors, caps, corbels, lintels, Howe and combination trusses, grillage and foundation work, grating, bucks, partitions, hanging ceilings, hangers, clips, brackets, flooring, floor construction and domes, rolling shutters, curtains, frames; aluminum, rolling fire, won and iron doors, including supports; cast tiling, air ducts, duct and trench frames and plates; wire work, railings, wire cable

including pipe, guards, fencing, grill work, sidewalk and vault lights, skylights, roofs, canopies, light steel framing, marquees, awnings, the erection and installation of playground equipment to include bolting, fastening, welding of swings, slides, jungle gyms, footings and other related equipment elevator and dumb waiter enclosures, elevator cars, tracks, fascias, aprons, operating devices, steel and aluminum sash, hardware and screens, frames, fronts, lockers, racks, book stacks, tables, shelving, metal furniture, seats, chutes, escalators, stairways including pre-engineered stairs, ventilators, boxes, fire escapes, signs, jail and cell work, safes, vaults, vault doors, safe deposit boxes, corrugated sheets when attached to steel frames, including insulation; frames in support of boilers; materials altered in field such as framing, cutting, bending, drilling, burning and welding including by acetylene gas and electric machines; metal forms and false work pertaining to concrete construction; seismic isolation systems and dampening systems including base isolators, sectional water tube and tubular boilers and stokers; traveling sheaves, vertical hydraulic elevators, bulkheads, skip hoists, making and installation of articles made of wire and fibrous rope, rigging in connection with pumps, compressors, forced and induced draft fans, air meters, Bailey meters, agitators, oxygen converters, cindering machines, pelletizing machines, reactor vessels, reactor spheres, completed tanks and assembled sections of completed tanks, scroll cases, refineries, hydroelectric power houses and steam plants, cogeneration plants, vessels and government departments; false work, travelers, scaffolding, pile drivers, sheet piling, derricks and powered derrick swinger including the erection, installation, handling and operating. Cranes erection, installation, handling and operating of same on all forms and types of construction work. The operation of Valla and Spider type battery and/or propane powered portable floor cranes having no operator seat utilized to install ironworker scope of work and the same on all forms and types of construction work. Crane work at the ports, including hammer-head cranes, container cranes and rubber tire cranes. Offloading, relocations, and commissioning of all burning and removal of sea bracing track layout; erection of apex boom extensions, back reach extensions, and rail replacement. Includes all welding, containment and structural modifications of the aforementioned items; railroad bridge work including maintenance thereof; moving, hoisting and lowering of machinery, modules, skid modules and placing of same on foundation, including bridges, cranes, intermittent use forklifts, derricks, buildings, piers and vessels; loading, unloading, necessary maintenance, erection, installation, removal, wrecking and dismantling of all of the above and all reinforcing work and submarine diving in connection with or about same; erection of steel towers, chutes and spouts for concrete where attached to towers and handling and fastening of cables and guys for same; unloading, racking, sorting, cutting, bending, hoisting, placing and tying including the use of any and all mechanical tying devices, burning and welding including stud welding of all iron, steel and metal in reinforced concrete construction including mesh for floor arches and the making of hoops and stirrups, metal forms and metal supports thereof; jacking of slip forms, installation of all wire, cable, parabolic cans, steel and all other materials, including, but not limited to, composites, carbon fiber and fiberglass, used for the purposes of prestressing including grouting of ducts, post stressing concrete girders, beams, columns, etc.; loading, unloading, hoisting, handling, signaling, placing and erection of all prestressed, post stressed, precast materials, G.F.R.C., Dryvit System, including the securing by bolting and/or welding and the installation of steeltex and wire mesh of any type when used for reinforced concrete construction; erection of all curtain wall; glass handrail; stay in place deck; automated and/or mechanical parking structures; offloading, staging, hoisting and setting of modular structures and micro-units; curtain wall systems and associated Window wall and entrances, panels, insulated and non-insulated, factory and field assembled, porcelain enameled panels, ceramic, laminated spandrelite, louvers and sunscreens; application of thiokol, neoprene and other sealants used to seal materials installed by Iron Workers; installation and handling of phenolic panels, including but not limited to, Trespa products and all similarly related materials and/or systems; installation of metal window stools and sills; installation of aluminum, bronze and steel thresholds; erection and dismantling of all types of cranes and changing of booms; erection of rock, sand and gravel plants, dismantling and loading out conveyors, aggregate plants, batch plants, ableways, refrigeration plants, etc.; erection and dismantling of Monigan walking dragline, launchhammer bucket wheel excavator and other trenching equipment; signaling on highlines, whirley cranes and derricks, buck hoists, man hoists, fork lifts, material towers and scanning antennae;

metal and steel supports of all types; fabrication, assembling and erection of offshore drilling platforms or similar installations; dust collectors, precipitators, multi-plate, specialty welding processes, unloading, loading, hoisting, handling and rigging of all building materials delivered to the job site; hanging ceilings, tees, channels, beams, acoustical elements, sound barriers, computer floors, etc.; installation of stage rigging (including counterweights), curtains, draperies, traverse rods, tracks, cables, window cleaning equipment, powered work platforms, including and loading and unloading, erection installation and removal of powered chassis mounted elevating mast climbing work platforms, rigging in connection with display shows; ski lifts, etc.; wrecking of bridges, viaducts, elevated roads and structural steel and iron in buildings; all steel frames for openings, all porches, verandas, canopies and balconies; all overhead travelers, duo rails, tram rails; erection, setting, repairing of guard or collision rails on bridges and approaches, road ways or any other structures; handling and setting of all types of steel and metal joists, including metal box joists for truss lab and preformed keystone shaped metal joists; erection of steel and metal houses and packaged buildings; all translucent and plastic material on steel frame construction; the erection of solar energy systems, including but not limited to, photo voltaic, heliostat and parabolic systems, energy producing windmill type towers, wind turbine erection to included, but not limited to, prep work, boltup, tensioning or torque of bolts on base and all tower section turbine and blade assemblies; nuclear reactors, electromagnetic shielding plates and atomic vessels including all component parts; the plumbing, aligning and leveling of all materials and equipment through the use of optical instruments, LASER beams, etc., and the use of instruments to establish layout, installation and disposition of ironworker installed scope of work; the unloading, distributing, stockpiling and handling of all materials coming under the jurisdictional claims of the UNION such as to rail heads, storage yards, loading and unloading, hoisting, handling, signaling of all fabricated material and equipment at the jobsite (except FOB deliveries) related to the Iron Workers jurisdiction that is within the individual employers' contractual scope of work including from and to barge and ships to a lay down yard or construction project, etc., shall be done by the Iron Workers.

All reinforcing work in connection with field fabrication, including but not limited to the pre-assembly of reinforcing cages, loading and unloading, handling, racking, sorting, cutting, bending, hoisting, intermittent use of forklifts, placing, burning, welding and tying of all material including the use of any and all mechanical tying devices, or substitute materials, including but not limited to, composites, carbon fiber and fiberglass, stainless steel, used to reinforce concrete construction shall be done by Iron Workers within the individual employers' scope of work at the jobsite, excluding FOB deliveries. A working Iron Worker shall be employed for maintenance on jobs of substantial size while concrete is being poured on reinforcing steel, wire mesh and paper back steeltex but will not be required as a stand-by man. All work in connection with the installation, alignment, repair & modification of panelized roofing systems, pre-engineered fabric structures, aluminum clarifier coverings, carports, ministorages, and dock planks. All work in connection with the installation, alignment, repair and modification of bleachers, planking and stadium seating. All work in connection of installation of amusement rides including, but not limited to, the erection and alignment of all track, machinery and related components.

Craft: Laborer (Union Rate)

Prevailing wage rates include the base rate as well as all applicable fringes

Landscaper	
Furniture Mover	40.07
Group 1	43.73
Group 1A	40.86
Group 2	43.83
Group 3	43.98
Group 3A	47.41
Group 4	44.23
Group 4A	46.73
Group 5	44.53
Group 6	
Nozzlemen, Rodmen	43.53
Gunmen, Materialmen	44.23
Reboundmen	43.88
Gunite Foreman	44.93

ADD ZONE RATE

In addition to LABORER rates add the applicable amounts per hour, calculated based on a <u>road</u> miles from either the Carson City Courthouse or the Washoe County Courthouse:

Zone 1	0 to 75 miles	\$0.00
Zone 2	75 to 150 miles	\$4.00
Zone 3	150 to 300 miles	\$5.00
Zone 4	300 miles or over	\$6.00

ADD PREMIUM PAY

One and one half $(1 \frac{1}{2})$ the regular straight time hourly rate shall be paid:

- 1. For all hours worked over eight (8) hours in one day or shift.
- 2. For any hours worked on Saturday from midnight to midnight.

Double the regular straight time hourly rate shall be paid for all time:

- 1. For all hours worked over twelve (12) hours in one day or shift.
- 2. For any hours worked on Sunday from midnight to midnight.
- 3. For any hours worked on holidays from midnight to midnight.

RECOGNIZED HOLIDAYS

If any of these holidays fall on Sunday, the Monday following shall be considered a Holiday. New Year's Day, President's Day, Memorial Day, Independence Day, Labor Day, Veteran's Day, Thanksgiving Day, Day after Thanksgiving Day, Christmas Day.

JOB DESCRIPTION: Excerpt from Agreement between AGC and LIUNA Local 169

The construction, erection, alteration, repair, modification, demolition, addition, improvement of all building, heavy and highway, utility, industrial and all other type(s) of construction.

SEE GROUP CLASSIFICATIONS

Craft: LUBRICATION AND SERVICE ENGINEER (MOBILE AND GREASE RACK) (Union Rate)

Prevailing wage rates include the base rate as well as all applicable fringes

ADD ZONE RATE

In addition to: **LUBRICATION AND SERVICE ENGINEER (MOBILE AND GREASE RACK)** rates add the applicable amounts per hour calculated based on a road miles from the Carson City Courthouse or Washoe County Courthouse.

Zone 1	0 to 75 miles	\$0.00
Zone 2	75 to 150 miles	\$4.00
Zone 3	150 to 300 miles	\$5.00
Zone 4	300 miles and over	\$6.00

ADD PREMIUM PAY

- 1. One and one-half (1-1/2) times the applicable straight-time rate for the day, shift, work, equipment and classification shall be paid for all work (including repair work and field survey work) performed on Saturday and before a shift begins and after it ends, except when operating equipment servicing a craft that is receiving double time on commercial building construction, in which case double time shall be paid.
- 2. Overtime. The following rates shall apply on Sundays and holidays and all work before a shift begins and after it ends:

RECOGNIZED HOLIDAYS

Holidays. Double the applicable straight-time rate shall be paid for all work (including repair, maintenance and field survey work) performed on Sundays and the following holidays: New Year's Day (January 1); Memorial Day (last Monday in May); Independence Day (July 4); Labor Day (1st Monday in September); Nevada Admission Day (last Friday in October); Thanksgiving Day (4th Thursday in November); the day after Thanksgiving Day; and Christmas Day (December 25). Holidays falling on Sunday shall be observed on the following Monday. Holiday hours shall be reckoned on the same basis as Sunday hours.

Saturday Shift Period. On any shift, Saturday shall be the twenty-four-hour period commencing at 12:00 midnight Friday.

Sunday Shift Period. On any shift, Sunday shall be the twenty-four-hour period commencing at 12:00 midnight Saturday.

3. For hours worked in excess of 12) on any such workday, an Employee shall be paid two (2) times the regular straight-time rate of pay for each hour so worked.

Craft: Mechanical Insulator (Union Rate)

Prevailing wage rates include the base rate as well as all applicable fringes

Mechanical	Insulator-Mechanic	69.11
Mechanical	Insulator-Foreman	73.11
Mechanical	Insulator-General Foreman	75.11

ADD ZONE RATE

In addition to MECHANICAL INSULATOR rates add the applicable amounts per hour, calculated based on a radius figured from Reno City Hall:

Zone 1	0 to 20 miles	\$11.00
Zone 2	21 to 40 miles	\$21.00
Zone 3	41 to 60 miles	\$31.00
Zone 4	Over 60 miles	\$85.00

ADD PREMIUM PAY

One and one half times the minimum hourly wage rate shall be paid for the first two (2) hours of overtime work, directly following eight (8) hours Monday through Friday, and for the first ten (10) hours worked on Saturdays. Double the minimum hourly wage rate shall be paid for all other overtime worked Monday through Friday and in excess of ten (10) hours on Saturdays.

RECOGNIZED HOLIDAYS

New Year's Day, President's Day, Good Friday, Memorial Day, Independence Day, Labor Day, Veteran's Day, Thanksgiving Day, Day after Thanksgiving Day, Christmas Day.

<u>JOB DESCRIPTION:</u> Excerpt from the Int'l Assoc. of Heat and Frost Insulators and Allied Workers Local 16 and the No. CA Chapter. Western Insulation Contractors Assoc.

- 65. Lining of all mechanical room surfaces and air handling shafts.
- 66. The filling and damming of fire stops and penetrations including, but not limited to, electrical and mechanical systems.
- 67. All foam applications for the purpose of thermal, acoustical, or fire protective purposes, including RTV foams or equivalents, applied to mechanical or electrical systems.
- 68. All duct lining, and duct wrapping, done on the job site, direct application and installation of fire protection of grease ducts, exhaust systems, or any other ductwork for acoustical or thermal purposes.
- 69. The insulation of all field joints on pre-insulated underground piping, and the pouring of Gilsilite or its equivalent.
- 70. Any finish material which is contiguous to the thermal or acoustical application.
- 71. The preparation, distribution of materials on job sites, assembling, molding, spraying, pouring, mixing, hanging, adjusting, repairing, dismantling, reconditioning, maintaining, finishing, and weather proofing of hot or cold thermal or acoustical insulation with such materials as may be specified.
- 72. The application of any material, including metal and PVC jacketing, Alumaguard or equivalent, on piping, fittings, valves, flanges, boilers, ducts, plenums, flues, tanks, vats, equipment and any other hot or cold surface for the purpose of thermal control.
- 73. The Agreement shall cover all other work of a specialty nature.

Craft: Millwright (Union Rate)

Prevailing wage rates include the base rate as well as all applicable fringes

Millwright Journeyman	68.61
Millwright Welder	69.61
Millwright Foreman	72.67
Millwright General Foreman	77.14

ADD ZONE RATE

In addition to MILLWRIGHT rates, add the applicable amounts per hour, calculated on road miles from the Washoe County Courthouse:

Zone 1	0 to 15 Miles	\$0.00
Zone 2	15 to 35 Miles	\$2.50
Zone 3	Over 35 Miles	\$4.25

ADD PREMIUM PAY

First two (2) hours outside the regular constituted shift shall be at the rate of time and one-half (1½X).

Saturdays up to the first ten (10) hours shall be at the rate of time and one-half (1½X). All additional hours and Sundays and holidays shall be the rate of double time (2X). When working on Sundays and holidays, there will be one dollar and fifty cents (\$1.50) per hour additional paid to Pension Annuity. Admission Day is a recognized holiday in lieu of Veterans' Day.

RECOGNIZED HOLIDAYS

New Year's Day, Washington's Birthday (President's Day), Memorial Day, 4th of July, Labor Day, Veteran's Day, Thanksgiving Day, the Friday after Thanksgiving, Christmas Day.

JOB DESCRIPTION Excerpt from Southwest Regional Council of Carpenters and Affiliated Local Unions Master Labor Agreement

5006.18

The work of the millwrights, as spelled out in the Jurisdictional Claims Handbook referenced in Paragraph 5006.17 above, is as follows: The term "MILLWRIGHTS AND MACHINE ERECTORS" shall mean the, unloading, hoisting, rigging, skidding, moving, dismantling, aligning, erecting, assembling, repairing, maintaining and adjusting of all machinery and equipment installed either in buildings, factories, structures, or processing areas, either undercover, underground or elsewhere required to process material, handle, manufacture or service, be it powered or receiving power manually, by steam, gas, electric, gasoline, diesel, nuclear, solar, water, air or chemically; and in industries such as and including but not limited to the following (which are identified for the purpose of description: woodworking plants, canning industries, steel, coffee roasting plants, paper and pulp, cellophane, stone crushing, gravel and sand washing and handling, refineries, grain storage and handling, asphalt plants, sewage disposal and water plants, laundry, bakery, mixing plants, can, bottle and bag packing plants, textile mills, paint mills, breweries and milk processing plants, power plants, aluminum processing or manufacturing plants, and the amusement or entertainment field.

5006.19

Also included are installation of mechanical equipment in atomic energy plants, installation of reactors in power plants, installation of control rods and equipment in reactors, installation of mechanical

equipment in rocket missile bases, launchers, launching gantry, floating bases, hydraulic escape doors and any and all component parts thereto either assembled, semi-assembled or disassembled.

5006.20

Further included is the installation of, but not limited to the following: setting of all engines, motors, generators, air compressors and fans, pumps, scales, hoppers, conveyors of all types and sizes and their supports, escalators, man lifts, moving machinery, mechanical operator and/or automatic doors, roll-up doors, mechanical stage equipment, amusement devices, mechanical pin setters and spotters in bowling alleys, refrigeration equipment and installation of all types of equipment necessary and required to process material either in manufacturing or servicing, the handling and installation of pulleys, gears, sheaves, fly wheels, air and vacuum drives, worm drives and gear drives directly or indirectly coupled to motors, belts, chains, screws, legs, boots, guards, boot tanks, all bin valves, turn heads and indicators, shafting, bearing, cable sprockets, cutting all key seats in new and old work, troughs, chippers, filters, calendars, rolls, winders, reminders, slitters, cutters and wrapping machines; blowers, forging machines, rams, hydraulic or otherwise, planing, extruder, ball, dust collectors, equipment in meat packing plants and splicing of ropes and cables.

5006.21

Additionally included are the laying out, fabrication and installation of protection equipment, including machinery guards, the making and setting of templates for machinery, fabrication of bolts, nuts, pins and drilling of holes for any equipment which the millwrights install regardless of materials; all welding and burning regardless of type; fabrication of all lines, hose or tubing used in lubricating machinery installed by millwrights; grinding, cleaning, servicing and machine work necessary for any part of any equipment installed by the millwrights; and the breaking in and trial run, of any equipment or machinery installed by the millwrights

5006.22

When requested in writing by the Millwright Union, individual Employers who are parties to this Agreement shall furnish signed letters promptly on a date mutually agreed upon by both parties, but in no case more than thirty (30) days, on the letterhead of the individual Employer stating he is employing or had employed millwrights on a specific type of work and a specific job and paid the negotiated scale of wages and fringe benefits for such work.

5006.23

The individual Employer and the Local Union will cooperate promptly in attempting to resolve jurisdictional disputes that may arise on any job or project.

Craft: OPERATING ENGINEER (Union Rate) Prevailing wage rates include the base rate as well as all applicable fringes

Operating Engineers	(SEE GROUP CLASSIFICATIONS)
Group 1	60.16
Group 1A	62.82
Group 2	63.36
Group 3	63.62
Group 4	64.36
Group 5	64.66
Group 6	64.86
Group 7	65.08
Group 8	65.67
Group 9	65.99
Group 10	66.34
Group 10A	66.53
Group 11	66.77
Group 11A	68.41
	69.22
•	68.41
Add \$12.5% to base rate for "Special" Shift	

Add Operating Engineers Zone Pay Add Premium Pay

Craft: OPERATING ENGINEER (Union Rate) STEEL FABRICATOR & ERECTOR

Prevailing wage rates include the base rate as well as all applicable fringes

Operating Engineers	(SEE GROUP CLASSIFICATIONS)
Group 1	75.36
Group 1 Truck Crane Oiler	69.19
Group 1 Oiler	67.23
Group 2	73.85
Group 2 Truck Crane Oiler	68.94
	67.02
	72.61
Group 3 Truck Crane Oiler	68.72
Group 3 Oiler	66.80
	68.39
	70.88
	69.78

Add Operating Engineers Zone Pay Add Premium Pay

Craft: OPERATING ENGINEER (Union Rate) PILEDRIVER

Prevailing wage rates include the base rate as well as all applicable fringes

Operating Engineers	(SEE GROUP CLASSIFICATIONS)
Group 1	74.73
Group 1 Truck Crane Oiler	69.17
Group 1 Oiler	67.25
Group 2	73.09
Group 2 Truck Crane Oiler	68.96
Group 2 Oiler	67.05
Group 3	71.64
Group 3 Truck Crane Oiler	
Group 3 Oiler	66.82
	70.13
	69.02
Group 6	65.74
Group 7	66.95
Group 8	65.99
Add \$12.5% to base rate for "Special" Shift.	

ADD ZONE RATE

In addition to: OPERATING ENGINEER, STEEL FABRICATOR & ERECTOR, and OPERATING ENGINEER PILEDRIVER, rates add the applicable amounts per hour calculated based on a road miles from the Carson City Courthouse or Washoe County Courthouse

Zone 1	0 to 75 miles	\$0.00	
Zone 2	75 to 150 miles	\$4.00	
Zone 3	150 to 300 miles	\$5.00	
Zone 4	300 miles over	\$6.00	

ADD PREMIUM PAY

- 1. One and one-half (1-1/2) times the applicable straight-time rate for the day, shift, work, equipment and classification shall be paid for all work (including repair work and field survey work) performed on Saturday and before a shift begins and after it ends, except when operating equipment servicing a craft that is receiving double time on commercial building construction, in which case double time shall be paid.
- 2. Overtime. The following rates shall apply on Sundays and holidays and all work before a shift begins and after it ends:

RECOGNIZED HOLIDAYS

Holidays. Double the applicable straight-time rate shall be paid for all work (including repair, maintenance and field survey work) performed on Sundays and the following holidays: New Year's Day (January 1); Memorial Day (last Monday in May); Independence Day (July 4); Labor Day (1st Monday in September); Nevada Admission Day (last Friday in October); Thanksgiving Day (4th Thursday in November); the day after Thanksgiving Day; and Christmas Day (December 25). Holidays falling on Sunday shall be observed on the following Monday. Holiday hours shall be reckoned on the same basis as Sunday hours.

Saturday Shift Period. On any shift, Saturday shall be the twenty-four-hour period commencing at 12:00 midnight Friday.

Sunday Shift Period. On any shift, Sunday shall be the twenty-four-hour period commencing at 12:00 midnight Saturday.

3. For hours worked in excess of 12) on any such workday, an Employee shall be paid two (2) times the regular straight-time rate of pay for each hour so worked.

JOB DESCRIPTION, includes but is not limited to:

Operate one or several types of power construction equipment, such as motor graders, bulldozers, scrapers, compressors, pumps, derricks, shovels, tractors, or front-end loaders to excavate, move, and grade earth, erect structures, or pour concrete or other hard surface pavement.

Craft: PAINTER (Union Rate)

Prevailing wage rates include the base rate as well as all applicable fringes

Brush/Roller Painter	45.50
Spray Painter/Paperhanger	46.83
Sandblaster	46.88
Structural Steel & Steeplejack	46.88
Swing Stage	47.24
Special Coating Application-Brush	47.29
Special Coating Application-Spray	47.29
Special Coating Application-Spray Steel	47.29
Foreman	\$1.00 above highest Journeyman

ADD PREMIUM PAY

One and one half (1 ½) the regular straight time hourly rate shall be paid:

- 1. For all hours worked over eight (8) hours in one day or shift unless the Union is notified when four (4) tens (10's) are instituted.
- 2. For any hours worked on Saturday from midnight to midnight
- 3. For any work performed in excess of the regular work week of forty (40) hours.

Double the regular straight time hourly rate shall be paid for all time:

- 1. For any hours worked on Sunday from midnight to midnight
- 2. For any hours worked on holidays from midnight to midnight

RECOGNIZED HOLIDAYS

New Year's Day, President's Day, Memorial Day, Independence Day, Labor Day, Veteran's Day, Thanksgiving Day, Day after Thanksgiving Day, Christmas Day.

JOB DESCRIPTION: Excerpt from Agreement between Painters and Allied Trades DC 16 and Independent Flooring Contractors of No Nevada

- a. All painting of residences, buildings, structures, industrial plants, tanks, vats, pipes, vessels, bridges, light poles, high tension poles, traffic and parking lines on highways, parking lots, playgrounds, factories, and air line strips; all sign, pictorial, coach, car automobile, carriage, aircraft machinery, ship and railroad equipment, mural and scenic painting; spackling of all surfaces where adhesive materials are used; and all drywall pointing, taping and finishing.
- b. All decorators, paperhangers, hard wood finishers, grainers, glaziers, varnishers, enamellers
- 1. Paperhangers work shall be all material of whatever kind or quality applied to walls or ceilings with paste or adhesive; all tacking on the muslin or other materials which is used as wall or ceiling coverings or covered with material pasted on.
- **2.** The scraping off of old paper, preparing of walls, etc., for paper hangers work.
- **3.** The application of relief, stucco, plaster or decorative work shall not be considered paperhanger's work exclusively.
- **(c)** All men engaged in applying or removing paints, pigments, extenders, metal primers and metal pigments, clear pigments, binders, thinners and dryers, primers and sealers, oil paints and enamels,

water colors and emulsions, clear coatings, waxes, stains, mastics, cement enamels and other special coatings, plastics, adhesives, coatings and sheet rubber and other linings, oils, varnishes, water colors, wall paper, wall coverings or other materials used in the various branches of the trade, and the cleaning and bleaching of all interior and exterior walls and surfaces with liquid, steam, sandblast or any other process and all work incidental thereto.

Craft: PILEDRIVER (Union Rate)

Prevailing wage rates include the base rate as well as all applicable fringes

Piledriver-Journeyman	53.66
Piledriver-Welder	54.66
Piledriver-Foreman	57.07
Piledriver-General Foreman	60.82
Tender	57.07
Stand-By Diver	58.07
Diver-Diving (Wet Pay)	96.61

ADD ZONE RATE

In addition to PILEDRIVER rates add the applicable amounts per hour, calculated from the Washoe County Courthouse:

Zone 1	0 to 75 miles	\$0.00
Zone 2	75 to 150 miles	\$4.00
Zone 3	150 to 300 miles	\$5.00
Zone 4	Over 300 miles	\$6.00

ADD PREMIUM PAY

First two (2) hours outside the regular constituted shift shall be at the rate of time and one-half (1½X).

Saturdays up to the first ten (10) hours shall be at the rate of time and one-half (1½X). All additional hours and Sundays and holidays shall be the rate of double time (2X). When working on Sundays and holidays, there will be one dollar and fifty cents (\$1.50) per hour additional paid to Pension Annuity.

RECOGNIZED HOLIDAYS

New Year's Day, Memorial Day, 4th of July, Labor Day, Veteran's Day, Thanksgiving Day, the Friday after Thanksgiving, Christmas Day.

JOB DESCRIPTION

In addition, the operation of the power pack and vibratory hammer controls when driving or pulling, sheet pile, pile, soldier beams, cassinos or casing.

- (1) In the construction of waterfront and marine facilities, such as docks, piers, wharves, bulkheads, jetties, and similar structures, the pile driver classification should continue to apply, up to and including the decking thereof.
- (2) On all pile driving and caisson work on both land and water, the Pile Driver classification should apply.
- (3) In the construction of wooden bridges whether over land or over water, when composed of heavy timber, the Pile Driver classification should apply.
- (4) In the construction of concrete or steel bridges over land, the Pile Driver classification shall apply to the driving of piles and/or caisson work including the forms required for the capping of the piles or caissons immediately top of the piles or caissons. The capping of the piles is herein interpreted as being that concrete, wood, or other material resting on the top of the piles where driven or placed and does not include any further form work above the capping. In many instances it has been found that the capping is called the girder. The above shall apply on such concrete or steel bridges constructed over land, highways, railroads, overpasses and include cloverleafs, interchanges, etc.

- (5) In the construction of concrete or steel bridges over water, the Pile Driver classification shall apply up to and including all of the form work to the top of the column, piers, or abutments supporting the steel and/or any other superstructures.
- (6) In the erection of false work, when necessary for the support of work under the Pile Driver classification, then such false work shall fall within their classification. False work necessary for the support of work under the Carpenter classification shall be done within such Carpenter classification, with the exception that where pile driving or power equipment is used for heavy timber false work, then such work shall come under the Pile Driver classification. This would include all rigging, signaling and tagging incidental to the placing of the heavy timber.
- (7) In the construction of open-cut sewers, the Pile Driver classification shall apply on all piling including wood, steel or concrete sheet piling, all bracing timber and form work incidental to the construction thereof.

Craft: PLASTERER (Union Rate)

Prevailing wage rates include the base rate as well as all applicable fringes

Plasterer-Journeyman	48.82
Plasterer-Foreman	52.13

ADD ZONE RATE

In addition to PLASTERER rates add the applicable amounts per hour, calculated from the South Virginia and Mill Street, Reno, Nevada:

Zone 1	0 to 70 miles	\$0.00
Zone 2	70 miles and over	\$8.00

ADD PREMIUM PAY

OVERTIME Eight (8) consecutive hours (exclusive of a meal period) shall constitute a day's work at straight time. Five (5) consecutive days of eight (8) consecutive hours (exclusive of a meal period), Monday through Friday, shall constitute a week's work. One and one half (1 ½) the regular straight time hourly rate shall be paid for all work over eight (8) hours. Sunday will be paid at double the regular straight time rate.

RECOGNIZED HOLIDAYS

New Year's Day, Memorial Day, 4th of July, Labor Day, Admissions Day, Thanksgiving Day, the Friday after Thanksgiving, Christmas Day.

JOB DESCRIPTION: Excerpt from Agreement No NV. Plasterers Master Labor Agreement

This includes but is not limited to:

- 1. All building construction, including but not limited to the construction, erection, alteration, repair, modification, demolition, addition, or improvement in whole or in part of any building structures,
- 2. All interior or exterior plastering construction, restoration, repair and inspection of cement, stucco, stone imitation or any patent material when ornamental molded plaster, and the setting of same. All specialty finishes such as veneer, venetian, marmoreno and grasello. All custom and specialty finishes, including but not limited to custom rock, carved plaster, brick and block veneer, stone and wood. Smooth and finish surfaces of full system E.I.F.S. including sticking and shaping of foam pieces or surfaces by adhesive or mechanical installation. All spray or toweled on fireproofing, including cementitious and intumescent products. All plaster acoustical finish systems including, but not limited to, BASWA Phon and Fellert.
- 3. All work processes which represent technological change, replacement, modification or substitution for the work described above. In addition, all work and use of new materials or 2020-2024 Reno Plasterers Master Labor Agreement 4 techniques involved in plaster construction including but not limited to what is known as green or sustainable construction technology.

Craft: PLUMBER/PIPEFITTER (Union Rate)

Prevailing wage rates include the base rate as well as all applicable fringes

Plumber/Pipefitter-Journeyman	63.95
Plumber/Pipefitter-Foreman	68.18
Plumber/Pipefitter-General Foreman	72.41

ADD ZONE RATE

In addition to PLUMBER/PIPEFITTER rates add the applicable amounts per statute air mile radius from the Nevada freeway interchange of Interstate 80 and 580.

Zone 1	0 to 75	\$0.00
Zone 2	Over 75 miles	\$8.00

A separate free zone will be established for employees permanently residing and working within a seventy-five (75) statute air mile radius of the Elko, Nevada Post Office.

Zone 1	0 to 75	\$0.00
Zone 2	Over 75 miles	\$8.00

ADD PREMIUM PAY

Premium pay for hours worked in excess of a shift of 8 hours or 12 hours or such other time increment set forth in the Collective Bargaining Agreement or on a weekend or holiday.

RECOGNIZED HOLIDAYS

New Year's Day, Memorial Day, Fourth of July, Labor Day, Nevada Admission Day, Thanksgiving Day, the Friday after Thanksgiving Day, Day Before Christmas and Christmas Day and any Friday preceding a Holiday falling on a Saturday, if worked, holidays shall be compensated at the double time rate.

<u>JOB DESCRIPTION</u> Excerpt from Agreement between LU 350 of United Assoc. of Journeymen and Apprentices of the Plumbing and Pipefitting Industry of United States and Canada

Installation of all hearing and refrigeration systems and competent parts thereof, including fabrication, assembling, erection installation, dismantling, repairing, reconditioning, adjusting, altering servicing, handling, distributing, and tying on all piping materials appurtenances and equipment by method, including all hangars and supports of every description, all other work including the the trade relevant to oil burner and all other types of heating and refrigeration equipment including low voltage controls.

Craft: REFRIGERATION MECHANIC (Union Rate)

Prevailing wage rates include the base rate as well as all applicable fringes

Refrigeration-Journeyman	 59.34
Refrigeration -Foreman	 62.81
Refrigeration -General Foreman	 66.27

ADD PREMIUM PAY

Premium pay for hours worked in excess of a shift of 8 hours or 12 hours or such other time increment set forth in the Collective Bargaining Agreement or on a weekend or holiday.

RECOGNIZED HOLIDAYS

New Year's Day, Memorial Day, Fourth of July, Labor Day, Nevada Admission Day, Thanksgiving Day, the Friday after Thanksgiving Day, Day Before Christmas and Christmas Day and any Friday preceding a Holiday falling on a Saturday, if worked, holidays shall be compensated at the double time rate.

JOB DESCRIPTION Excerpt from Agreement between LU 350 of United Assoc. of Journeymen and Apprentices of the Plumbing and Pipefitting Industry of United States and Canada

Installation of all hearing and refrigeration systems and competent parts thereof, including fabrication, assembling, erection installation, dismantling, repairing, reconditioning, adjusting, altering servicing, handling, distributing, and tying on all piping materials appurtenances and equipment by method, including all hangars and supports of every description, all other work including the trade relevant to oil burner and all other types of heating and refrigeration equipment including low voltage controls.

Craft: ROOFER (Non-Union Rate) (Does not include sheet metal roofs)

Prevailing wage rates include the base rate as well as all applicable fringes

Roofer-Journeyman	.32.0	6	3
-------------------	-------	---	---

ROOFER

Includes but is not limited to:

- 1. Installing and covering roofs and structures with slate, asphalt, wood and other related materials, other than sheet metal, by using brushes, knives, punches, hammers and other tools:
- 2. Spraying roofs, sidings and walls with material to bind, seal, insulate or soundproof sections of a structure;
- 3. Installation of all plastic, slate, slag, gravel, asphalt and composition roofing, and rock asphalt mastic when used for damp and waterproofing;
- 4. Installation of all damp resisting preparations when applied on roofs with mop, three-knot brush, roller, swab or spray system;
- 5. All types of preformed panels used in waterproofing;
- 6. Handling, hoisting and storing of all roofing, damp and waterproofing materials;
- 7. The tear-off and/or removal of roofing and roofing materials;

Craft: SHEET METAL WORKERS (Union Rate)

Prevailing wage rates include the base rate as well as all applicable fringes

Sheet Metal Worker Journeyman	68.43
Sheet Metal Worker -Foreman	72.45
Sheet Metal Worker -General Foreman	76.47

ADD ZONE RATE

In addition to SHEET METAL rates add the applicable amounts per hour, calculated based on a road from the courthouse in Reno, Nevada:

Zone 1	0 to 75 miles	\$0.00
Zone 2	75 to 100 miles	\$5.00
Zone 3	Over 100 miles	\$10.00 the employee shall be provided reasonable lodging and meal expenses.

ADD PREMIUM PAY

All hourly rates are subject to Over Time (One and one half 1 ½) of the Regular rate:

- 1. For all hours worked over Eight (8) Hours in one day or shift.
- 2. For the first Eight (8) Hours work on Saturday.

All hourly rates are subject to Double Time of the Regular Rate:

- 1. For all hours worked over Ten (10) Hours in one day or shift.
- 2. For all hours worked over Eight (8) Hours on Saturday.
- 3. For all hours worked on Sunday, New Year's Day, President's Day, Memorial Day, Independence Day, Labor Day, Nevada Day, Thanksgiving Day, Day after Thanksgiving, Day before Christmas, and Christmas Day.

RECOGNIZED HOLIDAYS

New Year's Day, President's Day, Memorial Day, Independence Day, Labor Day, Nevada Day, Thanksgiving Day, Day after Thanksgiving, Day before Christmas, and Christmas Day

JOB DESCRIPTION: Excerpt from Sheet Metal Local 26 Collective Bargaining Agreement

(a) manufacture, fabrication, assembling, handling, erection, installation, dismantling, conditioning, adjustment, alteration, repairing and servicing of all ferrous or nonferrous metal work and all other materials used in lieu thereof and of all HVAC systems, air veyor systems, exhaust systems, and air-handling systems regardless of material used including the setting of all equipment and all reinforcements in connection therewith; (b) all lagging over insulation and all duct lining; (c) testing and balancing of all air-handling equipment and duct work; (d) the preparation of all shop and field sketches whether manually drawn or computer assisted used in fabrication and erection, including those taken from original architectural and engineering drawings or sketches; (e) metal roofing; and (f) all other work included in the jurisdictional claims of International Association of Sheet Metal, Air, Rail and Transportation Workers.

Craft: SPRINKLER FITTER (Non-Union Rate)

Prevailing wage rates include the base rate as well as all applicable fringes

Sprinkler Fitter-Journeyman	26.27
-----------------------------	-------

JOB DESCRIPTION

Installing, dismantling, maintenance, repairs, adjustments and corrections of all fire protection and fire control systems Including the unloading, handling by hand, power equipment and installation of all piping or tubing, appurtenances and equipment pertaining thereto, including both overhead and underground water mains, fire hydrants and hydrant mains, standpipes, and hose connections to sprinkler systems, sprinkler tank heaters, air lines and thermal systems used in connection with sprinkler and alarms systems, also all tanks and pumps connected thereto. Also including shall be CO2 and Cardox Systems, Dry Chemical Systems, Foam Systems and all other fire protection systems, but excluding steam fire protection systems.

Craft: SOILS and MATERIAL TESTER (Non-Union Rate)

Prevailing wage rates include the base rate as well as all applicable fringes

Soil Tester (Certified)	42.84
Soils and Materials Tester	42.84

Craft: SURVEYOR (Non-Union Rate)

Prevailing wage rates include the base rate as well as all applicable fringes

C	77	, ,	
> I I I I I I I	/Or 3.7	n	٠.
Oui vo	/or37		7

SURVEYOR, includes but is not limited to:

- 1. Planning ground surveys designed to establish base lines, elevation and other geodetic measurements:
- 2. Compiling data relevant to the shape, contour, gravitation, location, elevation and dimension of land and land features on or near the surface of the Earth for engineering, map making, mining, land evaluation, construction and other purposes;
- 3. Surveying bodies of water to determine navigable channels and to secure data for construction of breakwaters, piers and other marine structures;
- 4. Computing data necessary for driving and connecting underground passages, underground storage and volume of underground deposits.

Craft: TAPER (Union Rate)

Prevailing wage rates include the base rate as well as all applicable fringes

Taper-Journeyman	51.36
Taper-Foreman	52.86
Taper-General Foreman	53.86

ADD ZONE RATE

In addition to: TAPER rates add the applicable amounts per hour Zone Pay shall commence from Maryland Parkway and Charleston Boulevard and shall be paid as follows:

Zone 1	0 to 40 miles	\$0.00
Zone 2	40 to 60 miles	\$2.50
Zone 3	over 60 miles	\$4.25

RECOGNIZED HOLIDAYS

New Year's Day, President's Day, Memorial Day, Independence Day, Labor Day, Veteran's Day, Thanksgiving Day, Day after Thanksgiving Day, Christmas Day.

ADD PREMIUM PAY

All overtime, except Sundays and holidays, will be time and one-half (1 1/2).

Sundays and holidays will be paid double time (2X). Any and all work performed in excess of the regular workday of eight (8) hours, or ten (10) hours if mutually agreed to, and the regular workweek of forty (40) hours shall be considered overtime and shall be paid for at one and one-half (1 1/2) times the regular hourly rate.

<u>JOB DESCRIPTION:</u> Excerpt from Agreement between DC 16 and the independent Drywall Contractors of Northern Nevada

SECTION 1 -- The scope of work covered by this Agreement shall include (but not be limited to) all work operations, including distribution to the point of application, as follows:

- (a) Work or services pertaining to the preparation, spotting, pointing, detailing, flushing, sanding and finishing of interior and/or exterior gypsum, drywall, thin wall, concrete, steel, wood and plaster surfaces, spackling of all surfaces where adhesive materials are used; and all drywall pointing, taping and finishing.
- (b) Work or services pertaining to the application of all finish or flushing materials regardless of method of application or type of surface on which materials are applied, including but not limited to texture and simulated acoustic materials of all types and the application of radiant heat fill and steel fireproofing materials.
- (c) Work or services pertaining to the installation of protective coverings and masking prior to the application of finish materials.
- (d) The operation and care of all taping tools and texturing equipment used in the finishing and texturing of drywall and other surfaces including brushes, rollers, spray texturing equipment, miscellaneous hand, mechanical, and power tools, and the operation and maintenance of compressors required in the finishing and texturing of such surfaces.
- (e) No limitation shall be placed on the work covered by this Agreement by reason of the surface, type of material or purpose for which the materials used are designed or intended.
- (f) The cleanup of all materials and debris occasioned by any job operation at the site of construction, alteration, or repair undertaken whether such operation occurs on the interior or exterior of a building structure.

Craft: TILE SETTER/TERRAZZO WORKER/MARBLE MASON FINISHER (Union Rate)

Prevailing wage rates include the base rate as well as all applicable fringes

Tile	Setter/Terrazzo	Worker/Marble	Mason-	Finisher.			 36.3	32
Tile	Setter/Terrazzo	Worker/Marble	Mason-	Finisher	Foreman.		 37.	57
Tile	Setter/Terrazzo	Worker/Marble	Mason I	Finisher-	General F	oremen	 39.3	32

ADD PREMIUM PAY

All work in excess of forty (40) hours during the established work week shall be paid at the rate of one and one-half (1-1/2) times the hourly base wage rate in effect.

Employees shall be paid one and one-half (1-1/2) times the hourly wage rate for all hours worked over eight (8) in a single day and double time after ten (10) hours in a single day, Monday through Friday, except recognized holidays.

Daily Overtime Saturdays the first ten (10) hours performed on Saturday shall be paid at one and one-half (1-1/2) times the straight time wage rate.

Daily Overtime Sunday- Employees shall be paid double time on Sundays if forty (40) straight time hours have been worked during the proceeding work week.

Holidays shall be paid double time for hours owed on recognized holidays.

RECOGNIZED HOLIDAYS

New Year's Day, President's Day, Memorial Day, Independence Day, Labor Day, Veteran's Day, Thanksgiving Day, Day after Thanksgiving Day, Christmas Day. Any holiday falling on a Sunday will be observed on Monday.

<u>JOB DESCRIPTION:</u> Excerpt from Agreement between BAC 13 Nevada of the Mountain West Administrative District Council Master Labor Agreement

FINISHER'S WORK:

Finisher's work shall consist of assisting, helping or supporting the tile, marble and terrazzo mechanic by performing their historic and traditional work assignments. required to complete the proper installation of the work covered by Sections 5, 7 and 8 of this Code.

Craft: TILE SETTER/TERRAZZO WORKER/MARBLE MASON (Union Rate)

Prevailing wage rates include the base rate as well as all applicable fringes

46.12 47.37
49.12
47.12
48.32
50.12

ADD ZONE RATE

In addition to TILE SETTER/TERRAZZO WORKER/MARBLE MASON rates add the applicable amounts per hour, calculated based on a road miles of over fifty (50) miles from the Washoe County Courthouse in Reno, Nevada:

Zone 1	0 to 50 miles	\$0.00
Zone 2	50 to 75 miles	\$3.75
Zone 3	Over 70 miles	\$8.13

ADD PREMIUM PAY

All work in excess of forty (40) hours during the established work week shall be paid at the rate of one and one-half (1-1/2) times the hourly base wage rate in effect.

Employees shall be paid one and one-half (1-1/2) times the hourly wage rate for all hours worked over eight (8) in a single day and double time after ten (10) hours in a single day, Monday through Friday, except recognized holidays.

Daily Overtime Saturdays the first ten (10) hours performed on Saturday shall be paid at one and one-half (1-1/2) times the straight time wage rate.

Daily Overtime Sunday- Employees shall be paid double time on Sundays if forty (40) straight time hours have been worked during the proceeding work week.

Holidays shall be paid double time for hours owed on recognized holidays.

RECOGNIZED HOLIDAYS

New Year's Day, President's Day, Memorial Day, Independence Day, Labor Day, Veteran's Day, Thanksgiving Day, Day after Thanksgiving Day, Christmas Day. Any holiday falling on a Sunday will be observed on Monday.

<u>JOB DESCRIPTION:</u> Excerpt from Agreement between BAC 13 Nevada of the Mountain West Administrative District Council Master Labor Agreement

TILE LAYERS' WORK:

Tile laying shall consist of, but not be limited to, the following work procedures and installation of the following materials:

- A. The laying, cutting or setting of all tile where used for floors, walls, ceilings, walks, promenade roofs, stair treads, stair risers, facings, hearths, fireplaces, and decorative inserts, together with any marble plinths, thresholds or window stools used in connection with any tile work; also, preparing and setting all concrete, cement, brickwork, or other foundation or materials that may be required to properly set and complete such work; setting or bedding all tiling, stone, marble, composition, glass, mosaic, or other materials forming the facing, hearth or fireplace of a mantel, or the mantel complete, together with setting of all cement, brickwork, or other materials required in connection with the above work; also the slabbing and fabrication of tile mantels, counters and tile panels of every description, and the erection and installation of same; the building, shaping, forming, construction or repairing of all fireplace work, whether in connection with a mantel hearth facing or not, and the setting and preparing of all material, such as cement, plaster, mortar, brickwork, iron work or other materials necessary for the proper and safe construction and completion of such work, except that a mantel made exclusively of brick, marble or stone, shall be conceded to be bricklayers', marble setters' or stonemasons' work, respectively.
- B. It will be understood that the word "tile" refers to all burned clay products, as used in the tile industry, either glazed or unglazed, and to all composition materials made in single units up to 15"x20"x2", except quarry tiles larger than 9"x9"x1 1/4", also to mixtures in tile form of cement, plastics and metals that are made for and intended for use as a finished floor surface, whether upon interior or exterior floors, stair treads, promenade roofs, garden walks, interior walls, ceilings, swimming pools, and all places where tile may be used to form a finished surface for practical use, sanitary finish or decorative purposes, for setting all accessories in connection therewith, or for decorative inserts in other materials.
- C. All terra cotta called unit tile in sizes of 6"x12" or under, regardless of method of installation, quarry tile 9"x9"x1 1/4" or less; split brick or quarry tile or similar material where the bed is floated or screeded and the joints grouted. Where the work is installed by tile layers, the grouting and cleaning shall be supervised by the mechanic. The bedding, jointing, and pointing of the above materials shall be the work of the craft installing the same. All clay products known as terra cotta tile, unit tile, ceramic veneer and machine-made terra cotta, and like materials in sizes 6"x12" and less regardless of the method of installation. Where the preponderance of materials to be installed comes within the provisions of this Section and when there is also some material in excess of the sizes provided for in this Section, the tile setter shall install all such materials.
- D. The preparation, setup, calibration, operation, cleaning, and routine maintenance of any mechanical devices or robotics used to install tile and related materials, or that otherwise assist the tile layer in performing any of the work described in Article II and Code 1 of the IU Constitution, as well as the preparation and ongoing maintenance of the work area to allow proper installation of tile and related materials.

Craft: TRAFFIC BARRIER ERECTOR (Union Rate)

Prevailing wage rates include the base rate as well as all applicable fringes

Traffic Barrier Erector43.7	73
-----------------------------	----

ADD ZONE RATE

In addition to LABORER rates add the applicable amounts per hour, calculated based on a road miles from either the Carson City Courthouse or the Washoe County Courthouse:

Zone 1	0 to 75 miles	\$0.00
Zone 2	75 to 150 miles	\$4.00
Zone 3	150 to 300 miles	\$5.00
Zone 4	300 miles and over	\$6.00

ADD PREMIUM PAY

One and one half (1 ½) the regular straight time hourly rate shall be paid:

- 1. For all hours worked over eight (8) hours in one day or shift.
- 2. For any hours worked on Saturday from midnight to midnight.

Double the regular straight time hourly rate shall be paid for all time:

- 1. For all hours worked over twelve (12) hours in one day or shift.
- 2. For any hours worked on Sunday from midnight to midnight.
- 3. For any hours worked on holidays from midnight to midnight.

RECOGNIZED HOLIDAYS

If any of these holidays fall on Sunday, the Monday following shall be considered a Holiday. New Year's Day, President's Day, Memorial Day, Independence Day, Labor Day, Veteran's Day, Thanksgiving Day, Day after Thanksgiving Day, Christmas Day.

JOB DESCRIPTION: Excerpt from Agreement between AGC and LIUNA Local 169

- 1. Distributing traffic control signs and markers along site in designated pattern;
- 2. Informing drivers of detour routes through construction sites;

Craft: Truck Driver (Non-Union Rate)

Prevailing wage rates include the base rate as well as all applicable fringes

<u>Dump Trucks (Single or Multiple Units Including Semi's & Double Transfer Units), D</u>	umpcretes
and Bulk Cement Spreader)	
Under 4 yds. (water level)	27.86
4 yds. & under 8 yds. (water level)	
8 yds. & under 18 yds. (water level)	
18 yds. & under 25 yds. (water level))	
25 yds. & under 60 yds. (water level)	
60 yds. & under 75 yds. (water level))	
75 yds. & under 100 yds. (water level))	
100 yds. & under 150 yds. (water level))	27.86
150 yds. & under 250 yds. (water level))	27.86
250 yds. & under 350 yds. (water level))	27.86
350 yds. & over (water level)	
Transit Mix	
Under 8 yrds	27.86
Under 8 yrds & including 12 yrds	27.86
Over 12 yrds	27.86
Transit Mix (Using Boom)	
Transit mix with boom shall receive 16 cents per hour above the appropriate yardage	
classification rate of pay when such boom is used	27.86
Water & Jetting Trucks	
Up to 2,500 gallons	27.86
Up to 2,500 gallons & over	
DW 20's & 21's & other similar Cat type, Terry Cobra LeTourneau pulls, Tournerocker, Eu	
similar type equipment when pulling Aqua/Pak, Water Tank Trailers, & Fuel, and/or Greas	e Tank
Trailer, or other miscellaneous Trailers, (except as defined under "Dump Trucks")	
Heavy Duty Transport (High Bed)	27.86
Heavy Duty Transport(Gooseneck low bed)	
Tiltbed or Flatbed Pull Trailers	
Bootman, Comb. Bootman & Road Oiler	
Flat Rack (2 or 3 axle unit)	27.86
Bus & Manhaul Drivers	
Up to 18,000 lbs. (single unit)	
18,000 lbs. and over	
Warehousemen Spotter	27.86
Winch Truck & "A" Frame Drivers	
Up to 18,000 lbs	
18,000 lbs. and over	
Warehousemen Spotter	
Warehouse Clerk	
Tire Repairmen	
Truck Repairmen	
Pick Up Truck & Pilot Cars (Jobsite)	
Pick Up Truck & Pilot Cars (Over the road)	
Truck Oil Greaser	
Fuel Man & Fuel Island Man	
Fuel Man & Fuel Island Man	27.86 27.86
OIL FAUKEL	// Xr

Oil Tanker with Pup	27.86
Foreman	27.86

TRUCK DRIVER

Includes but is not limited to:

Driving a tractor trailer combination or a truck to transport goods or materials at the site of a public work or between sites of a public work. (Also, see descriptions listed with Truck Driver rates, if any.)

Craft: WELL DRILLER (Non-Union Rate)

Prevailing wage rates include the base rate as well as all applicable fringes

Well	Oriller	30).3	3	5

JOB DESCRIPTIONS

- 1. Setting, operating or tending to portable drilling rig machinery and related equipment to drill wells;
- 2. Extending stabilizing jackscrews to support and level a drilling rig;
- 3. Installing water well pumps;
- 4. Drillings wells for industrial water supplies, irrigation water supplies or water supplies for any other purpose; dewatering or other similar purposes; exploration; hole drilling for geologic and hydrologic information; and core drilling for geologic information.

GROUP CLASSIFICATIONS

LABORER, includes but is not limited to:

Group 1

- All cleanup work of debris, grounds, and building including windows and tile
- Dumpmen or Spotter (other than asphalt)
- Handling and Servicing of Flares, Watchmen
- General Laborer
- Guideposts and Highway Signs
- Guardrail Erection and Dismantling
- Limber, Brushloader and Piler
- Pavement Marking and Highway Striping
- Traffic Barrier Erector
- Tending to portable space heaters
- Profilograph work all types manual, self propelled or carts
- Gabion basket, building, handling, installation and rigging
- Dry set paver work
- Traffic Barrier Erector

Group 2

- Choker setter or Rigger (clearing work only) Pittsburgh
- Chipper and similar type brush shredders
- Concrete worker (wet or dry) all concrete work not listed in Group 3 included but not limited to: concrete forms stripping, handling, cleaning, oiling and moving to the next point of installation.
- Crusher or Grizzly Tender
- Greasing Dowels
- Guinea Chaser (Stakemen)
- Panel Forms (wood or metal) handling, cleaning and stripping of Loading and unloading, (Carrying and handling of all rods and material for use in reinforcing concrete
- Railroad Trackmen (maintenance, repair or builders)
- Sloper
- Semi-Skilled Wrecker (salvaging of building materials other than those listed in Group 3)
- Waterproofing work
- Epoxy rebar/dowels and anchoring dowel baskets
- Placement pouring of concrete including any epoxy resin or similar materials, rodding, spreading and tamping concrete, brooming or brushing, hand application of curing compounds, applying topping (wet or dry) colors or grits, and exposed finishes for architectural work
- Concrete patching, dry packing, chipping, stoning, and grouting
- Concrete cold whether/rain protection and curing
- Placement /anchoring of all earth stabilization/filters fabrics.
- Mechanically stabilized Earth (MSE) and Keystone type retaining walls rigging, placing, aligning, backfilling and installation of dead men and any stablilization compenents

- Asphalt Workers (Ironers, Shovelers, Cutting Machine)
- Buggymobile

- Chainsaw, Faller, Logloader and Bucker
- Compactor (all types)
- Concrete Mixer under 1/2 yard
- Concrete Pan Work (Breadpan type), handling, cleaning\stripping
- Concrete Saw, Chipping, Grinding, Sanding, Vibrator
- Cribbing, Shoring, Lagging, Trench Jacking, Hand-Guided Lagging Hammer
- Curbing or Divider machine
- Curb Setter (precast or cut)
- Ditching Machine (hand-guided)
- Drillers Helper, Chuck Tender
- Fence erector including safety, chain link, turtle, field and barbe wire fencing
- Form Raiser, Slip Forms
- Grouting of Concrete Walls, Windows and Door Jams
- Headerboardmen
- Jackhammer, Pavement Breaker, Air Spade
- Mastic Worker (wet or dry)
- Pipewrapper, Kettlemen, Potmen, and men applying asphalt, creosote and similar type materials
- All Power Tools (air, gas, or electric), Post Driver
- Riprap-Stonepaver and RockSlinger, including placing of sack concrete wet or dry Rototiller
- Rigging and Signaling in connection with Laborers' work
- Sandblaster, Potmen, Gunmen or Nozzlemen water blasting not covered in group 5A
- Vibra-screed
- All demolition and wrecking work including but not limited t any torch work cutting, burning, plasma are, dust control, and salvaging (removing and salvaging of all materials, windows, doors, plumbing, and electrical fixtures) and use of customary tools and equipment for demolition and wrecking
- All underpinning foundation work, digging and underpinning pits, removal of debris with tuggers or other methods, cutting, handling and installing all shoring boards and lagging boards used for underpinning and foundation work, placement and tying of steel reinforcing for underpinning piers, all tiebacks and soil nail work drilling and grouting, all soldier beam work and us of customary tools and equipment for underpinning foundation work

Group 3A

- Concrete Specialist
- Setting screeds
- · Screed pins
- Curb forms and curb and gutter forms,
- Using Darby and push floats,
- Hand trowels or hand floating
- Marking edging
- Using base cove or step tools
- Spreading and finishing gypsum
- Concrete grinding machines (the terms does not include Rotomill machines for highway overlay grinding)
- Troweling machines,
- Floating machines
- · Finishing of epoxy or resin materials,
- · Operation of skill saw

- Laser Screed
- Laser Level
- Curb and Slipform machines,
- Stamps or other means or texturing,
- Any new devices which are beneficial to the construction of or with concrete or related products.

Group 4

- Burning and Welding in connection with Laborers' work
- Joy Drill Model TWM-2A, Gardner Denver Model DN143 and similar type drills (in accordance with Memorandum of Understanding between Laborers and Operating Engineers dated at Miami, Florida, Feb. 3, 1954) and Track Drillers, Diamond Core Drillers, Wagon Drillers, Mechanical Drillers on Multiple Units
- High scalers including but not limited to laying, anchoring, pinning, cabling and stretching of any rock fall netting, mesh or wire fabric and use of customary tools and equipment for high scaling
- Concrete pump operator
- Heavy Duty Vibrator with Stinger 5" diameter or over
- Pipelayer, Caulker and Bander
- Pipelayer-waterline, Sewerline, Gasoline, Conduit and all other types of composition for any purpose buried under ground outside of building including, stringing, trench shoring, backfilling sanding, caution taping, all walk behind equipment and spotting
- Laborer work in connection with micro tunneling, directional drilling and pipe-jacking
- Cathodic protection, grounding for pipe work
- Cleaning of Utility Lines
- Slip Lining of Utility Lines (including operation of Equipment)
- TV Monitoring and Grouting of Utility Lines
- Asphalt Rakers and Asphalt dump Man
- All mechanical and pressurized pipe work, including the installation of pipe above and below ground, cathodic protection, bolt up, and support installation in connection to water conveyance, c

Group 4A

Foreman

Group 5

- Construction Specialists
- Blasters and Powdermen, all work of loading, placing, and blasting of all powder and explosives of any type, regardless of method used for such loading and placing Asbestos removal
- Lead abatement
- Hazardous waste
- Material removal

Group 5A

- Pavement Marking and Highway Striping
- Pavement Marking and Highway Striping Foreman
- Pavement Marking and Highway Striping work includes but is not limited to: All work by any
 method preformed in connection with the permanent or temporary application and installation
 of pavement marking of any kind, brand, type or style on parking lots, airfields, highways,

streets and other such surfaces and all work performed in connection with removal of pavement.

- Gunite Foremen, Nozzlemen, Rodmen, Gunmen, Materialmen, Reboundmen
- Tunnel and shaft workers/miners and use of customary tools and equipment for tunnel and mine work All worked performed in a compressed air tunnel shaft or chamber including the use of hand, power tools or equipment as necessary in connection with compressed air work

OPERATING ENGINEER, includes but is not limited to:

Group 1

Engineer Assistant

Group 1A

- Heavy Duty Repairman Helper
- Oiler
- Parts man

Group 2

- Compressor Operator
- Material Loader and/or Conveyor Operator (handling building materials)
- Pump Operator

Group 3

- Bobcat or similar loader, 1/4 cu. yd. or less
- Concrete Curing Machines (streets, highways, airports, canals)
- Conveyor Belt Operator (tunnel)
- Forklift (under 20)
- Engineer Generating Plant (500 K.W.)
- Mixer Box Operator (concrete plant)
- Motorman
- Rotomist Operator
- Oiler (truck crane)

Group 4

- Concrete Mixer Operator, Skip type
- Dinky Operator
- Forklift (20' or over) or Lumber Stacker
- Ross Carrier
- Skip Loader Operator (under one (1) cu. yd.)
- Tie Spacer

Group 5

- Concrete Mixers (over one (1) cu. yd.)
- Concrete Pumps or Pumpcrete Guns
- Elevator and Material Hoist (one (1) drum)
- Groundman for Asphalt Milling and similar

- Auger type drilling equipment up to and including 30 ft. depth digging capacity M.R.C.
- Boom Truck or Dual-Purpose a-Frame Truck
- B.L.H. Lima Road Pactor or similar
- Chip Box Spreader (Flaherty type or similar)
- Concrete Batch Plant (wet or dry)
- Concrete Saws (highways, streets, airports, canals)
- Locomotives (over thirty (30) tons)
- Maginnis International Full Slab Vibrator (airports, highways, canals and warehouses)
- Mechanical Finishers (concrete) (Clary, Johnson, Bidwell Bridge Deck or similar types)

- Mechanical Burn, Curb and/or Curb and Gutter Machine (concrete or asphalt)
- Pavement Breaker, Truck Mounted, with compressor combination
- Pavement Breaker or Tamper (with or without compressor combination)
- Power Jumbo Operator (setting slip-forms, etc., in tunnels)
- Roller Operator (except asphalt)
- Self-Propelled Tape Machine
- Self-Propelled Compactor (single engine)
- Self-Propelled Power Sweeper Operator
- Slip-Form Pump (power-driven by hydraulic, electric, air, gas, etc. lifting device for concrete forms)
- Small Rubber-Tired Tractors
- Snooper Crane, Paxton-Mitchell or similar
- Stationary Pipe Wrapping, Cleaning and Bending Machine Operator

Group 7

- Auger type drilling equipment over 30 ft. depth digging capacity M.R.C.
- Compressor (over 2)
- Concrete Conveyor or Concrete Pump, truck or equipment mounted (any assistance required shall be performed by an Assistant to Engineer) Boom length to apply Concrete Conveyor, Building Site
- Drilling and Boring Machine, vertical and horizontal (not to apply to waterliners, wagon drills or jack hammers)
- Crusher Plant Engineer
- Generators
- Kolman Loader
- Material Hoist (two (2) or more drums)
- Mine or Shaft Hoist
- Pipe Bending Machines (pipeline only)
- Pipe Cleaning Machines (tractor-propelled and supported)
- Pipe Wrapping Machines (tractor-propelled and supported)
- Portable Crushing and Screening Plants
- Post Driller And/Or Driver
- Pumps (over 2)
- Screedman (except asphaltic or concrete paving)
- Self-Propelled Boom-Type Lifting Device (center mount) (on ten (10) ton capacity or less)
- Slusher Operator
- Surface Heater and Planer Operator
- Trenching Machine (maximum digging capacity three (3) ft. depth) (Any assistance in the operation, if needed, shall be performed by an Assistant to Engineer)
- Truck-Type Loader
- Welding Machines (gasoline or diesel)

- Asphalt Plant Engineer
- Asphalt Milling Machine
- Cast-In-Place Pipe-Laying Machine
- Combination Slusher and Motor Operator
- Concrete Batch Plant (multiple units)
- Dozer Operator

- Drill Doctor
- Elevating Grader Operator
- Grooving and Grinding Machine (highways)
- Ken Seal Operator
- Loader (up to and including two and one-half (2 1/2) cu. yds)
- Mechanical Trench Shield
- Mechanical Finishers or Spreader Machine (asphalt, Barber-Greene or similar)
- Mixermobile
- Push Cats
- Road Oil Mixing Machine Operator Wood-Mixer (and other similar Pugmill equipment)
- Roller Operator (asphalt)
- Rubber-Tired Earthmoving Equipment (up to and including thirty-five (35) cu. yds. "struck " M.R.C., Euclids, T-Pulls, DW10, 20, 21 and similar)
- Screedman (Barber-Greene and similar) (asphaltic or concrete paving)
- Self-Propelled Compactors with Dozer; Hyster 450, Cat 825 or similar
- Sheepfoot
- Small Tractor (with boom)
- Soil Stabilizer (P & H or equal)
- Timber Skidder (rubber-tired) or similar equipment
- Tractor-Drawn Scraper
- Tractor Operator
- Tractor-Mounted Compressor Drill Combination
- Trenching Machine Operator (over three (3) feet depth)
- Tri-Batch Paver
- Tunnel Badger or Tunnel Boring Machine Operator
- Tunnel Mole Boring Machine
- Vermeer T-600b Rock Cutter

Group 9

- Chicago Boom
- Combination Backhoe and Loader (up to and including 3/8 cu. yd.)
- Combination Mixer and Compressor (gunite)
- Heavy Duty Repairman and/or Welder
- Lull Hi-Lift (twenty (20) feet or over)
- Mucking Machine
- Sub-Grader (Gurries or other types)
- Tractor (with Boom) (D6 or larger)
- Track-Laying-Type Earthmoving Machine (single engine with tandem scrapers)

- Boom-Type Backfilling Machine
- Bridge Crane
- Cary-Lift or similar
- Chemical Grouting Machine
- Derricks (two (2) Group 10 Operators required when swing engine remote from hoist)
- Derrick Barges (except excavation work)
- Euclid Loader and similar types
- Heavy Duty Rotary Drill Rigs
- Lift-Slab (Vagtborg and similar types)

- Loader (over two and one-half (2 1/2 cu. yds. up to and including four (4) cu. yds.)
- Locomotive (over one hundred (100) tons, single or multiple units)
- Multiple-Engine Earthmoving Machines (Euclid Dozers, etc.)
- Pre-Stress Wire Wrapping Machine
- Rubber-Tired Scraper, Self-Loading
- Single-Engine Scraper (over thirty-five (35) cu. yds.)
- Shuttle Car (Reclaim Station)
- Train Loading Station
- Trenching Machine multi-engine with sloping attachments (Jefco or similar)
- Vacuum Cooling Plant
- Whirley Crane (up to and including twenty-five (25) tons)

Group 10A

- Backhoe-Hydraulic (up to and including one (1) cu. yd.)
- Backhoe (up to and including one (1) cu. yd.) (Cable)
- CMI Dual Lane Auto-Grader SP30 or similar type
- Cranes (not over twenty-five (25) tons) (hammerhead and gantry)
- Finish Blade
- Gradalls (up to and including one (1) cu. yd.)
- Motor Patrol Operator
- Power Shovels, Clamshells, Draglines, Cranes (up to and including one (1) cu. yd.)
- Rubber-Tired Scraper, Self-Loading (twin engine)
- Self-Propelled Boom-Type Lifting Device, center mount (over 10 tons up to and including 25 tons)

- Automatic Asphalt or Concrete Slip-Form Paver
- Automatic Railroad Car Dumper
- Canal Trimmer
- Cary Lift, Campbell or similar type
- Cranes (over twenty-five (25) tons)
- Euclid Loader when controlled from the Pullcat
- Gradesetter, Grade Checker
- Highline Cableway Operator
- Loader (over four (4) cu. yds. up to and including twelve (12) cu. yds.)
- Multi-Engine Earthmoving Equipment (up to and including seventy-five (75) cu. yds. struck m.r.c.)
- Multi-Engine Scrapers (when used to Push Pull)
- Power Shovels, Clamshells, Draglines, Backhoes Gradalls (over one (1) cu. yd. and up to and including seven (7) cu. yds. m.r.c.)
- Self-Propelled Boom-Type Lifting Device (center mount) (over 25 tons m.r.c.)
- Self-Propelled Compactor (with multiple-propulsion power units)
- Single-Engine Rubber-Tired Earthmoving Machine, with Tandem Scraper
- Slip-Form Paver (concrete or asphalt)
- Tandem Cats and Scraper
- Tower Crane Mobile (including Rail Mount)
- Truck Mounted Hydraulic Crane when remote control equipped (over 10 tons up to and including 25 tons)
- Universal Liebher and Tower Cranes (and similar types)

- Wheel Excavator (up to and including seven hundred fifty (750) cu. yds. per hour)
- Whirley Cranes (over twenty-five (25) tons)

Group 11A

- Band Wagons (in conjunction with Wheel Excavators)
- Operator of Helicopter) when used in construction work)
- Loader (over twelve (12) cu. yds.)
- Multi-Engine Earthmoving Equipment (over seventy-five (75) cu. yds. "struck" m.r.c.)
- Power Shovels. Clamshells, Draglines, Backhoes, and Gradalls (over seven 7 cu. yds. m.r.c.)
- Remote-Controlled Earth Moving Equipment
- Wheel Excavator (over seven hundred fifty (750) cu. yds. per hour)

Group 11B

Holland Loader or similar or Loader (over 18 cu. yds.)

OPERATING ENGINEERS - Steel Fabricator & Erector

Group 1

- Cranes over 100 tons
- Derrick over 100 tons
- Self-Propelled Boom Type Lifting Devices over 100 tons

Group 2

- Cranes over 45 tons up to and including 100 tons
- Derrick, 100 tons and under
- Self-Propelled Boom Type Lifting Device, over 45 tons
- Tower Crane

Group 3

- Cranes, 45 tons and under
- Self-Propelled Boom Type Lifting Device, 45 tons and under

Group 4

- Chicago Boom
- Forklift, 10 tons and over
- Heavy Duty Repairman/Welder

Group 5

Boom Cat

OPERATING ENGINEER -PILEDRIVER

Group 1

- Derrick Barge Pedestal mounted over 100 tons
- Clamshells over 7 cu. yds.
- Self-Propelled Boom Type Lifting Device, over 100 tons
- Truck Crane or Crawler, land or barge mounted over 100 tons

- Derrick Barge Pedestal mounted 45 tons up to and including 100 tons
- Clamshells up to and including 7 cu. yds.
- Self-Propelled Boom Type Lifting Device over 45 tons
- Truck Crane or Crawler, land or barge mounted, over 45 tons up to and including 100 tons

Group 3

- Derrick Barge Pedestal mounted under 45 tons
- Self-Propelled Boom Type Lifting Device 45 tons and under
- Skid/Scow Piledriver, any tonnage
- Truck Crane or Crawler, land or barge mounted 45 tons and under

Group 4

- Assistant Operator in lieu of Assistant to Engineer
- Forklift, 10 tons and over
- Heavy Duty Repairman/Welder

Group 5

No current classification

Group 6

Deck Engineer

Group 7

No current classification

Group 8

- Deckhand
- Fireman

06/15/2022 Contract #3930 Page 77 of 82



State of Nevada Department of Business & Industry

Office of the Labor Commissioner

NV	Agencies	<u>Jobs</u>	

○ Search This Site ○ Search All Sites

ADA Assistance



2021-2022 Prevailing Wage Rate Amendment 1

Amendment 1

- AMENDMENT 1
- Classification Ironworker Zone Rate correction
- County All Regions
- Effective October 4, 2021

The following represents the amended wage rates.

ADD ZONE RATE

In addition to Iron Worker rates add the applicable amounts per DAY, calculated based on a road mile from the Reno or Las Vegas City Hall.

Zone 1- 60 - 75 Miles \$20.00 Zone 2- 75 - 100 Miles \$25.00 Zone 3- 100 miles and over \$75.00



State of Nevada Department of Business & Industry

Office of the Labor Commissioner

\mathbf{NV}^{gov}	Agencies	<u>Jobs</u>	

○ Search This Site ○ Search All Sites

ADA Assistance



2021-2022 Prevailing Wage Rate Amendment 1a

Amendment 1a

- AMENDMENT 1a
- Classification Ironworker Wage and Zone Rate combined
- County All Regions
- Effective October 11, 2021

The following represents the amended wage rates.

Craft: Ironworker (Union Rate)

Prevailing wage rates include the base rate as well as all applicable fringes

 Ironworker - Journeyman
 .79.90

 Ironworker - Foreman
 .81.20

 Ironworker - General Foreman
 .85.93

ADD ZONE RATE

In addition to Iron Worker rates add the applicable amounts per day, calculated based on a road mile from the Reno or Las Vegas City Hall.

Zone 1	60 – 75 miles	\$20.00
Zone 2	75 - 100 miles	\$25.00

Zone 3 100 miles and over \$75.00

ADD PREMIUM PAY

One and one half (1X) the regular straight time hourly rate shall be paid:

For the first two (2) hours worked in excess of eight (8) on a regular workday Monday-Friday

For the first eight (8) hours on Saturday

Double the regular straight time hourly rate shall be paid for all time:

For all hours worked over ten (10) hours in one day or shift.

For any hours worked on Sunday.

For all hours worked over eight (8) on Saturday

For all hours worked on Holidays

Shift Pay

- 1. 2nd shift add 6% of hourly wage
- 2. 3rd shift add 13% of hourly wage
- 3. Dedicated shift add 6% of hourly wage

RECOGNIZED HOLIDAYS

New Year's Day, President's Day, Memorial Day, Independence Day, Labor Day, Thanksgiving Day, Day after Thanksgiving Day, Christmas Day.



State of Nevada Department of Business & Industry

Office of the Labor Commissioner

NV^{gov}	<u>Agencies</u> <u>Jobs</u>	

○ Search This Site ○ Search All Sites

ADA Assistance



2021-2022 Prevailing Wage Rate Amendment 5

Amendment 5

- AMENDMENT 5
- Classification Mechanical Insulator ZONE RATE
- County Washoe County and Northern Nevada Rural Regions
- Effective November 12, 2021

The following represents the amended wage rates.

Craft: MECHANICAL INSULATOR ZONE PAY(Union Rate)

Prevailing wage rates include the base rate as well as all applicable fringes

ADD ZONE RATE

In addition to MECHANICAL INSULATOR rates add the applicable amounts per <u>DAY</u>, calculated based on a radius figured from Reno City Hall:

Zone 1	0 to 20 miles	\$11.00
Zone 2	21 to 40 miles	\$21.00
Zone 3	41 to 60 miles	\$31.00
Zone 4	Over 60 miles	\$85.00



State of Nevada Department of Business & Industry

Office of the Labor Commissioner

NV	<u>Agencies</u> <u>Jobs</u>	

○ Search This Site ○ Search All Sites

ADA Assistance



2021-2022 Prevailing Wage Rate Amendment 6

Amendment 6

- AMENDMENT 6
- Classification Laborer Recognized Holidays
- County Washoe County and Northern Nevada Rural Regions
- Effective November 23, 2021

The following represents the amended wage rates.

Craft: Laborer(Union Rate)

Prevailing wage rates include the base rate as well as all applicable fringes

RECOGNIZED HOLIDAYS

If any of these holidays fall on Sunday, the Monday following shall be considered a Holiday.

New Year's Day, President's Day, Memorial Day, Fourth of July, Labor Day, Admission Day, Thanksgiving Day, Day after Thanksgiving Day, Christmas Day.

CONTRACT FORM

CONTRACT #3930

This Contract, made and entered into this _	day of	_,, by and between the
State of Nevada Department of Transportation, here	einafter called the Departm	nent, and, of
,,,	_, hereinafter called the Co	ontractor.
Witnesseth: The Contractor agrees with the hereinafter mentioned and contained to be made a expressed in a bond bearing even date with these and will at its own proper cost and expense, do a substantial construction and completion, and to the system of the State of Nevada, being in the County MP WA 17.05 to MP WA 17.90, to mill and fill, her and particular, with the Department's Standard Spelans, Project Special Provisions, and Project Incompliance with the terms of this Contract.	and performed by the Depart e presents, and hereunto a all the work and furnish all e satisfaction of the Depart of Washoe, on SR 659, Freinafter called the Project ecifications for Road and I	artment, and under the conditions innexed, that the Contractor shall the materials necessary for the tment, of a portion of the highway Route Section SR659-1, Mileposts, in strict conformity, in every part Bridge Construction 2014, Project
And the Contractor hereby further agrees to Contract #3930, Total Proposal Amount: made a part of this Contract, as full compensation for in strict accordance with the plans, special provisatisfaction of the Engineer and in the manner and	(\$) or furnishing all materials and specifications) hereto annexed and thereby nd labor, and the doing of all work, hereinbefore mentioned, to the

The Department hereby promises and agrees with the Contractor, to employ, and does hereby employ, the Contractor to provide the materials and do the work according to the terms and conditions herein contained and referred to, for the prices aforesaid, and hereby contracts to pay the same at the time, in the manner, and upon the conditions set forth herein; and the parties themselves, their heirs, executors, administrators, successors, and assigns, do hereby agree to the full performance of the covenants herein contained. The Contractor further agrees that no moneys payable under this Contract shall be assigned by power of attorney, or otherwise, except upon the written consent of the Department.

In the event that a Bidder's Preference was applied to the Contractor's Proposal and Bidder's Preference contributed to the Contractor being awarded the Contract, pursuant to subsection 2 of NRS 338.1389, subsection 2 of NRS 338.147, subsection 3 of NRS 338.1693, subsection 3 of NRS 338.1727 or subsection 2 of NRS 408.3886 a contractor must submit to the Department a signed affidavit which certifies that, for the duration of the project, collectively, and not on any specific day:

- (a) At least 50 percent of the workers employed on the project, including, without limitation, any employees of the Contractor and of any subcontractor engaged on the project, will hold a valid driver's license or identification card issued by the Department of Motor Vehicles of the State of Nevada;
- (b) All vehicles used primarily for the project will be:
 - 1. Registered and partially apportioned to Nevada pursuant to the International Registration Plan, as adopted by the Department of Motor Vehicles pursuant to NRS 706.826; or
 - 2. Registered in this State.
- (c) The Contractor and any subcontractor engaged on the project will maintain and make available for inspection within this State his or her records concerning payroll relating to the project.

Contractor agrees that failure to comply with any requirement of paragraphs (a) to (c), inclusive, above at any time during the entire duration of the Project is a material breach of this Contract and entitles the Department to liquidated damages against the party responsible for a failure to comply with a requirement of paragraphs (a) to (c), inclusive above. If a party to the Contract causes a material breach of contract between the Contractor and the Department as a result of a failure to comply with paragraphs (a) to (c), inclusive, above, the party is liable to the Department for liquidated damages in the amount of one percent (1%) of the cost of the largest contract to which he or she is a party. The Department may recover this amount directly against the party that causes the material breach, and no other party is liable to the Department for liquidated damages. These damages are not intended as a penalty. Damages are difficult to ascertain, and the Parties agree that this amount is a reasonable estimate of presumed actual damages. Contractor must provide in any contract between Contractor and any subcontractor for the apportionment of liquidated damages assessed pursuant to this section if a person other than Contractor was responsible for the breach of this Contract for the Project caused by a failure to comply with a requirement of paragraphs (a) to (c), inclusive, above. The apportionment of liquidated damages must be in proportion to the responsibility of each party for the breach.

During the performance of this contract, the contractor, for itself, its assignees and successors in interest agrees as follows:

- (1) Compliance with Regulations: The Contractor shall comply with the Regulation relative to nondiscrimination in federally-assisted programs of the Department of Transportation (hereinafter, "DOT") Title 49, Code of Federal Regulations, Part 21, and the Federal Highway Administration (hereinafter "FHWA") Title 23, Code of Federal Regulations, Part 200 as they may be amended from time to time, (hereinafter referred to as the Regulations), which are herein incorporated by reference and made a part of this contract.
- (2) **Nondiscrimination:** The Contractor, with regard to the work performed by it during the contract, shall not discriminate on the basis of race, color, religion, sex, sexual orientation, gender identity or expression, age, disability, or national origin, and low- income status in the selection and retention of subcontractors, including procurements of materials and leases of equipment. The Contractor shall not participate either directly or indirectly in the discrimination prohibited by 49 CFR, section 21.5 of the Regulations, including employment practices when the contract covers a program set forth in Appendix B of the Regulations.
- (3) Solicitations for Subcontractors, Including Procurements of Materials and Equipment: In all solicitations either by competitive bidding or negotiation made by the Contractor for work to be performed under a subcontract, including procurements of materials or leases of equipment, each potential subcontractor or supplier shall be notified by the Contractor of the Contractor's obligations under this contract and the Regulations relative to nondiscrimination on basis of race, color, religion, sex, sexual orientation, gender identity or expression, age, disability, or national origin and low income status.
- (4) Information and Reports: The Contractor shall provide all information and reports required by the Regulations or directives issued pursuant thereto, and shall permit access to its books, records, accounts, other sources of information, and its facilities as may be determined by the Nevada Department of Transportation (hereinafter, "NDOT") or the FHWA to be pertinent to ascertain compliance with such Regulations, orders and instructions. Where any information required of a Contractor is in the exclusive possession of another who fails or refuses to furnish this information the Contractor shall so certify to the NDOT, or the FHWA as appropriate, and shall set forth what efforts it has made to obtain the information.
- (5) **Sanctions for Noncompliance:** In the event of the Contractor's noncompliance with the nondiscrimination provisions of this contract, the NDOT shall impose such contract sanctions as it or the FHWA may determine to be appropriate, including, but not limited to:
 - a. withholding of payments to the Contractor under the contract until the Contractor complies, and/or
 - b. cancellation, termination or suspension of the contract, in whole or in part.

(6) **Incorporation of Provisions:** The Contractor shall include the provisions of paragraphs (1) through (6) in every subcontract, including procurements of materials and leases of equipment, unless exempt by the Regulations, or directives issued pursuant thereto.

It is further agreed, by and between the parties hereto, that should there be any conflict between the terms of this Contract and the Proposal of the Contractor, then this Contract shall control, and nothing herein shall be considered an acceptance of the terms of such Proposal conflicting therewith.

And the Contractor hereby further agrees that the payment of the final amount due under this Contract shall release the State of Nevada and the Department of Transportation from any and all claims or liability on account of work performed under this Contract other than such claims, if any, as may be specifically excepted by the Contractor in writing at the time final payment is made.

In Witness Whereof, each party to the presents have hereunto caused this Contract to be executed by a duly authorized representative as of the year and date first above written.

Attested:	STATE OF NEVADA Through the Department of Transportation
Director, Department of Transportation	Chairman, Board of Directors, Department of Transportation
	Dated:
Approved as to Form and Legality:	
	Ву:
Deputy Attorney General, Chief Counsel	
	Name and Title

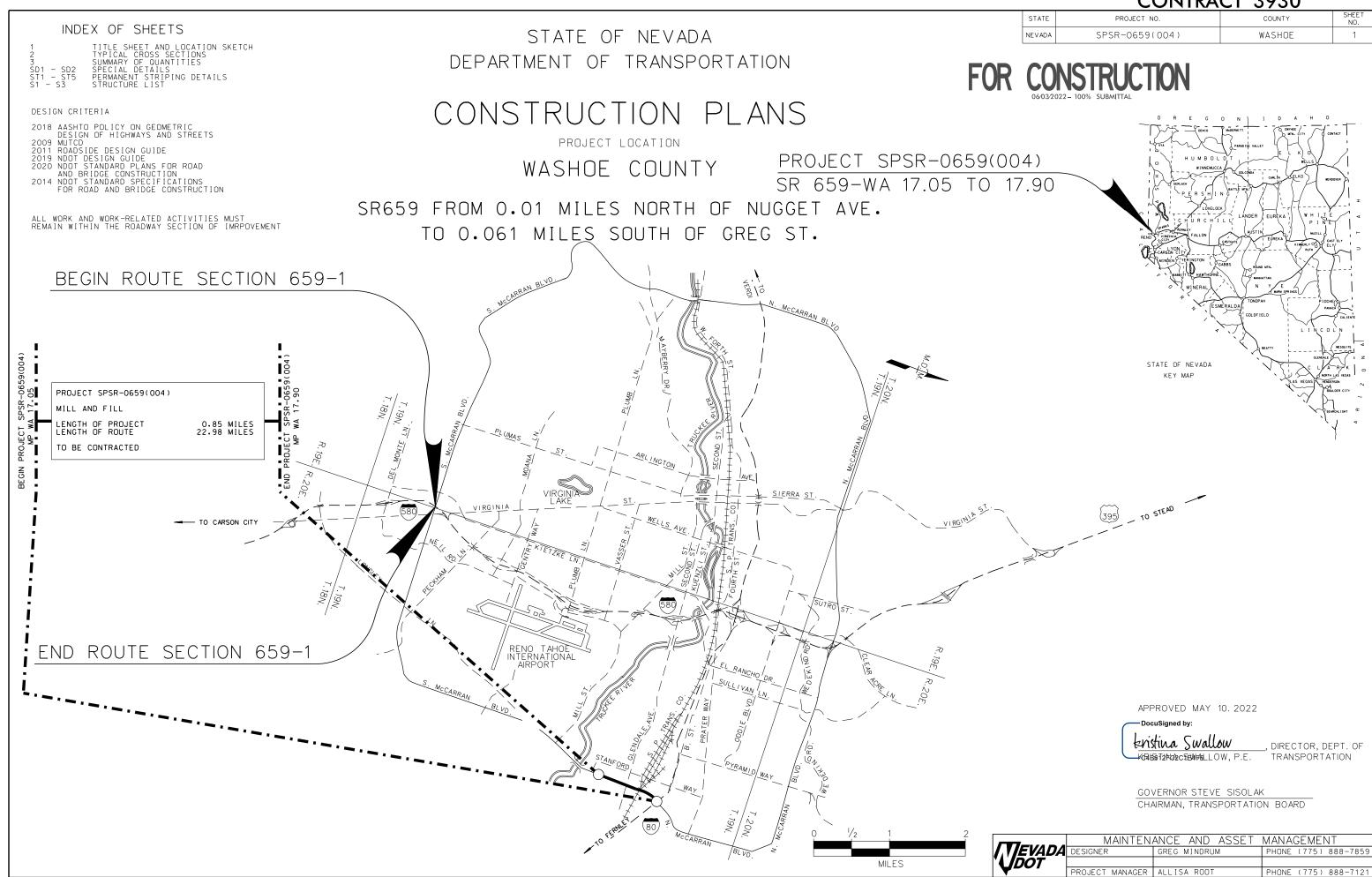
PERFORMANCE BOND

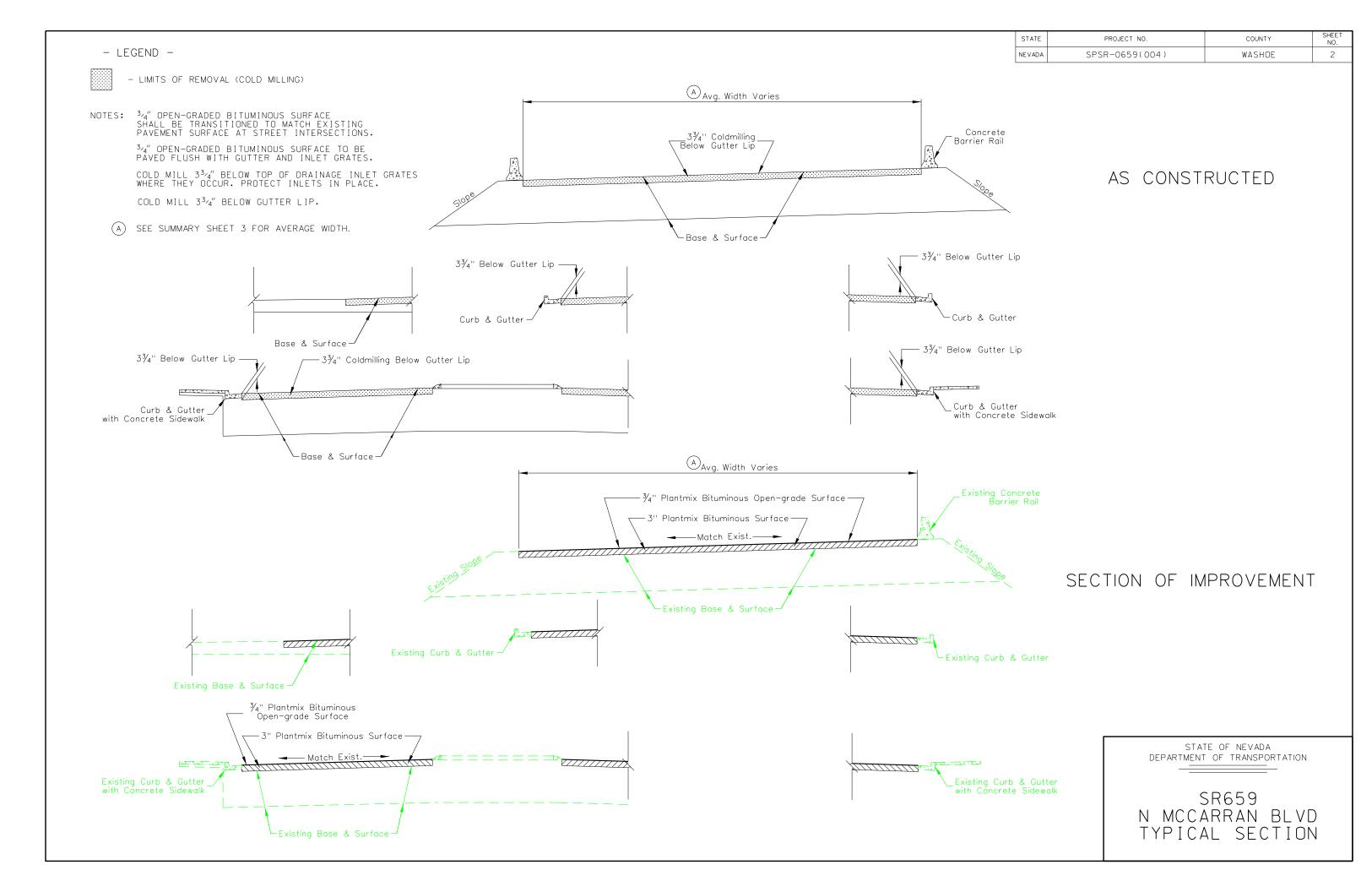
Whereas, the Nevada Department of Transportation, herein	after designated as "NDOT", has awarded to, "PRINCIPAL", Contract #3930 dated for the following
work: Construction of a portion of the State Route Highway Syste	em in Washoe County, on SR 659, to mill and fill; and
Whereas, PRINCIPAL is required under the terms of said Con Contract;	tract and by law to furnish a Bond for the performance of said
Now therefore, we PRINCIPAL, and	
(Surety Company Name	e and Primary Address)
hereinafter designated "SURETY", are held and firmly bound used lawful money of the United States, being not less than one hundred the payment of which sum well and truly to be made, we bind of jointly and severally, firmly by these presents.	red percent (100%) of the estimated contract cost of the work, for
THE CONDITION OF THIS OBLIGATION IS SUCH, that if the successors, or assigns, shall in all things stand to and abide by conditions, and agreements in the Contract and any alterations performed at the time and in the manner therein specified, and in indemnify and save harmless NDOT, its officers and agents, as t Otherwise, it shall be and remain in full force and virtue.	y, and well and truly keep and faithfully perform the covenants, made as therein provided, on PRINCIPAL's part to be kept and all respects according to their true intent and meaning; and shall
SURETY, for value received, hereby stipulates and agrees that n Contract, or to the work to be performed thereunder, shall in any notice of any such change, extension of time, alteration or addition	
And SURETY, for value received, hereby stipulates and agrees, work mentioned and described in said Contract, pursuant to the Principal fails or neglects to so perform and fully complete said wfull completion within twenty (20) days after notice thereof from I in accordance with the plans and specifications.	e terms, conditions and covenants thereof, if for any cause, said work; the said SURETY further agrees to commence said work to
And SURETY, for value received, further stipulates and agrees tenforcement of the Contract or this Bond, the same shall be paid	
The Surety Company hereby certifies that it is duly authorized by Insurance to conduct business in the State of Nevada.	certificate of authority issued by the State of Nevada Division of
Ву:	By:
Attorney in Fact (on file with the NV Division of Insurance)	Signature on behalf of Principal
Name: Date:	Name and Title:
	Name of Resident Agent
	Resident Agent Street Address
	Resident Agent City and State
NOTE TO SURETY ON BOND: Certificates of authority for Attorneys in Fa Commissioner of the State of Nevada.	
Bond No(s):	Approval of Bond
	Deputy Attorney General of the State of Nevada Date

PAYMENT BOND

Whereas, the Nevada Department of Transportation, herein	after designated as "NDOT", has awarded to, "PRINCIPAL", Contract #3930 dated for the following
work: Construction of a portion of the State Route Highway Syste	
Whereas, PRINCIPAL is required under the terms of said Contract Contract;	t and by law to furnish a Bond for labor and materials used in said
Now therefore, we PRINCIPAL, and	
(Surety Company Name	e and Primary Address)
hereinafter designated "SURETY", are held and firmly bound u lawful money of the United States, being not less than one hundr the payment of which sum well and truly to be made, we bind o jointly and severally, firmly by these presents.	ed percent (100%) of the estimated contract cost of the work, for
THE CONDITION OF THIS OBLIGATION IS SUCH, that if the successors, or assigns, shall in all things stand to and abide by conditions, and agreements in the Contract and any alterations performed at the time and in the manner therein specified, and in indemnify and save harmless NDOT, its officers and agents, as to Otherwise, it shall be and remain in full force and virtue.	y, and well and truly keep and faithfully perform the covenants, made as therein provided, on PRINCIPAL's part to be kept and all respects according to their true intent and meaning; and shall
SURETY, for value received, hereby stipulates and agrees that n Contract, or to the work to be performed thereunder, shall in any notice of any such change, extension of time, alteration or additional contracts of the contract of the cont	
And SURETY, for value received, hereby stipulates and agrees, work mentioned and described in said Contract, pursuant to the Principal fails or neglects to so perform and fully complete said w full completion within twenty (20) days after notice thereof from I in accordance with the plans and specifications.	terms, conditions and covenants thereof, if for any cause, said york; the said SURETY further agrees to commence said work to
And SURETY, for value received, further stipulates and agrees t enforcement of the Contract or this Bond, the same shall be paid	
The Surety Company hereby certifies that it is duly authorized by Insurance to conduct business in the State of Nevada.	certificate of authority issued by the State of Nevada Division of
Attorney in Fact (on file with the NV Division of Insurance)	Signature on behalf of Principal
Name: Date:	Name and Title:
	Name of Resident Agent
	Resident Agent Street Address
	Resident Agent City and State
NOTE TO SURETY ON BOND: Certificates of authority for Attorneys in FacCommissioner of the State of Nevada.	ct must be on file with the Department of Transportation and the Insurance
Bond No(s):	Approval of Bond
	Deputy Attorney General of the State of Nevada Date

CONTRACT 3930





SUMMARY OF BASE AND SURFACE QUANTITIES

NOTE: QUANTITIES SHOWN IN THE SUMMARIES FOR SURFACE MATERIALS ARE THEORECTICAL AND USED FOR ESTIMATING PURPOSES ONLY. ACTUAL SPREADS SHALL BE VARIED AS REQUIRED TO OBTAIN THE DEPTH OF THE VARIOUS COURSES SHOWN ON THE TYPICAL SECTIONS.

STATE	PROJECT NO.	COUNTY	SHEET NO.
NEVADA	SPSR-0659(004)	WASHOE	3

LOCATION	AREA	AVERAGE WIDTH	PLAN	TMIX DENSE GRADE S TYPE 2 (WET)	SURFACE	PLANTI	IIX OPEN GRADE SURF (3/8-INCH) (WET)	FACE	COLD MILLING	MISC COLD MILLING (5% OF COLD MILLING)
				AREA	UNIT		AREA	UNIT	AREA	AREA
	FT²	FT	YD²	DEPTH (INCHES)	TONS	YD²	DEPTH (INCHES)	TONS	YD²	YD²
SR 659 McCarran Blvd.										
MILL & FILL										
ST1 - frm Nugget	105,775.69	103.00	11753	3.0	1917	11753	0.75	451	11753	
MP WA 17.23 to MP WA 17.28					Structure E	xception Area	_			
ST2 - btwn Nugget and Glendale	108,378.95	114.00	12042	3.0	1964	12042	0.75	462	12042	
ST3 - Glendale	109,622.56	111.00	12180	3.0	1987	12180	0.75	467	12180	
ST4 - Kresge	123,295.67	109.00	13700	3.0	2235	13700	0.75	526	13700	
ST5 - Greg	64,734.10	109.00	7193	3.0	1174	7193	0.75	276	7193	
SHOULDER DIKE - TYPE B (See Standard Plan RB-7)	LINFT	DEPTH								
ST5 - Greg - Repair Section	16.00	3.75			0.50					
SR 659 TOTA	LS		56867		9278			2182	56867	2843

SUMMARY OF MILLINGS		
	UNIT	
	TONS	
TOTAL MILLINGS GENERATED	11847	
CONTRACTOR RAP @ 15%	1719	
MILLINGS TO BE DISPOSED BY CONTRACTOR	10128	

THEORETICAL APPLICATION OF SURFACING MATERIALS		
ASPHALT CEMENT, GRADE PG64-28NV or PG64-28NVTR (TYPE 2) (DENSE GRADE) ASPHALT CEMENT, GRADE PG64-28NV or PG64-28NVTR (3/8" SIZE) (OPEN GRADE)	6.00 7.50	% %
MINERAL FILLER	1.50	%
SPECIFIC GRAVITY	2.65	
EMULSIFIED ASPHALT Type SS1-H (Diluted) Tack Cold Milled Surface Tack Plantmix Surface Existing Tack Open Grade	0.10 0.06 0.07	gal/yd² gal/yd² gal/yd²
SAND BLOTTER	8.00	lb/yd²
AGGREGATE BASE UNIT WEIGHT	138.50	lb/ft³
DENSE-GRADED PLANTMIX WET WEIGHT OPEN-GRADED PLANTMIX WET WEIGHT	1.957 1.840	ton/yd³ ton/yd³
COLD MILLINGS UNIT WEIGHT - (COMPACTED TO BE USED AS SHOULDERING MATERIAL) COLD MILLINGS UNIT WEIGHT (COLD MILLED MATERIAL TO BE STOCKPILED) IN-PLACE PLANTMIX MATERIAL, PRIOR TO MILLING	1.69 1.50 2.00	ton/yd ³ ton/yd ³ ton/yd ³

ASPHALT CEMENT AND MINERAL FILLER QUANTITIES (FOR INFORMATIONAL PURPOSES ONLY)	PG64-28NV TONS	MINERAL FILLER TONS
DENSE GRADE - TYPE 2:	518	8
OPEN-GRADE:	122	2
USE TOTAL:	640	10

- LEGEND -

. . . .

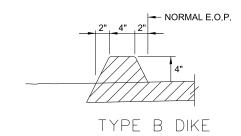
- CLASS AA CONCRETE

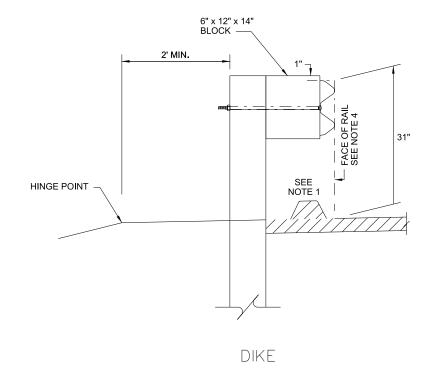


- PLANTMIX BITUMINOUS, DENSE-GRADE

NOTES:

- When dike or curb is placed under Midwest Guardrail System, the maximum height of the dike or curb shall be 6-inches. Mountable dike or curb should not be used.
- 2. Fill and compact with shouldering material to top back of curb as directed by the Engineer.
- 3. 12-inch blockouts must be used for these applications. 8-inch blockouts are not allowed.
- 4. Dike or curb must be kept behind the face of rail.



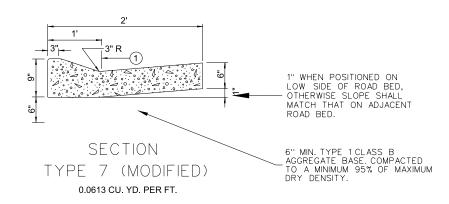


NOTES:

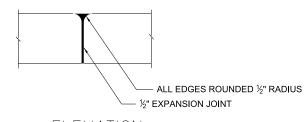
- When distance between back of curb on islands is 4-feet or less, use 4-inches of class A or AA concrete island paving and 2-inches of aggregate base.
- 2. Concrete shall be class A or AA.
- 3. Concrete unit volume for information only.

LEGEND:

1 - THIS LINE SHOULD BE USED TO DIMENSION OFFSETS



BID ITEM	UNIT	DESCRIPTION	QUANTITY
3020140	CUYD	TYPE 1 CLASS B AGG. BASE	15.0



ELEVATION

TYPICAL EXPANSION JOINT DETAIL

STATE	PROJECT NO.	COUNTY	SHEET NO.
NEVADA	SPSR-0659(004)	WASHOE	SD1

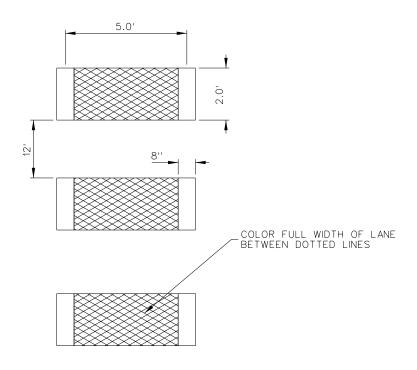
- LEGEND -



- GREEN PAINT

NOTES:

- GREEN COLORING MEETING THE CROMATICITY COORDINATED IN THE FHWA MEMO, "INTERIM APPROVAL FOR OPTIONAL USE OF GREEN COLORED PAVEMENT FOR BIKE LANES".
- GREEN PAINT TO BE PAID FOR AS THERMOPLASTIC PAVEMENT MARKING (VARIES).





8" DOTTED WHITE BIKE LINE (BIKE CONFLICT ZONE)

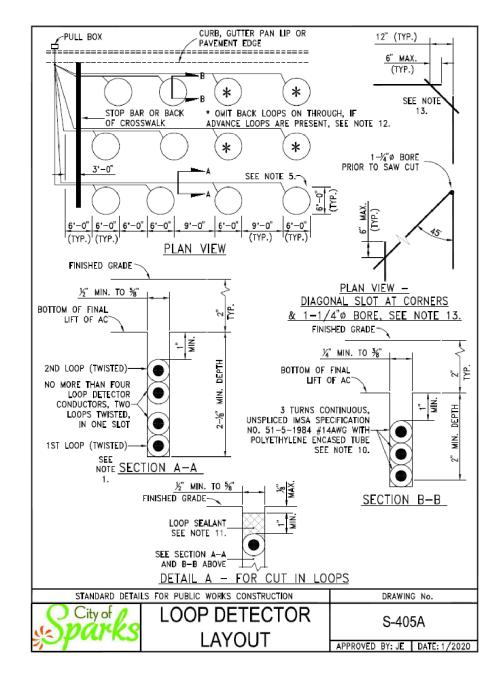
STATE OF NEVADA DEPARTMENT OF TRANSPORTATION

SR 659 SPECIAL DETAILS

NOTES:

CITY OF SPARKS DETAILS PROVIDED BY THE CITY OF SPARKS, WHICH IS SOLELY RESPONSIBLE FOR THE CONTENT.

DETAILS PROVIDED FOR INFORMATION ONLY, CONTRACTOR TO COORDINATE CONSTRUCTION OF DETECTOR LOOPS WITH CITY OF SPARKS. (SEE SECTION 107.17 OF SPECIFICATIONS)




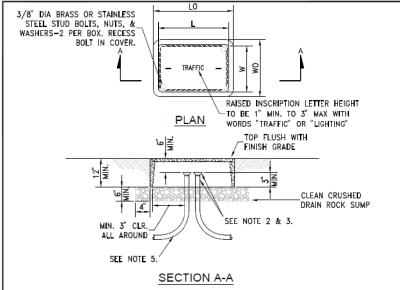
NOTES:

- WHERE NEW PAVEMENT SURFACES ARE PLACED, ALL TRAFFIC SIGNAL LOOP DETECTORS SHALL BE INSTALLED PRIOR TO THE PLACEMENT OF THE FINAL "TOP" LIFT OF THE PLANTMIX BITUMINOUS PAVEMENT MATERIAL. PLACEMENT OF SLURRY SEAL DOES NOT NEGATE THIS REQUIREMENT.
- 2. SLOTS SHALL BE WASHED, BLOWN OUT AND THOROUGHLY DRIED BEFORE INSTALLING LOOP CONDUCTORS.
- 3. THE ADDITIONAL LENGTH OF EACH CONDUCTOR FOR EACH LOOP SHALL BE TWISTED TOGETHER INTO A PAIR (AT LEAST TWO TURNS PER FOOT) BEFORE BEING PLACED IN THE SLOT AND CONDUIT TO TERMINATION PULL
- 4. LOOPS SHALL BE CENTERED IN LANES.
- 5. LEFT TURN LOOP FARTHEST FROM FROM STOP BAR SHALL BE ON DEDICATED CHANNEL.
- WHERE LOOPS ARE TO BE OVERLAID WITH ASPHALT, THE LOOP SEALANT SHALL COMPLY WITH THE CITY OF SPARKS SIGNAL SPECIFICATIONS LOCATED ON CITY OF SPARKS TRAFFIC ENGINEERING PAGE.
- 7. DISTANCE BETWEEN SIDE OF LOOP AND A LEAD-IN SAW CUT FROM ADJACENT DETECTORS SHALL BE TWO FEET MINIMUM. DISTANCE BETWEEN LEAD-IN SAW CUTS SHALL BE SIX INCHES MINIMUM. DISTANCE BETWEEN LEAD-IN SAW CUTS SHALL BE TWELVE INCHES FROM ANY CURB, GUTTER PAN LIP OR PAVEMENT EDGE.
- 8. ALL WIRES SHALL BE IDENTIFIED IN PULL BOXES, WITH LOOP WIRES AS FOLLOWS: BLUE TAPE INDICATES
 LEFT TURN LANE LOOPS WITH ONE BAND IDENTIFYING LOOP ONE, TWO BANDS LOOP TWO, ETC. WHITE TAPE
 INDICATES THROUGH LANE LOOPS AND RED TAPE INDICATES RIGHT TURN LANES. IF THERE ARE TWO LEFT TURN LANES, YELLOW TAPE INDICATES THE LANE CLOSEST TO THE CENTER LANE OF THE STREET.
- ALL INDUCTIVE LOOPS ON A GIVEN CHANNEL SHALL BE CONNECTED IN SERIES. NO MORE THAN ONE LEAD IN CABLE SHALL BE CONNECTED TO A CABINET CHANNEL TERMINATION. NO MORE THAN SIX INDIVIDUAL LOOPS ARE TO BE CONNECTED TO ONE CHANNEL.
- 10. FOR LOOP LEAD IN CABLES GREATER THAN 500 FEET, LOOP IN LENGTH SHALL BE INSTALLED WITH FOUR (4) TURNS INSTEAD OF THREE (3).
- 11. LOOPS CUT INTO THE STREET SURFACE SHALL BE SEALED IN COMPLIANCE WITH THE CITY OF SPARKS SIGNAL SPECIFICATIONS LOCATED ON THE CITY OF SPARKS TRAFFIC ENGINEERING PAGE
- 12. LISTED BELOW ARE THE MINIMUM DISTANCES FOR ADVANCE LOOP DETECTOR PLACEMENT AS A FUNCTION OF POSTED SPEED LIMITS, MEASURED FROM THE STOP BAR TO THE REAR OF THE LOOP. SEE TABLE BELOW.
- 13. 6 FOOT SQUARE LOOPS MAY BE SUBSTITUTED UPON APPROVAL BY CITY ENGINEER FOR ROUND LOOPS.

SEE NOTE 12	
SPEED LIMIT (MPH)	DISTANCE (FEET)
25	150
30	200
35	255
40	285
45	330
50	355
55	390

STANDARD DETAILS FOR PUBLIC WORKS CONSTRUCTION DRAWING No. **NOTES - LOOP** City of // S-405B DETECTOR LAYOUT APPROVED BY: JE | DATE: 1/2020





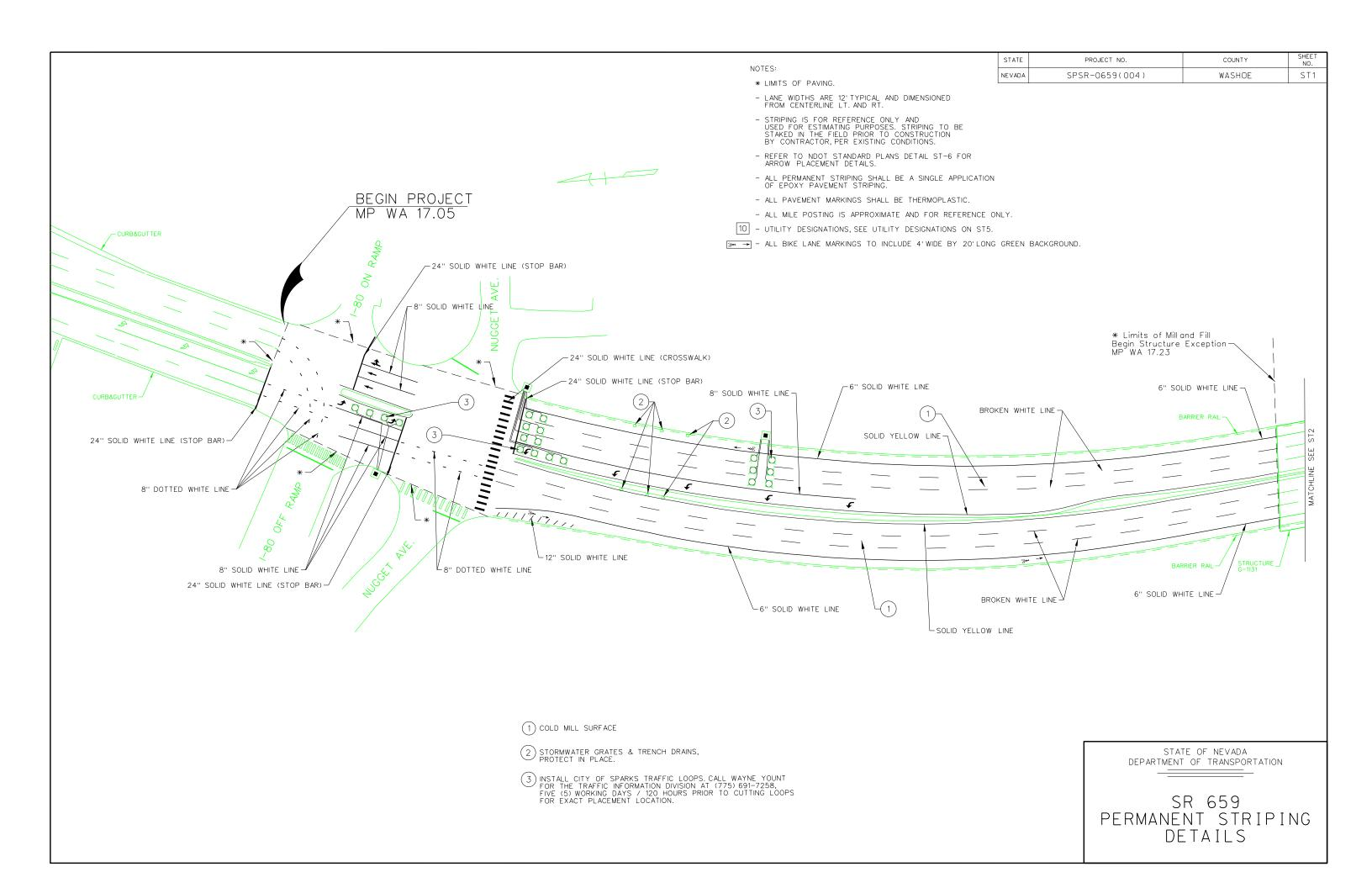
PULL BOX MINIMUM DIMENSION TABLE				
CONCRE	TE BOX	COVER (PCC	ONLY)	
LO	WO	L	W	
20"	14"	15-3/8"	10-1/4"	
28"	18"	23-1/4"	13-3/4"	
	CONCRE LO 20"	CONCRETE BOX LO WO 20" 14"	CONCRETE BOX COVER (PCC LO WO L 20" 14" 15-3/8"	

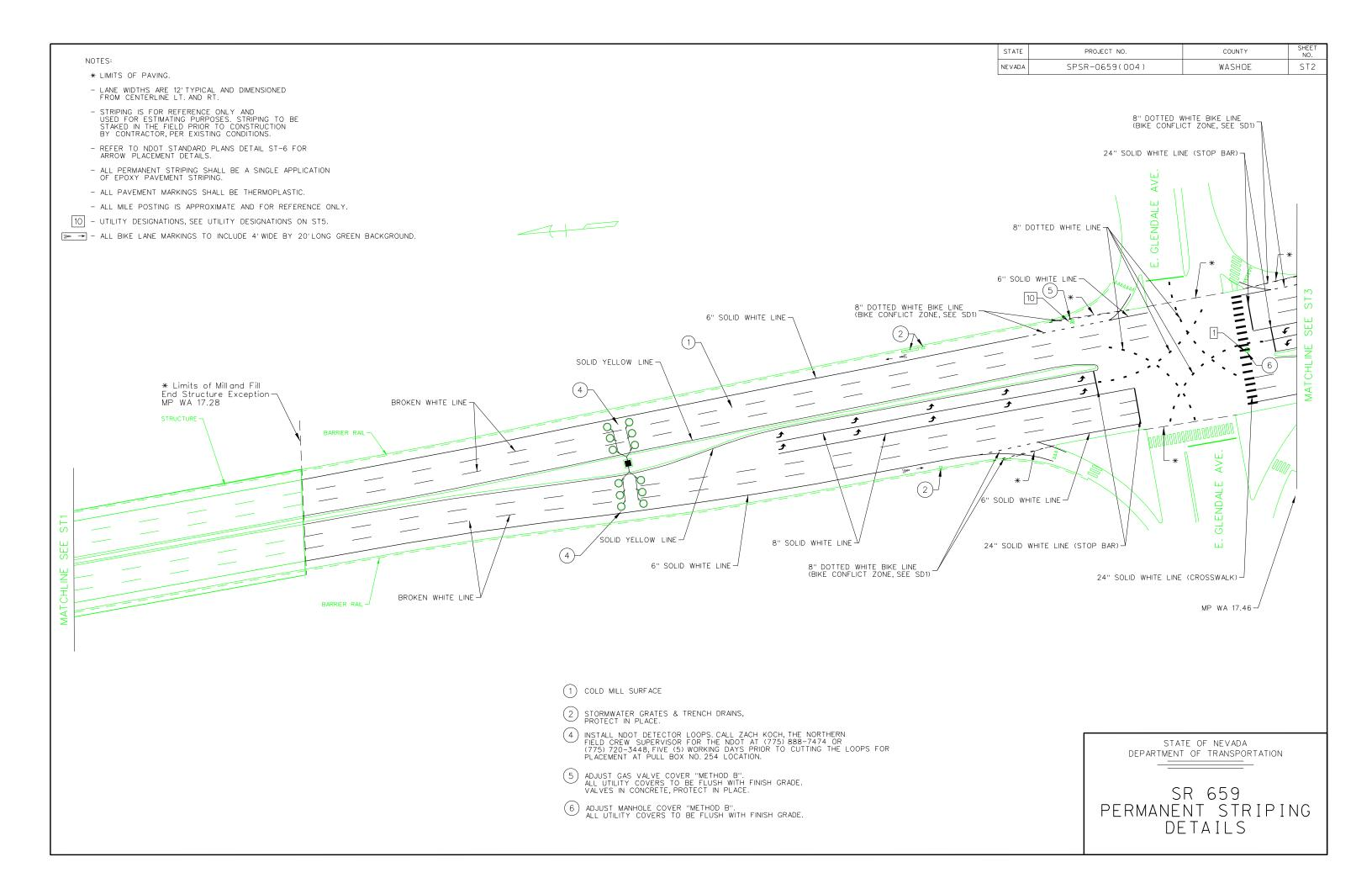
- . No. 5 PULL BOX SHALL BE USED AT LOCATION WHERE CONDUIT RUNS CONTAIN TRAFFIC SIGNAL CABLE OR CARRY POWER. No. 3-1/2 SHALL ONLY BE USED AS APPROVED BY CITY OF SPARKS TRAFFIC
- 2. ALL CONDUIT TERMINATIONS SHALL HAVE A "BELL END" INSTALLATION AND BE SEALED WITH CONDUIT SEALER AFTER WIRE INSTALLATION.
- 3. ALL EXPOSED CONDUIT SHALL BE RIGID PVC SCHEDULE 80, AND SHALL EXTEND TO A MINIMUM DEPTH
- 4. BOX EXTENSIONS SHALL NOT BE USED UNLESS APPROVED BY CITY OF SPARKS TRAFFIC ENGINEER.
- 5. CONDUIT ENDS SHALL NOT TERMINATE WITHIN A SWEEP SECTION. 6. ALL LIDS SHALL BE GROUNDED.

STANDARD DETAI	LS FOR PUBLIC WORKS CONSTRUCTION	DRAWIN	G No.
City of	STANDARD	S-40	7G
<i>Sparks</i>	PULL BOX	APPROVED BY: JE	DATE: 1/2020

STATE OF NEVADA DEPARTMENT OF TRANSPORTATION

SR 659 SPECIAL DETAILS





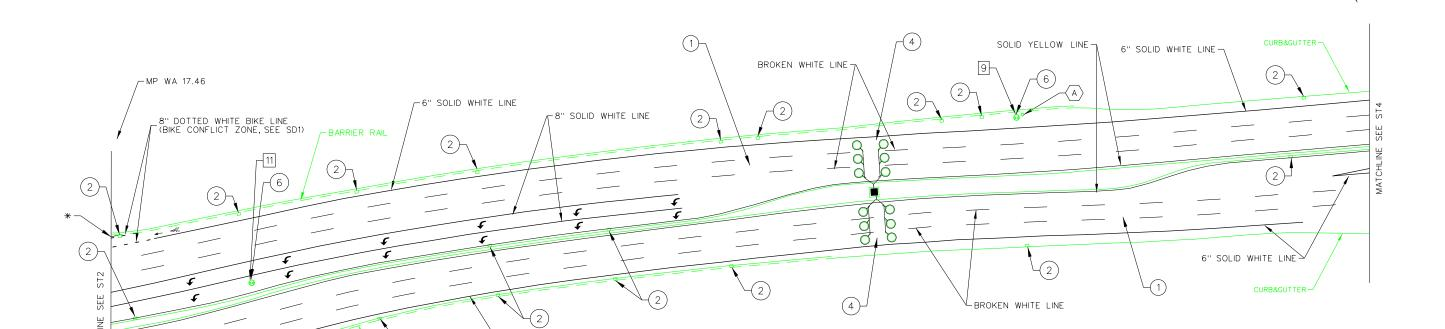
NOTES:

- * LIMITS OF PAVING.
- LANE WIDTHS ARE 12'TYPICAL AND DIMENSIONED FROM CENTERLINE LT. AND RT.
- STRIPING IS FOR REFERENCE ONLY AND USED FOR ESTIMATING PURPOSES, STRIPING TO BE STAKED IN THE FIELD PRIOR TO CONSTRUCTION BY THE CONTRACTOR, PER EXISTING CONDITIONS.
- REFER TO NDOT STANDARD PLANS DETAIL ST-6 FOR ARROW PLACEMENT DETAILS.
- ALL PERMANENT STRIPING SHALL BE A SINGLE APPLICATION OF EPOXY PAVEMENT STRIPING.
- ALL PAVEMENT MARKINGS SHALL BE THERMOPLASTIC.
- ALL MILE POSTING IS APPROXIMATE AND FOR REFERENCE ONLY.
- 10 UTILITY DESIGNATIONS, SEE UTILITY DESIGNATIONS ON ST5.

> - ALL BIKE LANE MARKINGS TO INCLUDE 4' WIDE BY 20' LONG GREEN BACKGROUND.



MP WA 17.66 -



1) COLD MILL SURFACE

-6" SOLID WHITE LINE

-BARRIER RAIL

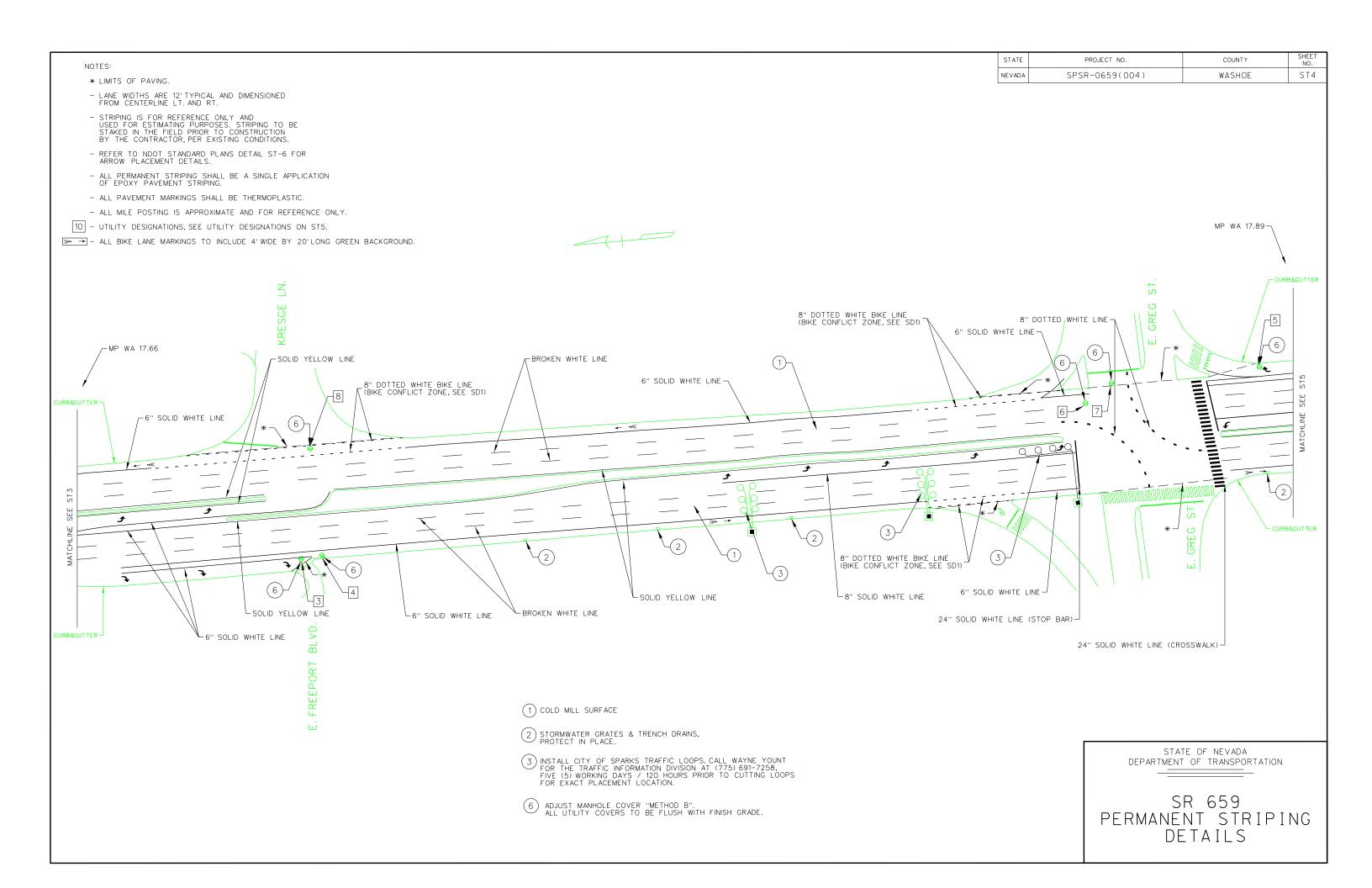
8" DOTTED WHITE BIKE LINE (BIKE CONFLICT ZONE, SEE SD1)

-6" SOLID WHITE LINE

- 2 STORMWATER GRATES & TRENCH DRAINS, PROTECT IN PLACE.
- 4 INSTALL NDOT DETECTOR LOOPS. CALL ZACH KOCH, THE NORTHERN FIELD CREW SUPERVISOR FOR THE NDOT AT (775) 888-7474 OR (775) 720-3448, FIVE (5) WORKING DAYS PRIOR TO CUTTING THE LOOPS FOR PLACEMENT AT PULL BOX NO. 255 LOCATION.
- 6 ADJUST MANHOLE COVER "METHOD B". ALL UTILITY COVERS TO BE FLUSH WITH FINISH GRADE.
- ig(A ig) concrete plug remove at no direct payment.

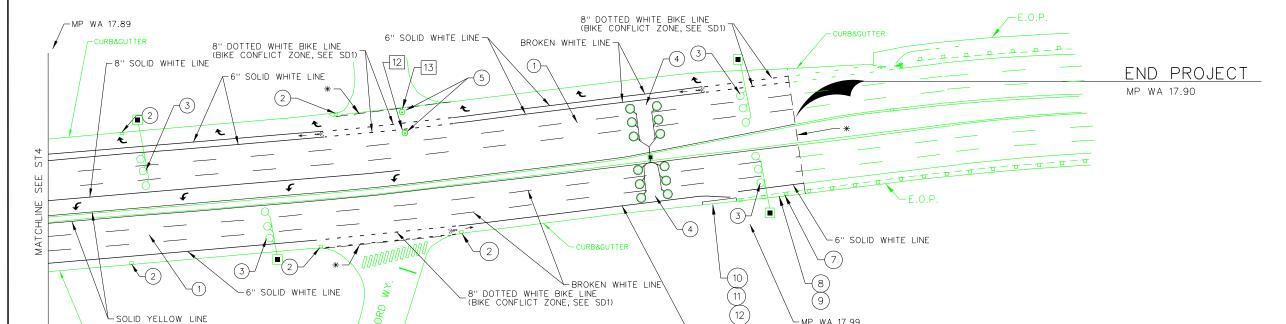
STATE OF NEVADA DEPARTMENT OF TRANSPORTATION

SR 659 PERMANENT STRIPING DETAILS



NOTES:

- * LIMITS OF PAVING.
- LANE WIDTHS ARE 12' TYPICAL AND DIMENSIONED FROM CENTERLINE LT. AND RT.
- STRIPING IS FOR REFERENCE ONLY AND USED FOR ESTIMATING PURPOSES, STRIPING TO BE STAKED IN THE FIELD PRIOR TO CONSTRUCTION BY THE CONTRACTOR, PER EXISTING CONDITIONS.
- REFER TO NDOT STANDARD PLANS DETAIL ST-6 FOR ARROW PLACEMENT DETAILS.
- ALL PERMANENT STRIPING SHALL BE A SINGLE APPLICATION OF EPOXY PAVEMENT STRIPING.
- ALL PAVEMENT MARKINGS SHALL BE THERMOPLASTIC.
- ALL MILE POSTING IS APPROXIMATE AND FOR REFERENCE ONLY.
- 10 UTILITY DESIGNATIONS, SEE UTILITY DESIGNATIONS ON ST5.
- 🧫 → ALL BIKE LANE MARKINGS TO INCLUDE 4'WIDE BY 20'LONG GREEN BACKGROUND.



-6" SOLID WHITE LINE

(1)(COLD	MILL	SURFACE

- 2 STORMWATER GRATES & TRENCH DRAINS, PROTECT IN PLACE.
- 3 INSTALL CITY OF SPARKS TRAFFIC LOOPS. CALL WAYNE YOUNT FOR THE TRAFFIC INFORMATION DIVISION AT (775) 691-7258, FIVE (5) WORKING DAYS / 120 HOURS PRIOR TO CUTTING LOOPS FOR EXACT PLACEMENT LOCATION.
- (4) INSTALL NDOT DETECTOR LOOPS. CALL ZACH KOCH, THE NORTHERN FIELD CREW SUPERVISOR FOR THE NDOT AT (775) 888-7474 OR (775) 720-3448, FIVE (5) WORKING DAYS PRIOR TO CUTTING THE LOOPS FOR PLACEMENT AT PULL BOX.
- 5 ADJUST VALVE COVER "METHOD B".
 ALL UTILITY COVERS TO BE FLUSH WITH FINISH GRADE.
 VALVES IN CONCRETE, PROTECT IN PLACE.
- (7) REMOVE AND RESET GUARDRAIL.
- (8) REMOVAL OF BITUMINOUS SHOULDER DIKE.
- 9) REPLACE BITUMINOUS SHOULDER DIKE.
- (10) CLASS AA CONCRETE CURB AND GUTTER (TYPE 7)(MODIFIED)
- (11) TYPE 1 CLASS B AGGREGATE BASE (GUTTER)
- (12) REMOVAL OF COMPOSITE SURFACE (GUTTER)

objectid	route	county	lid_type	utility	lid_markings_or_remarks	Latitude	Longitude
1	SR 659	Washoe County	Manhole	Unk	NDOT	39.527299	-119.739689
2	SR 659	Washoe County	Manhole	Power	NV Energy - Power	39.526781	-119.739834
3	SR 659	Washoe County	Manhole	Storm Drain	City of Sparks	39.523753	-119.740102
4	SR 659	Washoe County	Manhole	Storm Drain	City of Sparks	39.523697	-119.740104
5	SR 659	Washoe County	Manhole	Storm Drain	City of Sparks	39.521148	-119.740002
6	SR 659	Washoe County	Manhole	Sanitary Sewer	City of Reno	39.521623	-119.740026
7	SR 659	Washoe County	Manhole	Storm Drain	City of Sparks	39.521544	-119.739975
8	SR 659	Washoe County	Manhole	Storm Drain	City of Sparks	39.523680	-119.739730
9	SR 659	Washoe County	Manhole	Storm Drain	NDOT	39.525089	-119.739563
10	SR 659	Washoe County	Valve	Gas	NV Energy - Gas	39.527688	-119.739453
11	SR 659	Washoe County	Manhole	Storm Drain	NDOT	39.526843	-119.739663
12	SR 659	TMWA	Valve	Water	Truckee Meadows Water Authority	39.520265	-119.740159
13	SR 659	TMWA	Valve	Water	Truckee Meadows Water Authority	39.520256	-119.740085

STATE

NEVADA

PROJECT NO.

SPSR-0659(004)

STATE OF NEVADA
DEPARTMENT OF TRANSPORTATION

SHEET NO.

ST5

COUNTY

WASHOE

SR 659 PERMANENT STRIPING DETAILS

																	(ODIFIED)			B)	S	AILLING)	KE				STATE PROJECT NO. COUNTY NEVADA SPSR-0659(004) WASHOE	140.
													3-INCH CONDIT	OOB DETECTOR	COOP DETECTOR	J P ULL NOVE AI	CLASS AA CONCRETE CURB AND GUTTER (TYPE 7) (MODI	ADJUSTING VALVE COVERS (METHOD B)		OVERS (METHOL	PLANTMIX BITUMINOUS SHOULDER DIKES	REMOVAL OF BITUMINOUS SURFACE (COLD MILLING)	REMOVAL OF BITUMINOUS SHOULDER DIKE	OF COMF	REMOVAL OF POLL BOX		STRUCTURE LIST	
													623 1820	623 0775	622 0773	618 0250	613 0880	0090 609	609 0570	609 0260	302 0140	202 0990	202 0955	202 0935	C760	NOTE NO.	DESCRIPTION	MILEPOST
													LIN	IFT EA	CH EA	CH LINFT	LINFT	EACH	EACH E	EACH L	NFT CU	/D SQY	LINFT	CUYD EA	СН		NOTE ALL LOCATIONS ARE ARRESTED AND	
																											NOTE: ALL LOCATIONS ARE APPROXIMATE AND MAY BE ADJUSTED BY THE ENGINEER	
																											SHEET ST1	
																						11752	9			1 (COLD MILLING	17.05 to 17.23
																									+			
													3	0 2	20 ;	3									3		INSTALL DETECTOR LOOP, PULL BOX, & CONDUIT. CALL WAYNE YOUNT, CITY OF SPARKS FIELD OPERATIONS TECHNICIAN FOR	17.05 to 17.23
																											THE TRAFFIC INFORMATION DIVISION AT (775) 691-7258, FIVE (5)	
																											WORKING DAYS / 120 HOURS PRIOR TO CUTTING THE LOOPS, FOR THE EXACT PLACEMENT.	
																									-		SHEET ST2	
																						12042	1			1 (COLD MILLING	17.28 to 17.46
													2	0 1	6	1									1	4 1	INSTALL NDOT DETECTOR LOOP, PULL BOX, & CONDUIT. CALL	17.28 to 17.46
																										2	ZACH KOCH, THE NORTHERN FIELD CREW SUPERVISOR FOR THE NDOT AT (775) 888-7474 OR (775) 720-3448, FIVE (5)	17.20 to 17.40
																											WORKING DAYS / 120 HOURS PRIOR TO CUTTING THE LOOPS,	
									\vdash																-	ı	FOR PLACEMENT AT PULL BOX NO. 254 LOCATION.	
																		1							1	5	ADJUST GAS VALVE - METHOD "B"	17.28 to 17.46
													+							1					+	6	ADJUST MANHOLE COVER - METHOD "B"	17.28 to 17.46
																				•					1	,		20 10 17.70
		+	-		++					\perp			+	+	+	\perp				\perp					+		SHEET ST3	
																						12180	3		#	1 (COLD MILLING	17.46 to 17.66
			-					+		+			+		-	+	1			+					+	+		
													2	0 1	6	1									1		INSTALL NDOT DETECTOR LOOP, PULL BOX, & CONDUIT. CALL ZACH KOCH, THE NORTHERN FIELD CREW SUPERVISOR FOR	17.46 to 17.66
																									-		THE NDOT AT (775) 888-7474 OR (775) 720-3448, FIVE (5) WORKING DAYS / 120 HOURS PRIOR TO CUTTING THE LOOPS,	
																									1	ı	FOR PLACEMENT AT PULL BOX NO. 254 LOCATION.	
														+						3					+	6	ADJUST MANHOLE COVER - METHOD "B"	17.46 to 17.66
							 				 	 								<u> </u>								

																			-)D B)	ES) MILLING)	DIKE				STATE PROJECT NO. COUNTY NEVADA SPSR-0659(004) WASHOE	NO.
														F. 121 500 101 101 101 101 101 101 101 101 10	GINCH CONDUIT	구 고 고 그	NO. 5 PULL BOX	ONCORTE CLOB AND CLITTED / TVDE	F COVERS (METHOD	ADJUSTING COVERS (SPECIAL)	ADJUSTING MANHOLE COVERS (METHOD	PLANTMIX BITUMINOUS SHOULDER DIKE:	TYPE 1 CLASS B AGGREGATE BASE	REMOVAL OF BITUMINOUS SURFACE (COLD MILLING)	REMOVAL OF BITUMINOUS SHOULDER DIKE				STRUCTURE LIST	
															623 1820	623 07 75		613 0880	0090 609	609 0570	609 0260	402 0130	302 0140	202 0990	202 0955	202 0925		OTE IO.	DESCRIPTION	MILEPOST
														LII	NFT E	ACH E.	ACH LIN	IFT LIN	FT EAC	CH EAC	HEACH	LINFT C	UYD SO	QYD LI	INFT CU	JYD EACI	Н			
																													SHEET ST4	
																							13	700				1 (COLD MILLING	17.66 to 17.89
														3	30	16	3									3			INSTALL DETECTOR LOOP, PULL BOX, & CONDUIT. CALL WAYNE	17.66 to 17.89
																												-	YOUNT, CITY OF SPARKS FIELD OPERATIONS TECHNICIAN FOR THE TRAFFIC INFORMATION DIVISION AT (775) 691-7258, FIVE (5) WORKING DAYS / 120 HOURS PRIOR TO CUTTING THE LOOPS, FOR THE EXACT PLACEMENT.	
																												- '	FOR THE EXACT PLACEMENT.	
																				1	5							6	ADJUST MANHOLE COVER - METHOD "B"	17.66 to 17.89
																													SHEET ST5	
																							71	92.2			-	1 (COLD MILLING	17.89 to 17.99
															10	16	4									4		,	INSTALL DETECTOR LOOP, PULL BOX, & CONDUIT. CALL WAYNE YOUNT, CITY OF SPARKS FIELD OPERATIONS TECHNICIAN FOR THE TRAFFIC INFORMATION DIVISION AT (775) 691-7258, FIVE (5)	17.89 to 17.99
																												_	WORKING DAYS / 120 HOURS PRIOR TO CUTTING THE LOOPS, FOR THE EXACT PLACEMENT.	
														1	10	12	1									1			INSTALL NDOT DETECTOR LOOP, PULL BOX, & CONDUIT. CALL	17.89 to 17.99
																												-	ZACH KOCH, THE NORTHERN FIELD CREW SUPERVISOR FOR THE NDOT AT (775) 888-7474 OR (775) 720-3448, FIVE (5)	
			\pm		_	_						\pm				_			\pm		\perp		_+	_+			\mathbf{f}		WORKING DAYS / 120 HOURS PRIOR TO CUTTING THE LOOPS, FOR PLACEMENT AT PULL BOX NO. 254 LOCATION.	
			\mp		\exists	\dashv	\mp								Ŧ	-		F	2				\mp	-		-	F	5	ADJUST WATER VALVE - METHOD "B"	17.89 to 17.99
			1																<u> </u>				1							
																	8	4							16				REMOVE AND RESET GUARDRAIL REMOVAL OF BITUMINOUS SHOULDER DIKE	17.89 to 17.99 17.89 to 17.99
																						16			-				REPLACE BITUMINOUS SHOULDER DIKE	17.89 to 17.99
																		1	9										CLASS A CONCRETE CURB & GUTTER (TYPE 7)(MODIFIED)	17.89 to 17.99
			1																										\ \ \ \ \ \ \ \ \ \ \ \ \ \ \ \ \ \ \	30
																		\pm	\pm								$oldsymbol{\pm}$			
1				 Т —				τ		 -	$\overline{}$. — —						$\overline{}$								_	-		

														<u>ğ</u>	NO. 5 PUI		ADJUSTING VALVE COVERS (METHOD B)					REMOVAL OF BITUMINOUS SURFACE (COLD MILLING)		REMOVAL OF PULL BOX		STRUCTURE LIS	OE S3
													623	623		613 0880						202 0955	202	202	NOTE NO.	DESCRIPTION	MILEPOST
													LINFT E	ACH E	EACH LIN	IFT LIN	FT EAC	CH EAC	CH EACH	l LINFT (SUYD SC	QYD LINI	FT CUY	D EACH			
																										SHEET ST5 (CONT.)	
																					15				12	TYPE 1 CLASS B AGGREGATE BASE (GUTTER)	17.89 to 17.99
																							20		13	REMOVAL OF COMPOSITE SURFACE (GUTTER)	17.89 to 17.99
													120	96	13 8	14 19	9 3	1	9	16	15 56	867 16	6 20	13	Total		
														\pm													
					$\vdash \vdash$								-	\dashv													
			-				++							+		\perp	+	+			+	-					
														1													
			+		\vdash		++				+			+			+	+			+						
														1													
			+											+													
														1													
			+				++				+			\dashv			+	+			+	-					

NEVADA DEPARTMENT OF TRANSPORTATION



SPECIAL PROVISIONS

For Constructing a Portion of the State Highway System

SR 659.

County: Washoe

Route Section: SR 659

Milepost: MP WA 17.05 to MP WA 17.90

Project: SPSR-0659(004)

Contract: 3930

General description of work covered by this contract

Mill & Fill.

These Special Provisions shall be used with, and as a component part of the Standard Specifications for Road and Bridge Construction, 2014 Edition

Kristina Swallow, P.E. NDOT Director

SPECIAL PROVISIONS

These Special Provisions supplement and modify the "Standard Specifications for Road and Bridge Construction," 2014 Edition. All of the requirements and provisions of said Standard Specifications shall apply, except where modified by the plans and these Special Provisions.

This is an English unit contract and all of the requirements and provisions given therefore shall apply. Make no reference to metric units unless metric units are the only units given or otherwise specified for both English unit and metric unit contracts.

SECTION 102 - BIDDING REQUIREMENTS AND CONDITIONS

102.03 Contents of Proposal Forms. Add the following to the end of this Subsection of the Standard Specifications:

- (b) Workforce information (to comply with the Apprenticeship Utilization Act of 2019). Comply with the following requirements:
 - 1. Prior to bid opening the prime Contractor shall upload a completed Project Workforce Checklist, provided by the Department, into the Department's Electronic Bidding System (iCX).
 - 2. By 5:00 pm the next business day following bid-opening, the apparent 3 lowest bidders shall upload a completed Project Workforce Checklist for all named subcontractors into the Department's Electronic Bidding System (iCX).
 - 3. Within 10 days of bid-opening, the apparent low bidder shall submit a Request for Waiver form, provided by the Department, for the prime Contractor and all named subcontractors. All supporting documentation for waivers, shall be submitted with the Request for Waiver form. The Request for Waiver form and supporting documentation shall be sent via email, fax or delivered to the Department's Contract Compliance Office. If waivers are not needed, please indicate such on the Request for Waiver form, and submit as directed above.

A request for waiver may be submitted for one of the following:

- a. No Registered Apprentice Programs exist for the craft/type of work required by the project.
- b. A request for Apprentices was denied, or not acted upon within 5 business days of submission.
- c. The project requires the performance of uniquely complex or hazardous work.

Failure to submit the workforce/apprentice utilization forms and supporting documentation described above, within the required time, may deem the bid non-responsive.

102.16 DBE and SBE Certification and Bidding Requirements. The first four paragraphs of this Subsection of the Standard Specifications are hereby deleted and the following substituted therefore:

This Contract is subject to Title 49, Code of Federal Regulations, Part 26 and/or NRS 408.3872 to 408.38728, inclusive, for Disadvantaged Business Enterprise (DBE) and Small Business Enterprise (SBE) certification and bidding requirements. Portions of those regulations are set forth in these Standard Specifications, and those regulations in their entirety are incorporated herein by this reference.

It is the policy of the Department that DBEs/SBEs as defined in 49 CFR Part 26, NRS 408.3872 to 408.38728, and the Department's Disadvantaged Business Enterprise Program shall have an equal opportunity to participate in the performance of contracts. All the DBE and SBE requirements of 49 CFR Part 26 and/or NRS 408.3872 to 408.38, inclusive, apply.

The Contractor agrees to ensure that DBEs/SBEs have an equal opportunity to participate in the performance of contracts and subcontracts. In this regard the Contractor shall take all necessary and reasonable steps in accordance with 49 CFR Part 26 and/or NRS 408.3872 to 408.38, inclusive, to ensure that DBEs/SBEs have an equal opportunity to compete for and perform contracts.

The Contractor, sub recipient or subcontractor shall not discriminate on the basis of race, color, religion, sex, sexual orientation, gender identity or expression, age, disability, or national origin in the performance of the contract. The Contractor shall carry out applicable requirements of 49 CFR Part 26 and/or NRS 408.3872 to

408.38, inclusive, in the award and administration of the contract. Failure by the Contractor to carry out these requirements is a material breach of the contract which may result in the termination of this contract or such other remedy as the Department deems appropriate, which may include, but is not limited to:

- (a) Withholding progress payments.
- (b) Assessing sanctions.
- (c) Liquidated damages.
- (d) Disqualifying the Contractor from future bidding.

Add the following to the end of the seventh paragraph on page 12 of the Standard Specifications:

(e) Each DBE firm must be certified in a NAICS code applicable to the kind of work the firm would perform on the contract.

The first sentence and Subparagraph (1) of the second paragraph on page 13 of the Standard Specifications are hereby deleted and the following substituted therefore:

Determination of whether a DBE/SBE trucking company is performing a commercially useful function and the expenditures that count toward DBE/SBE goals will be as follows:

1. The DBE/SBE must be responsible for the management and supervision of the entire trucking operation for which it is responsible on a particular contract and must submit to the Department a DBE/SBE Trucking Credit Worksheet before any work can be started on a contract. There cannot be a contrived arrangement between the DBE/SBE trucking firm, the prime contractor and any lower tier subcontractors for the purpose of meeting DBE/SBE goals.

The third to last paragraph on page 13 of the Standard Specifications is hereby deleted and the following substituted therefore:

The DBE/SBE subcontractors submitted by the prime Contractor as meeting the requirements of this Subsection must have a license, if applicable, for the type and quantity of work to be performed by said DBE/SBE subcontractor, issued by the appropriate agency prior to award of the contract.

SECTION 103 – AWARD AND EXECUTION OF CONTRACT

103.08 DBE and SBE Verification and Award Requirements. This Subsection of the Standard Specifications is in effect for this contract and the Department has established a SBE participation goal of 4.5%.

The last paragraph of this Subsection of the Standard Specifications is hereby deleted.

SECTION 105 - CONTROL OF WORK

105.04 Coordination of Plans, Specifications, Supplemental Specifications, and Special Provisions. This Subsection of the Standard Specifications is hereby deleted and the following substituted therefore:

All supplementary documents are essential parts of the contract and a requirement occurring in one is binding as though occurring in all. They are complimentary and provide and describe the complete contract. If there is a discrepancy, the governing ranking is:

Dimensions	Information
1. Plan	1. Special Provisions
2. Calculated	2. Plans
3. Scaled	3. Standard Specifications
	4. Standard Plans
	5. Information received at mandatory prebid meetings

Take no advantage of any apparent contract error or omission. Promptly give notification if any omissions or errors are discovered. Such corrections and interpretations will then be made as may be deemed necessary for fulfilling the intent of the plans and specifications.

105.05 Partnering. This Subsection of the Standard Specifications is hereby deleted and the following substituted therefore:

For the benefit of both the Contractor and the Department, the formation of a "Partnering" relationship will be established in order to effectively complete the contract. The purpose of this relationship is to maintain cooperative communication and to mutually resolve conflicts at the lowest responsible management level.

The Department strives to work cooperatively with all Contractors and partnering is our way of doing business on all contracts. The Department encourages the formation of a partnering team consisting of significant contributors from the Department, Contractor, major Sub-contractors, and invited stakeholders.

Additional information and resources for Partnering requirements described herein can be found on the Department's website at https://www.nevadadot.com/doing-business/about-ndot/ndot-divisions/operations/construction/partnering-program.

For partnering requirements, projects are classified as Level 1 or Level 2 based on the contract bid amount. Level 1 projects have a total bid amount under \$10 million while Level 2 projects have a total bid of \$10 million or higher. All projects are required to follow partnering principles and implement basic partnering elements such as team member expectations, project goals, a risk assessment, and an issue resolution ladder. Level 1 projects may accomplish this in a partnering kickoff meeting led by the Engineer and Contractor Project Manager. Level 2 projects shall be led by a professional facilitator. All projects will have access to the "Partnering Roadmap" to use as a checklist and tracking tool for partnering expectations.

If a contract is under \$10 million yet meets criteria in the "Facilitation Matrix" in Figure 105.1 at the end of this Subsection, the project might warrant professionally facilitated partnering. In some cases, the contract may specify required facilitation due to its complex nature or high public impact.

The establishment of the partnering relationship will not change or modify the terms and conditions of the contract.

Though the Engineer typically extends an invitation for the initial partnering session, either the Department or Contractor may request a facilitated session. After the Engineer receives the request, the Contractor and the Engineer shall cooperatively select a partnering facilitator from the Department's "Partnering Program Facilitator List."

Additional interim partnering workshops may be required throughout the life of the contract. It is suggested that, at minimum, kickoff and closeout sessions be held for all projects. Interim sessions should be held following a winter suspension or if the project exceeds one year in length. The frequency will be determined by the length and scope of the project. The Engineer and Contractor should work closely to schedule these sessions.

In implementing partnering, the Contractor and the Engineer shall manage the contract by:

- 1. Using early and regular communication with involved parties.
- 2. Establishing and maintaining a relationship of shared trust, equity, and commitment.
- 3. Identifying, quantifying, and supporting attainment of mutual goals.
- 4. Developing strategies for using risk management concepts.
- 5. Implementing timely communication and decision making.
- 6. Resolving potential problems at the lowest possible level to avoid negative impacts.
- 7. Holding periodic partnering meetings and workshops as appropriate to maintain partnering relationships and benefits throughout the life of the contract.
- 8. Establishing periodic joint evaluations of the partnering process and attainment of mutual goals.

At the kickoff session, the partnering team shall create a team charter that includes mutual goals (core project goals which may also include project specific goals and mutually supported individual goals), a partnering maintenance and closeout plan, dispute resolution plan with a dispute resolution ladder, and team commitment statement and signatures.

Professionally facilitated partnering teams shall participate in monthly partnering evaluation surveys to measure progress on mutual goals and short-term key issues as they arise. The surveys are intended to keep the team members and the project on task with the goals and resolution of issues. Issues identified in the surveys shall be addressed timely and appropriately. The closeout partnering session should be held shortly before or

after substantial completion and the team shall document the accomplishment of team goals and challenges as well as document lessons learned.

The costs of providing the Partnering Facilitator, Partnering Trainer, and Workshop Sites will be borne by the Department. The Contractor shall pay all initial costs incurred. The Department will reimburse the Contractor all of the costs as evidenced from the Facilitator, Trainer, and Workshop Site provider. Markup or profit added to invoices will not be allowed. All other costs associated with Partnering shall be borne separately by the party incurring the cost.

Figure 105.1 Facilitation Matrix.

Project Risk Calculation	<< <less< th=""><th></th><th>Risk Score</th><th></th><th>More>>></th><th></th></less<>		Risk Score		More>>>	
Factors	1	2	3	4	5	Risk Score (1-5)
Project Duration	Less than 60 calendar days.		60-150 calendar days.		Greater than 150 calendar days.	
Number of 3 rd parties (utilities, local municipalities, other key stakeholders	3 or less third parties.		4-6 third parties.		More than 6 third parties.	
Size of Project	Small		Medium		Large	
Number of Project Risks	Relatively few risks with minor cost and/or time impacts.		Typical project with moderate number of risks.		Many risks with significant cost and/or time impacts.	
Schedule Risks	Little to no anticipated constraints. Low liquidated damages and/or potential incentive.		Limited anticipated constraints. Average liquidated damages and/or potential incentive.		Many anticipated schedule constraints. High liquidated damages and/or potential incentive.	
Partnering Team Relationships	Team has worked together before and has a solid partnering foundation.		Team has some experience working together, not necessarily good or bad.		Team has not worked together or has a poor prior partnering relationship.	
					Total Risk Score:	
					Total Risk Score less than 15:	
					Total Risk Score 15 or more:	

105.09 Construction Stakes, Lines, and Grades. This Subsection of the Standard Specifications is hereby deleted and the following substituted therefore:

Construction stakes establishing lines, slopes, and profile grade in road work, and centerline and benchmarks for bridge work, culvert work, protective and accessory structures and appurtenances will be set as deemed necessary, and all necessary information relating to lines, slopes, and grades will be furnished. These stakes and marks shall constitute the field control by and in under which the Contractor shall establish other necessary controls and perform the work.

Be responsible for the preservation of all stakes, marks, etc., provided by the Department.

Replace any part of the stakeout that is destroyed or lost by construction operations, or by any other reason, when needed to complete the work, at own expense.

The Department will be responsible for the accuracy of this work.

After initial stakeout of horizontal and vertical controls, give 72 hours written notice for any additional required controls. Saturdays, Sundays, and holidays will not be counted as part of the 72 hours.

- **105.16 Final Inspection and Acceptance.** The fourth paragraph of this Subsection of the Standard Specifications is hereby deleted.
 - 105.18 Disputes Review Team. This Subsection of the Standard Specifications is hereby deleted.

SECTION 106 - CONTROL OF MATERIAL

106.01 Source of Supply and Quality Requirements. Rock, soil, or other mineral material obtained or produced from sources other than those described in Subsection 106.02 must be evaluated for Naturally Occurring Asbestos (NOA) and erionite and comply with the requirements contained in the Department's "NDOT NOA & Erionite Commercial Import Material Clearance Guidance, July 2019". Submit required information for review and approval a minimum of 30 days prior to start of related work. Additional contract time will not be given for information requiring changes and re-submittal. The approval of source materials shall not relieve responsibility under the contract for successful completion of work.

A copy of "NDOT NOA & Erionite Commercial Import Material Clearance Guidance, July 2019" may be obtained from the Department's website at https://www.nevadadot.com/home/showdocument?id=16763.

- **106.02 Local Materials.** Should material sites be located on public lands under the jurisdiction of the Bureau of Land Management, new Part 23 of Title 43 as noted in Subsection 106.03 shall pertain.
- **106.04 Samples and Tests.** The second paragraph on page 34 of the Standard Specifications is hereby deleted and the following substituted therefore:

Testing personnel are required to be qualified in the Nevada Alliance for Quality Transportation Construction (NAQTC) Aggregate Module and Sampling and Density Module or Western Alliance for Quality Transportation Construction (WAQTC) Aggregate Module and Embankment and Base Module.

The first sentence of the second indented paragraph of (e) on page 35 of the Standard Specifications is hereby deleted and the following substituted therefore:

For gradation acceptance, samples will be taken from behind the lay down machine according to Test Method No. Nev. T200, except for aggregates for bituminous open-graded which will be sampled from the paving machine.

The first sentence of the last indented paragraph of (g) on page 35 of the Standard Specifications is hereby deleted and the following substituted therefore:

For gradation acceptance, samples will be taken from behind the lay down machine according to Test Method No. Nev. T200, except for aggregates for bituminous open-graded which will be sampled from the paving machine.

In the last sentence of the second indented paragraph of (h) on page 35 of the Standard Specifications, the reference to "AASHTO T40" is hereby deleted and "AASHTO R66" substituted therefore.

In indented paragraph (i) on page 36 of the Standard Specifications, the reference to "procedure No. 10" is hereby deleted.

106.05 Certificates of Compliance. Add the following to the end of the first paragraph of this Subsection of the Standard Specifications:

Progress payments will not be made on installed or stockpiled material without approved certificates of compliance.

The third sentence of the fifth paragraph of this Subsection of the Standard Specifications is hereby deleted and the following substituted therefore:

All tests shall be performed by an AASHTO re:source accredited facility.

SECTION 107 - LEGAL RELATIONS AND RESPONSIBILITY TO THE PUBLIC

107.01 Laws to be observed. Subparagraphs (1), (2), (3), and (5) of this Subsection of the Standard Specifications are hereby deleted and the following substituted therefore:

- (1) Compliance with Regulations: The Contractor shall comply with regulations relative to nondiscrimination, Federal regulation Title 49, Code of Federal Regulations, Part 21, Title 23, Code of Federal Regulations, Part 200, and Nevada Revised Statute 613.350, (hereinafter referred to as the Regulations), which are herein incorporated by reference and made part of this contract.
- (2) Nondiscrimination: The Contractor, with regard to the work performed by it during the contract, shall not discriminate on the basis of race, color, religion, sex, sexual orientation, gender identity or expression, age, disability or national origin in the selection and retention of Subcontractors, including procurements of materials and leases of equipment. The Contractor shall not participate either directly or indirectly in discrimination prohibited by the Regulations.
- (3) Solicitations for Subcontractors, Including Procurement of Materials and Equipment: In all solicitations either by competitive bidding or negotiation made by the Contractor for work to be performed under a subcontract, including procurements of materials or leases of equipment, each potential Subcontractor or supplier shall be notified by the Contractor of the Contractor's obligations under this contract and the Regulations relative to nondiscrimination on the basis of race, color, religion, sex, sexual orientation, gender identity or expression, age, disability or national origin.
- (5) Sanctions for Non-Compliance: In the event of the Contractor's noncompliance with the nondiscrimination provisions of this contract, NDOT shall impose contract sanctions as it, the FHWA or the State may determine to be appropriate, including but not limited to:
 - a. withholding of payments to the Contractor under the contract until the Contractor complies, and/or
 - b. cancellation, termination or suspension of the contract, in whole or in part.
- **107.06 Sanitary**, **Health**, **and Safety Provisions**. The third paragraph of this Subsection of the Standard Specifications is hereby deleted.
- **107.07 Public Convenience and Safety.** The first sentence of the fourth paragraph of this Subsection of the Standard Specifications is hereby deleted and the following substituted therefore:

Retain a person certified by the American Traffic Safety Services Association (ATSSA) or Department approved equivalent as a Traffic Control Supervisor as specified in Subsection 624.03.06.

- **107.09 Liability Insurance**. Subparagraphs (b) and (c) of this Subsection of the Standard Specifications are hereby deleted and the following substituted therefore:
 - (b) General. Furnish the Department with one certified copy of all insurance required under subparagraph (a) of Subsection 107.09 of the Standard Specifications. Send this copy directly to the Nevada Department of Transportation, 1263 S. Stewart Street, Carson City, Nevada 89712 Attention: Contract Compliance Officer.
- **107.12 Protection and Restoration of Property and Landscape.** The second to last paragraph of this Subsection of the Standard Specifications is hereby deleted and the following substituted therefore:

Be responsible for the preservation, maintenance, and mitigation efforts to minimize erosion and water pollution throughout the duration of the project. See Section 211 and Section 637.

The contractor is responsible for the preservation of archaeological and paleontological objects, including all ruins, sites, building, artifacts, fossils, monuments, markers or other objects of antiquity encountered outside avoidance areas during construction. When such objects are encountered, immediately cease operations within 100 feet of the find and give notification that such objects exist. The Resident Engineer shall notify the Chief Cultural Resources Program Manager (775) 888-7666. Construction operations will be rescheduled to avoid the section until given written notification to proceed with operations.

107.17 Contractor's Responsibility for Utility Property and Service. Contact the following representatives 2 weeks prior to beginning construction:

Truckee Meadows Water Authority
STEVE VOLK
1355 Capital Blvd.
Reno, NV 89502
Office (775) 834-8024
Cell (775) 848-3083

svolk@tmwa.com

NV Energy (Electric) Inspection Request Line P.O. Box 10100 Reno, NV 89520 (775) 834-7520 City of Reno Public Works

JOHN SIMPSON 1 East First St.; 8th Floor P.O. Box 1900 Reno, NV 89509 Office (775) 689-2961 Cell (775) 742-4748 simpsonj@reno.gov

NV Energy (Gas)
MATT BRECKE
PO Box 10100
Reno NV 89520
Office (775) 834-7071
matt.brecke@nvenergy.com
Becca Epstein
becca.epstein@nvenergy.com
Peter Wright
peter.wright@nvenergy.com

City of Sparks Public Works

KEVIN PORTER, P.E. 431 Prater Way Sparks, NV 89431 Office (775) 686-8188 kporter@cityofsparks.us

SECTION 108 - PROSECUTION AND PROGRESS

108.01 Subletting of Contract. Prior to the Preconstruction Conference, submit a copy of the "NDOT Bidder Subcontractor and Supplier Information – Enterprise Subcontractors and Suppliers" report with an additional narrative that details your plans for utilization of each Enterprise Subcontractor for the prosecution of work. Include sufficient detail to ascertain when each Enterprise Subcontractor is anticipated to work on the project. Submit updated plans by the 15th of each month indicating any changes in planned utilization.

The second, fourth, and fifth paragraphs of this Subsection of the Standard Specifications are hereby deleted.

The second and third sentences of the third paragraph of this Subsection of the Standard Specifications are hereby deleted and the following substituted therefore:

Without exception and before the performance of any work by a subcontractor or service provider, submit a Subcontractor/Service Provider Request (SSPR) to the Department via the Department's Civil Rights and Labor (CRL) reporting software. Upon receipt of the SSPR approval, the subcontractor or service provider may begin work on the project. After SSPR approval, and within 2 business days of the subcontractor or service provider starting work on the project, additional information, including the subcontract agreement, must be submitted in the Department's CRL reporting software. This applies for all tiers of subcontractors and service providers.

The sixth paragraph of this Subsection of the Standard Specifications is hereby deleted and the following substituted therefore:

All subcontractors, service providers and assignees of the prime Contractor shall be required to follow all Federal, State and local regulations and laws in the same manner as the prime Contractor.

The third paragraph and subparagraphs (a) through (g) in the middle of page 54 of the Standard Specifications are hereby deleted.

The second paragraph of "NON-DISCRIMINATION IN EMPLOYMENT AND CONTRACT LABOR PROVISIONS" on page 54 of the Standard Specifications is hereby deleted and the following substituted therefore:

"Also included, and made part of this subcontract agreement, through the execution of the Subcontractor/Service Provider Request (SSPR) form, are the applicable Labor Provisions, and required contract inclusions for all State and Federal construction contracts."

When performed by subcontract, the following items of work, designated herein as "Specialty Items," are hereby exempted from the provisions that 50% of the value of the work be performed by the Contractor with his own organization, but are not exempted from the remaining provisions concerning subcontracting.

Specialty Items:

Description	Item Number
Remove & Reset Guardrail	618 0250
All Section 632 Items	632 0100 thru 632 1080
All Section 634 Items	634 1030 thru 634 1060

108.02 Notice to Proceed. Commence work not later than the date set forth in the "Notice to Proceed" and prosecute diligently so as to be completed within 30 working days after commencement of work or the date set forth in the "Notice to Proceed," whichever occurs first.

Liquidated damages will be assessed according to Subsection 108.09 for failure to complete the work as specified herein.

- **108.03 Prosecution and Progress.** This Subsection of the Standard Specifications is hereby deleted and the following substituted therefore:
- (a) General. After being awarded the contract, prepare and submit for acceptance the progress schedules as specified herein showing the order in which the work is proposed to be carried out.

Do not construe the acceptance of any progress schedule submitted to assign responsibility of performance or contingencies to the Department or relieve responsibility to adjust forces, equipment, and work schedules as may be necessary to insure completion of the work within prescribed contract time. Regardless of the number of working days or completion date indicated on the schedules, acceptance of a schedule shall not be construed as approval to adjust the contract time and liquidated damages will be assessed according to Subsection 108.09.

Any contingency (difference in time between the project's early completion and required contract completion date) in a progress schedule belongs to the project, not any one party to the contract.

Neither the Contractor nor the Engineer shall own the "slack" or "float," which is the amount of time between the early start date and the late start date, or the early finish date and the late finish date, of any activity or group of activities in the schedule.

The progress schedule may be used as a basis for establishing major construction operations and as a check on the progress of work. Provide sufficient materials, equipment, and labor to guarantee the completion of the project according to the plans and specifications. Should the prosecution of the work for any reason be discontinued, give notification at least 24 hours in advance of resuming operations.

Submit electronic copies of the schedule, in addition to hard copies of plots and reports. Acceptable formats for the preliminary schedule include bar chart, Gantt chart, or time-scaled logic diagram. Provide electronic copies of the baseline, monthly updates, and supplemental schedule files in an approved, compatible format which can be accessed by the Department's current version of "Oracle" software scheduling program. The submittal of satisfactory progress schedules including preliminary, baseline, monthly updates, and supplemental schedules shall be considered as a necessary portion of the work; therefore, partial payments as set forth under Subsection 109.06 may not be forthcoming until this requirement is complied with.

The supplemental schedules and monthly updates shall not alter the logic previously established in the preliminary schedule or baseline schedule unless requested and approved in writing.

Through the use of calendars, incorporate non-work periods such as holidays, weekends, or other non-work days as identified in the contract.

Activity descriptions shall be concise and contain a verb, noun, and a location, but representative of the work being performed.

Schedules shall reflect Department activities and third party activities.

Do not use leads or lags when the creation of an activity performs the same function (e.g. concrete cure time). Lag duration shall not exceed 10 days without prior approval and shall not have a negative value. Explain the use of interrelation constraints such as leads and lags on activities in the narrative.

Do not use mandatory start or finish constraints, start on, expected finish, and zero total float constraints in the baseline, monthly update, or supplemental schedules without approval.

Code activities for the responsible party, phasing, and area or location.

Do not use schedule submittals to notify the Department of caused delays or to request additional contract time.

Failure or delay in the submittal or approval of a baseline, monthly update, or supplemental schedule will not result in any time extension.

(b) Preliminary Schedule. Submit an electronic copy of the preliminary schedule within 14 days of the "Notice of Award," and no later than 7 days before the Preconstruction Conference. As a minimum, show the first 30 working days on this schedule, including such activities as mix designs, procurement, shop drawings, aggregate source acceptance, material sampling, mix design preparation, fabrication, submittals, reviews, mobilization, demobilization, and activities or phases of work.

Allow 10 days for review and acceptance or rejection of the preliminary schedule. Participate in a review and evaluation of the preliminary schedule with the Engineer, as requested. Provide requested revisions to the preliminary schedule within 10 days.

(c) Baseline Schedule. Within 15 days after acceptance of the preliminary schedule, submit an electronic baseline schedule. Designate at the time of the baseline schedule submittal, in writing, an authorized representative who will be responsible for the preparation, revision, and updating of the baseline schedule. Allow 15 days for review and acceptance or rejection of the baseline schedule. Participate in a review and evaluation of the baseline schedule with the Engineer, as requested. Provide requested revisions to the baseline schedule within 10 days.

Provide a graphic network diagram showing the elements of the project in detail and an entire project summary. Show the order and interdependence of activities and the sequence in which the work is to be accomplished. Include the description, activity number, estimated duration in working days, and all activity relationship lines for each activity in the graphic network diagram. Provide sufficient detail to allow day-to-day monitoring of proposed operations. Activity durations shall not exceed 20 working days in length. Unless otherwise approved, exceptions may include procurement activities and work activities which may be considered routine once they are commenced. Provide a plot of the schedule in an acceptable size, scale, and format. Show the order and interdependence of activities and the sequence of work. Prominently distinguish critical activities on all reports by the use of color or other acceptable means. Each activity in the schedule, with the exception of the first and last, shall have a predecessor or successor activity, respectively.

Provide an analysis of the network diagram which includes the following information as a minimum for each activity:

- 1. Preceding and succeeding event numbers.
- 2. Activity description and number.
- 3. Estimated duration of activities.
- 4. Early start date (by calendar date).
- 5. Early finish date (by calendar date).
- 6. Late start date (by calendar date).
- 7. Late finish date (by calendar date).
- 8. Slack or float.
- 9. Activity constraints.

In the event an early completion schedule is submitted, either party may submit a Value Engineering Proposal to modify Subsection 108.02 to reflect the early completion. If the Value Engineering Proposal is not accepted, the parties agree that the "slack" or "float" shown by the early completion schedule remains with the project and to waive rights to any damages for failing to complete the project in the time shown on the early completion schedule. A baseline schedule submitted that exceeds the time frames shown in Subsection 108.02 may be accepted at the discretion of the Engineer, however, any actual work that exceeds these time frames without an executed contract modification increasing time will be subject to the provisions of Subsection 108.09.

(d) Monthly Updates. Submit monthly updates on projects over 120 working days duration. Submit monthly updates on dates as agreed with the Engineer. Provide tabulation reports for activity numbers, total float, early start, and for precedence schedules, and a logic report of proceeding and succeeding activities with all restraints indicated. Provide a report showing the activities, or portions of activities, completed during the reporting period. State the percentage of the work actually completed and scheduled, the remaining duration, and the progress along the critical path in terms of days ahead or behind the allowable dates as of the report date. Indicate any changes made to the baseline schedule.

Provide a schedule narrative for each monthly update and include the following:

- 1. A summary of the progress for the current period, including schedule gains or losses and the reason why.
- 2. A list of all activities that have been added, deleted, or otherwise changed in the schedule with explanations for the modifications and description of the impacts each has on the schedule.
- 3. Any revisions that may have been performed to the schedule, providing the purpose of the revision and description of the impact to the critical path and completion dates.

- 4. The status of the critical path, explaining reasons for changes in critical path, impacts to the critical path that occurred during the period represented, or identifying potential future impacts.
- (e) Supplemental Schedule. Submit a supplemental schedule if the project is determined to be behind schedule as requested by the Engineer within 15 days. Include a revised network diagram and analysis showing the proposed revisions to the baseline schedule. The conditions under which revisions of the baseline schedule will be required include the following:
 - 1. When delay in completion of any work item or sequence of work items results in an estimated extension of project completion by either 20 working days or 5% of the remaining duration of time to complete the project, whichever is less.
 - 2. When delays in submittals or deliveries make replanning or rescheduling of the work necessary.
 - 3. When the schedule does not represent actual prosecution and progress of the work.
 - 4. When any change to the sequence of activities, the completion date for major portions of the work, or changes occur which affect the critical path.
 - 5. When contract modification necessitates schedule revision.
- (f) Time Impact Analysis. Submit a "Notice of Potential Time Impact" when potential impacts are identified which may result in an adjustment of a milestone date or an extension of contract time as specified in Subsection 108.08. Submit such notice within 24 hours of identification of an impact unless otherwise approved.

Provide a description of the impact and include the status of the project on the progress schedule immediately before the impact and the effect of the FRAGNET as specified below with the "Notice of Potential Time Impact."

Time extensions will only be considered when delays that affect milestone dates or the contract completion date are beyond the Contractor's control.

Perform a time impact analysis of the effects of the potential impact and include the following:

- 1. Establish the status of the project on the progress schedule immediately before the impact.
- 2. Predict the effect of the impact on the current baseline schedule by inserting a FRAGNET of the issue and tying the FRAGNET to the impacted activity.
- 3. Track the effects of the impact on the schedule during its occurrence.
- 4. Establish the status of the project after the impact is complete and provide details identifying any mitigating actions or circumstances used to keep the project ongoing during the impact period.

Submit one electronic copy of the complete time impact analysis and a copy of the proposed supplemental schedule incorporating the time impact analysis no later than 15 days after the completion of the impact. If the project schedule is revised after the submittal of a time impact analysis, but prior to its approval, indicate in writing the need for any modification to the time impact analysis.

The time impact analysis will be reviewed. If this review detects revisions or changes to the schedule that had not been performed and identified in a narrative, the time impact analysis may be rejected. If the Engineer is in agreement with the time impact analysis, a change order may be issued to grant adjustment to milestones or extension of contract time.

108.04 Limitation of Operations. Contact the Department's Water Quality Specialist within the Stormwater Division (775) 888-7771 prior to submitting the Notice of Intent (NOI) to obtain coverage under the general Permit for Stormwater Associated with Construction Activity.

Provide a copy of the Notice of Intent (NOI) for the General Permit for Storm Water Associated with Construction Activity, as specified in Section 637, prior to beginning work.

Regardless of traffic control operations, do not stop public traffic for more than 20 minute duration and do not delay it for more than 30 minutes total, regardless of the number of work zones. Any proposed traffic control plan must meet the duration of delay restrictions (20 minutes stopped, 30 minutes total delay).

Should these delay restrictions be exceeded, work will be immediately suspended. If work is suspended, submit a written revised construction plan which addresses the delay problem. Upon approval of the plan the construction operations may resume. Working days will continue to be assessed during the suspension period.

Only one work zone per direction will be allowed, unless otherwise approved or directed.

Maintain one lane of public traffic in each direction at all times.

Do not allow public traffic on milled surface.

Open all lanes to public traffic during non-working hours.

Limit the working hours of operation to 7:00 p.m. - 5:00 a.m. Sunday night through Friday morning, unless otherwise approved.

In order to ensure the protection of the area, and to avoid impacts to cultural resources (36 CFR 800; Public Law 96-95: 16 U.S.C. 470ii), the ground between the toe-of-slope and the outside edge of right-of-way must be completely avoided in these areas. Do not park or turn around vehicles, stage activity, mechanically seed, or conduct any ground-disturbing activities off the toe-of-slope or in the median, regardless of any previous disturbance. If the Department suffers fines, penalties or mandatory mitigation because of the failure to comply with this stipulation, the Department may deduct the amount of said fine or penalty from any monies due.

Failure to maintain the avoidance areas at all times may result in suspension of work until any damages are determined. Working days will continue to be assessed during the suspension period. If any historical, cultural or paleontological resources are encountered during the course of work, operations must cease immediately within 100 feet of the area of discovery and the surrounding area is to be protected. The NDOT Chief Archaeologist is to be notified immediately for further instructions (775) 888-7666.

All vegetation/structure removal shall be conducted to avoid impacts to listed migratory birds (50 CFR 10.13), which are protected in Nevada by NAC 503.050, that may be actively utilizing vegetation/structures for nesting. When possible, vegetation/structure removal should not occur during avian breeding season (generally March 1 through July 31). Raptors and owls may begin nesting as early as January. If vegetation/structure removal shall occur during avian breeding season, nesting surveys shall be conducted by a biologist with experience in bird identification, general nesting behavior, nest and egg identification, and knowledge of habitat requirements for migratory birds. The survey shall be conducted a maximum of 7 days prior to land disturbance. Submit a copy of the biologist's survey report and the biologist's curriculum vitae.

If nesting sites are found within the project limits, the Department will determine a suitable buffer area around the nest site. The buffer area around the nest site will be flagged as an avoidance area. Disturbance shall not occur within the flagged avoidance area while the nest is occupied.

Bird nests containing eggs and/or young shall not be disturbed until after the young have left the nest, including swallows nesting on structures, and bats using structures for roosting. The Contractor may take preventative measures prior to avian breeding season to ensure that birds do not create nests on structures.

Be responsible for project delays ensuing from a failure to take into account bird nesting season and/or safeguard structures from bird nest construction. Approval shall be obtained prior to commencement of any contract-related activity resulting in the disturbance or removal of unoccupied nests. Do not commence vegetation/structure removal until written approval is obtained.

Be responsible for all costs incurred related to compliance with the MBTA, bird nesting surveys, establishment and maintenance of nest avoidance areas, bird nesting preventive measures, or removal of unoccupied nests on structures.

108.09 Failure to Complete the Work on Time. Liquidated damages of \$4,500.00 per working day will be assessed for failure to complete the work in the number of working days specified in Subsection 108.02.

Liquidated damages of \$3,700.00 per 15 minutes for failure to comply with the hourly restrictions as specified in Subsection 108.04.

Liquidated damages of \$4,500.00 per day will be assessed for failure to clean track out areas as specified in Subsection 107.07.

Liquidated damages of \$1,000.00 per day per lane mile will be assessed for failure to place pavement striping as specified in Subsection 632.03.04.

SECTION 109 - MEASUREMENT AND PAYMENT

109.01 Measurement of Quantities. The eighth paragraph of this Subsection of the Standard Specifications is hereby deleted and the following substituted therefore:

When water meters are required, the accuracy of the meters will be checked by comparing the actual mass of approximately 4,000 L (1,000 gal), or 4 m³ (125 ft³), as metered with the calculated mass using as a reference density 1.00 kg/L (8.345 lb/gal) or 1,000 kg/m³ (62.4 lb/ft³). Unless otherwise specified, provide water meters accurate to within 1.5% of the indicated amount. The frequency of checking water meters will be determined.

109.02 Scope of Payment. The cost of the asphalt product for the double asterisk note in the demerit table on page 68 of the Standard Specifications is as follows:

Cost of the emulsified asphalt (diluted) will be \$670.00 per ton.

Section 637 pay items are subject to the following requirements:

It is agreed by the parties to the contract that (a) in case the temporary pollution control implementation does not conform to the requirements set forth in Section 637, damage will be sustained by the Department, and that (b) it is extremely difficult to ascertain the actual damage which the Department will sustain; therefore, it is agreed the Contractor shall pay to the Department as liquidated damages or the Department, at its option, may deduct from any money due or to become due the Contractor from the Department an amount set forth in the following schedule:

Liquidated damages are assessed at \$350 per demerit per day plus additional damages for 21 or more demerits as indicated. Liquidated damages are cumulative per violation.

Number of Demerits	Additional Liquidated
From Section 637	Damage
21-30	5% of contracted amount of temporary pollution control items
31-40	10% of contracted amount of temporary pollution control items
* 41 or more	Potential action by the Director, value and deduct to be determined

^{*} Pursuant to NRS 408.441 through 408.451, the Director may issue an order for compliance, commence a civil action, request the Attorney General commence a criminal action, or seek injunctive relief.

Nothing herein prevents the Nevada Division of Environmental Protection, Environmental Protection Agency, or other state, federal, or local agencies from assessing penalties and fines against the Contractor due to the Contractor's failure to comply with applicable laws, regulations, and ordinances, or any combination thereof.

109.04 Asphalt Escalation. This Subsection of the Standard Specifications is hereby deleted and the following substituted therefore:

The use of the price adjustment provisions as developed and implemented herein are intended to minimize the cost effects of price uncertainty to the Contractor and the Department for "Asphalt Cement" used in the construction of the contract. The price adjustment provisions are not intended to serve as a guarantee for full compensation for "Asphalt Cement" price fluctuations but are intended to provide for a sharing, by the Department, in a portion of the Contractor's risk which could result from potentially volatile price fluctuations that might occur throughout the duration of the contract.

The price adjustment provisions do not serve to relieve the Contractor of risks associated with fluctuation in prices beyond the amount adjusted by the provisions. The price adjustment provisions are only applicable to "Asphalt Cement;" they are not applicable to cutback asphalt or emulsified asphalt. The term "Asphalt Cement" as used herein is applicable to PG grades as specified in Subsection 703.03.02.

The progress payment will be adjusted upward or downward, as calculated by the "Total Bi-Weekly Adjustment." These adjustments will be determined by the Department and will be based on selling prices for asphalt cement in the Poten & Partners Asphalt Weekly Monitor report. The sources used by the Department to determine the asphalt cement price at any given time will be the selling prices for California/Utah/Idaho/Nevada for non-modified paving grades and the California paving grades. The average of the high and low selling price for each of the following areas will be used: Utah - Salt Lake City area; Idaho - Boise area, Eastern markets, Northern markets [includes E.WA]; Nevada - Las Vegas area, Reno area; California - San Francisco area, Los Angeles area, Bakersfield area. Each of these nine average area prices is then used to calculate the weekly average price; the weekly average price is used to calculate the "Base Price" and the "Current Price." The adjustment will be made by comparing a "Base Price" to the "Current Price." The method for making this adjustment is described in the following paragraphs:

(a) The "Base Price" is the weekly average price using the prices posted on the Monday of the bid opening. The "Base Price" will be determined by the Department on a weekly basis. The "Base Price" in effect for the week a contract bid opening occurs will be the "Base Price" for the contract.

The "Base Price" for "Asphalt Cement" will be available on an informational basis to interested parties but said prices will not be available prior to the first regular business day of the week of the bid opening. The price may be obtained on the Department's website at: https://www.nevadadot.com/home/showdocument?id=2025.

- (b) The "Current Price" is the weekly average price using the prices posted on the Monday prior to the end of the progress payment period. During the time "Asphalt Cement" is used on the contract, the Department will maintain the "Current Price" on a weekly basis.
- (c) The adjustment for said "Asphalt Cement" will be subject to increase or decrease in accordance with the following provision for "Asphalt Cement" price fluctuations exceeding 10%. The adjustment will be determined in accordance with the following formulas for "Asphalt Cement" used during the progress payment period:

For the Adjustment to be applied to both Dense Grade Plantmix and Open Graded Plantmix:

Total Bi-Weekly Adjustment per Item = Pa*Q

For the Unit Price Adjustment:

$$Pa = (Cp-A)^* Ix$$

For an increase or decrease in the Weekly Materials Adjustment Index exceeding 10% of the Base Price:

A = Bp + (0.10*Bp)

If current price is higher than base price, formula should include + If current price is lower than base price, formula should include -

Where: A = The Adjusted Base Price

Bp = The Base Price for the week in which the bid opening for the contract occurred

Cp = The Current Price for the week of the progress payment period

Pa = Unit Price Adjustment

Ix = Index Factor which is defined as 5% (0.05) for Dense Grade Plantmix and 6.5% (0.065) for Open Graded

Plantmix

Q = Quantity in tons of Dense Grade Plantmix or Open Graded Plantmix

- (d) The adjustment in compensation shall also be subject to the following:
 - 1. The compensation adjustments provided herein, will be shown separately on the progress payment. The Contractor shall be liable to the State for decreased compensation adjustments and the Department shall deduct the amount thereof from any monies due or that may become due the Contractor.
 - 2. The Department reserves the right to terminate the contract whenever the "Current Price" exceeds the "Base Price" by 75%. The contract may be terminated in part or in whole by the Department.

109.05 Fuel Escalation. This Subsection of the Standard Specifications is hereby deleted and the following substituted therefore:

The use of the price adjustment provisions developed and implemented herein are intended to minimize the cost effects of price uncertainty to the Contractor and the Department for fuel used in the construction of the contract. The price adjustment provisions are not intended to compensate the Contractor for what would be considered normal day-to-day fluctuations or seasonal changes. The price adjustment provisions are not intended to serve as a guarantee for full compensation for fuel price fluctuations but are intended to provide for a sharing, by the Department, in a portion of the Contractor's risk which could result from unusual price fluctuations. The price adjustment provisions do not serve to relieve the Contractor of risks associated with fluctuation in prices beyond the amount adjusted by the provisions.

The Fuel Escalation Clause, as described herein, shall be in effect throughout the life of the contract on every progress payment.

The progress payment will be adjusted upward or downward as calculated by the "Total Bi-Weekly Adjustment."

The adjustment will be determined by the Department using the weekly average diesel (No. 2 fuel oil) price postings for Reno and Las Vegas as provided by Oil Price Information Services. The weekly average price data will be available on an informational basis to interested parties but said prices will not be available prior to the first regular business day of the week of the bid opening. The price may be obtained on the Department's website at: https://www.nevadadot.com/home/showdocument?id=2027.

The adjustment will be calculated by comparing a "Base Price" to the "Current Price." The method for determining the adjustment will be as described in the following paragraphs:

- (a) Fuel Factor (Ff). The "Fuel Factor" is an estimated fuel factor as a percentage of construction cost as determined by the Department. Fuel Factor (Ff) is 5.0% (0.05).
- (b) Base Price (Bp). The "Base Price" is the weekly average price using the prices posted on the Monday of the bid opening.
- (c) Current Price (Cp). The "Current Price" is the weekly average price using the prices posted on the Monday prior to the end of the progress payment period.
- (d) The adjustment for said fuel escalation will be subject to increase or decrease in accordance with the following provisions for fuel price fluctuations exceeding 10%. The adjustment will be determined in accordance with the following formula used during the progress payment period:

For the Adjustment to be applied:

Total Bi-Weekly Adjustment = Pa*Q

For the Unit Price Adjustment:

Pa = (Cp - A)*Ff

For an increase or decrease in fuel adjustment prices that exceed 10% of the "Base Price":

A = Bp + (0.10*Bp)

If current price is higher than base price, formula should include + If current price is lower than base price, formula should include -

Where: A = The Adjusted Base Price

Bp = The Base Price for the week in which the bid opening for the contract occurred

Cp = The Current Price for the week of the progress payment period

Ff = The Fuel Factor as a percentage

Pa = Unit Price Adjustment

Q = Bid Item Earned Value (excluding payments for Stockpiled Materials)

- (e) The adjustment in compensation shall also be subject to the following:
 - 1. Payment of compensation provided herein will be made as part of the progress payment. The Contractor shall be liable to the state for decreased compensation adjustments and the Department may deduct the amount thereof from any monies due or that may become due the Contractor.
 - 2. The Department reserves the right to terminate the contract whenever the "Current Price" exceeds the "Base Price" by 75%. The contract may be terminated in part or in whole by the Department.

109.06 Partial Payment. The first paragraph of this Subsection of the Standard Specifications is hereby deleted and the following substituted therefore:

Progress payments will be made biweekly as the work satisfactorily progresses. The progress payments will be based upon material in place, or on the job site and invoiced, and labor expended thereon. The contract price will be adjusted upward or downward according to approved changes throughout the life of the contract. The Department shall withhold retention in the amount of 2.5% of each biweekly progress payment until the entire contract is completed satisfactorily, all required material certifications have been accepted by the Department and Final Inspection and Acceptance in accordance with Section 105.16 of the Specifications is granted. Retention shall be reduced to \$50,000 when the aforementioned conditions have been met. The Department

may reduce the retention from \$50,000 to a minimum of \$10,000 if sufficient reasons exist for reduced retention and written approval has been obtained from every surety furnishing bonds for the work. Any remaining retention shall be withheld until the conditions of Section 109.07 Acceptance and Final Payment of the Specifications have been satisfied.

The fifth full paragraph, including subparagraphs (a) and (b), on page 76 of the Standard Specifications is hereby deleted.

The third and fourth sentences of the second to last indented paragraph from the bottom of page 76 of the Standard Specifications are hereby deleted.

The word "original" in two places in the last indented paragraph at the bottom of page 76 of the Standard Specifications is hereby deleted.

The word "original" in five places in subparagraph (c) Mobilization on the middle of page 77 of the Standard Specifications is hereby deleted.

109.08 Payments to Subcontractors. The second paragraph of this Subsection of the Standard Specifications is hereby deleted and the following substituted therefore:

Report payments made to each subcontractor and each DBE/SBE supplier via the Department's Civil Rights and Labor (CRL) reporting software by the 15th day of each month following payment. Access to the software is provided at no cost. Ensure that subcontractors report their payments to lower-tier subcontractors via the CRL reporting software. Ensure that subcontractors verify payments made to them via the CRL reporting software. If subcontractors do not confirm payments via the CRL reporting software, proof of payment may be required. Reporting via the CRL reporting software is considered a necessary portion of the work and partial payments as set forth under Subsection 109.06 may not be forthcoming until this requirement is complied with.

SECTION 110 - WAGES AND CONDITIONS OF EMPLOYMENT

110.01 Description. The sixth and seventh paragraphs of this Subsection of the Standard Specifications are hereby deleted and the following substituted therefore:

The minimum wage rates apply to workers working upon the "site of the work." The term "site of the work" is defined per NRS 338.040, NAC 338.009, and 29 CFR § 5.2(I).

The last paragraph of this Subsection of the Standard Specifications is hereby deleted and the following substituted therefore:

Submit payrolls electronically into the Department's Civil Rights and Labor (CRL) reporting software on a weekly basis. This requirement will apply to the prime Contractor and every lower tier Subcontractor, service provider and vendor required to provide certified payroll reports by NRS 338.010 to 338.090 inclusive and the applicable parts of 29 CFR. Access to the CRL reporting software will be provided at no cost for the duration of the contract.

List, for each employee, a designation of race, ethnicity, color, or national origin, and male/female identifier on each weekly payroll.

For standardization purposes the Department has established the following identifications:

CAUC - White/Caucasian: Persons having origins in Europe, North Africa or the Middle East.

BLK - Black/African American (except Hispanic): Persons having origins in any of the Black racial groups of Africa.

AM-IN - Native American - American Indian or Alaskan Native: Persons having origins in any of the original peoples of North America and who maintain their culture through a tribe or community.

HW-PF - Hawaiian or other Pacific Islander: Persons having origins in the original peoples of Hawaii or other Pacific Islands.

Asian: Persons having origins in any of the peoples of the Far East, Southeast Asia, or India.

HISP - Hispanic Americans: Persons of Mexican, Puerto Rican, Cuban, Central or South American, or other Spanish culture or origin, regardless of race.

T-MR - Two or More Races: Persons who identify with two or more designations listed above, or other persons protected from employment discrimination by EEO law, based on race, ethnicity, color or national origin, not otherwise defined.

NTSP - Not Specified: Only for persons who specifically request not to list their race, ethnicity, color or national origin.

SECTION 200 - CONSTRUCTION STAKEOUT

This Section of the Standard Specifications is hereby deleted and the following substituted therefore:

DESCRIPTION

200.01.01 General. This work to be performed by the Contractor consists of the construction surveying, calculating, and staking necessary for the construction of various elements of the project.

Unless specified otherwise, all survey procedures shall be in conformance with the Department's Construction Survey Manual.

200.01.02 Contractor Stakeout. Perform the following construction stakeout in accordance with the plans, these Special Provisions, the Department's Construction Survey Manual, and as directed:

- 1. Perform complete stakeout of bridge structures, including the approach slabs and slope paving, and all stakeout necessary to construct bridge structures to completion.
- 2. On major structures constructed with structural steel girders, obtain tenth point elevations in accordance with the plan camber diagram on the erected unloaded girders and provide elevation information to the Engineer prior to installing the deck forms, including any stay-in-place forms.
- 3. Perform the stakeout for permanent pavement striping as specified in Subsection 632.03.01.
- 4. Provide any additional benchmarks, reference points, or other controls that may be required.

Replace construction stakeout work as needed during construction and as directed to control the work.

Be responsible for the accuracy of the construction stakeout work performed. Correct errors in stakeout and related work performed, at own expense.

When tying into existing roadway features, verify elevation and alignment at match points. Give notification of all elevation and alignment discrepancies prior to proceeding with the work.

Submit all survey records upon completion of the project. Survey records shall become the property of the Department.

CONSTRUCTION

200.03.01 Equipment. Furnish all personnel, survey equipment, safety equipment, materials, and traffic control necessary to perform the required construction surveying and staking outlined in Subsection 200.01.02. All surveying equipment, including Electronic Distance Meters (EDM), total stations, theodolites, levels, rods, tapes, tripods, tribrachs, and Global Positioning System (GPS) receivers and equipment shall be checked and calibrated by the manufacturer and documented in the survey records prior to the start of work and every six months thereafter. Provide a certificate of calibration to the Engineer.

200.03.02 Grade for Machine Laydown. 3D Engineered Construction Surveying (3DECS) may be used to supplement construction staking to reduce the amount of staking needed for construction.

Use 3D model information provided by or generated from information supplied by the Department, or as generated in conjunction with construction equipment controlled by GPS and/or robotic total station (RTS) instruments, to guide the equipment during construction operations of specific items such as subgrade, subbase, base course, and other roadway structure materials, ditches, and other planned excavations and embankment of the project.

If electing to use 3DECS, the following applies:

- 1. Designate a 3DECS Supervisor assigned to this work. This person is responsible for all processes of this work including the coordination of the verification with the Department. This person shall be qualified to perform and/or supervise personnel during the setup, operation, and adjustment of all necessary equipment for this process to achieve the accuracy and standards for the material placement it will be controlling.
- 2. The 3DECS Supervisor shall have at least 2 years of experience directly related to 3DECS surveying in a supervisory or responsible capacity. Submit for review and approval the name and qualifications of this person 7 days in advance of the date set for the preconstruction conference.
- 3. The 3DECS Supervisor shall be an employee of the Contractor or subcontractor, under the direct supervision of the superintendent, and dedicated solely to the contract.
- 4. The 3DECS Supervisor shall perform or supervise the performance of accuracy verifications a minimum of 3 times per shift (setup and beginning of production, approximate middle of production shift, and end of production with tear down check-in). If discrepancies are discovered, additional accuracy verifications shall be required until accuracy is confirmed. Do not allow material placements more than 500 feet along centerline beyond verified sections/areas. Any material placed beyond verified sections or areas will be subject to corrections and/or removal at no cost to the Department. Verifications shall be performed with the survey equipment as used in the production work and stored in the electronic file format matching the collected and used data for the production or placements.
- 5. All surveying shall be based on the horizontal and vertical control established by the Department.
- 6. Provide construction stakes for the control points of the project centerline or Engineer approved offset line and angle points, all of which shall be established from primary control monuments and their assigned coordinates as shown on the plans.
- Staking for the project centerline or offset shall be established from the project centerline control points as shown on the plans to provide a method of machine control equipment checks, inspection, and field verification.
- 8. The maximum staking interval for the project centerline shall be 500 feet on tangents and 100 feet on curves, or as specified. All project centerline control points as shown on the plans shall be staked.
- 9. On the first day of a production run, an initial test section of at least 500 linear feet along centerline and to a minimum width and depth specified by the contract plans' typical sections, or as directed, of product placed will be required to verify the survey control used in production of any material placed meets the positional tolerances according to the Department's Construction Survey Manual. No further production work in this process will be allowed until this verification is completed and approved by the Department. This test section shall be required each time there is a change outside of the original modeled test section to the base control, equipment, or components.

Provide the model in a format compatible with and of the appropriate size to allow for data processing by the Department's survey equipment.

At no cost to the Department, the Contractor shall revert to traditional surveying and discontinue any further use of 3DECS should the Engineer determine the existence of contractor quality or accuracy issues related to 3DECS in accordance with the Department's survey standards.

METHOD OF MEASUREMENT

200.04.01 Measurement. Construction stakeout will not be measured for payment.

BASIS OF PAYMENT

200.05.01 Payment. There shall be no direct payment for construction stakeout and all work involved shall be considered included in the various contract bid items of work requiring construction stakeout.

SECTION 202 - REMOVAL OF STRUCTURES AND OBSTRUCTIONS

202.03.03 Removal of Bituminous Surface by Cold Milling. The third paragraph of this Subsection of the Standard Specifications is hereby deleted and the following substituted therefore:

Use a machine capable of accurately establishing profile grades, within plus or minus 0.25 inches, by referencing from the existing pavement or concrete bridge decks or from an independent grade control and having a positive means for controlling cross slope elevations. When referencing from the existing pavement or concrete surface on bridge decks, use a moving reference at least 20 feet in length, unless otherwise approved. The moving reference may be a floating beam, ski, or other suitable type such that the resulting milled surface is sufficiently even.

202.03.08 Salvage. Salvage and use the material produced by the cold milling of bituminous surface as shouldering material as shown on the plans.

Cold milled material may be utilized for recycled asphalt pavement as allowed in Section 402. The Contractor may incorporate such millings directly into the work or may replenish their existing stockpiles with a quantity of millings used on the contract as allowed herein. Contractor is responsible for disposal of all millings at no direct payment.

SECTION 302 - AGGREGATE BASE COURSES

302.02.01 General. In lieu of Type 1 or Type 2 Aggregate Base meeting the requirements specified in Section 704, the material may contain a mixture of mineral aggregate, recycled concrete, and recycled asphalt pavement. Blend the materials to be consistent and homogeneous.

The percentage of recycled asphalt pavement in the material will be determined by screening the portion retained on the No. 4 sieve from a representative stockpile sample and counting the individual particles as either recycled asphalt pavement or native material. The percentage of recycled asphalt pavement, by mass of the total material, will then be calculated.

Material containing 0 to 15% recycled asphalt pavement shall conform to the requirements for Type 1 or Type 2 Aggregate Base.

Material containing more than 15% but less than 85% recycled asphalt pavement shall conform to the requirements for Type 1 or Type 2 Aggregate Base and will only be allowed in the bottom half of the specified base layer thickness.

Material containing 85 to 100% recycled asphalt pavement will only be allowed in the bottom half of the specified base layer thickness and the material shall conform to the following requirements:

	Sieve Size	Percent Pass	sing by Mass
	1 inch		00
	No. 4		-65
Project Control Tests		Test Method	Requirements
Sieve Analysis		Nev. T206	Above
Sampling Aggregate		Nev. T200	—

302.03.06 Compaction. Place aggregate base consisting of 85 to 100% recycled asphalt pavement in layers not exceeding 4 inches in compacted thickness. Compact such material according to Control Strip (Method C) as specified in Subsection 402.03.06 or as directed.

SECTION 401 - PLANTMIX BITUMINOUS PAVEMENTS - GENERAL

401.02.02 Composition of Mixtures. Asphalt Cement, Grade PG 64-28NV or Grade PG 64-28NVTR shall be the only grade permitted for use in plantmix bituminous dense-graded and open-graded aggregate mixtures.

The fourth sentence of paragraph (b) on page 145 of the Standard Specifications is hereby deleted and the following substituted therefore:

Identify the asphalt cement supplier and shipping point, as well as the tack coat supplier and type in the job-mix formula.

401.03.01 Bituminous Mixing Plant. Add the following after the third sentence of the first full paragraph on page 149 of the Standard Specifications:

Once the calibration results are submitted and prior to approval, the Department will verify the results. Demonstrate that each metering device is calibrated by operating at the indicated rate of speed.

In the third full indented paragraph on page 149 of the Standard Specifications, the words "received and" are hereby deleted.

The last sentence of paragraph "h. Mixer" on the top of page 152 of the Standard Specifications is hereby deleted.

The second sentence of the first paragraph of "c. Mass Calibration of Aggregate" on page 152 of the Standard Specifications is hereby deleted and the following substituted therefore:

If the rate of feed for each individual aggregate feeder bin cannot be visually verified on the plant controls, supply a graph of each individual bin showing the speed of the belt to the tons per hour of the material.

In the last sentence of paragraph "d. Bitumen Metering Device and Calibration" on page 152 of the Standard Specifications, add "or gallons" between the words "masses" and "shown."

The last sentence of paragraph "f. Mixer" on the bottom of page 152 of the Standard Specifications is hereby deleted.

401.03.03 Pavers. The first indented paragraph of this Subsection of the Standard Specifications is hereby deleted and the following substituted therefore:

When picking up grade information from an underlying base, the external longitudinal reference device shall be a floating beam at least 30 feet long or a non-contact averaging ski with a minimum of 3 sensors.

Use a Material Transfer Vehicle (MTV) for all mainline paving operations. Use an MTV that is self-propelled and can operate independently of the paver. The MTV shall have an internal chamber for remixing, including multi-pitch augers, a covered conveyor system to prevent heat loss, and a capacity of 15 to 25 tons. In conjunction with the MTV, use a paver hopper insert that prevents the paver wings from being closed and increases hopper capacity.

401.03.04 Rollers. The last sentence of Subparagraph (b) of this Subsection of the Standard Specifications is hereby deleted and the following substituted therefore:

Fully skirt the roller with rigid material to within 4 inches of pavement surface.

- **401.03.05 Weather Limitations.** In addition to the temperature limitations specified in this Subsection of the Standard Specifications, do not place plantmix bituminous open-graded surface after November 1 in a given construction season.
- **401.03.11 Rolling.** Do not accelerate the cooling of the pavement by any means, including but not limited to application of water or lime-water, unless otherwise approved.
- **401.03.14 Surfacing Miscellaneous Areas.** Add the following after the second paragraph of this Subsection of the Standard Specifications:

An approved Type 3 dense-graded job-mix formula may be substituted. Increase the bitumen ratio by not less than 0.5% by dry weight of aggregate over the Type 3 dense-graded job-mix formula in the bituminous mixture placed in gutters, gutter flares, dikes (excluding plantmix shoulder dikes), down drains, spillways, aprons at the end of drainage structures and other designated areas outside the traveled way.

401.03.16 Shoulder Dikes. An approved Type 3 dense-graded job-mix formula may be substituted. Increase the bitumen ratio by not less than 0.5% by dry weight of aggregate over the Type 3 dense-graded job-mix formula in the bituminous mixture placed in shoulder dikes. The requirement for minimum temperature of the mixture at the paver does not apply.

SECTION 402 - PLANTMIX BITUMINOUS SURFACE

402.03.03 Equipment. The second paragraph of this Subsection of the Standard Specifications is hereby deleted and the following substituted therefore:

Furnish a vehicle-mounted inertial profiling system meeting the applicable requirements of AASHTO M328, R56, and R57.

A minimum of 7 working days prior to beginning collection of profile data, submit a copy of the operator's manual for the profiler that is to be used and documentation that the inertial profiler and operator are certified according to the requirements of AASHTO R56 or other equivalent Department-accepted certification program. The profiler operator shall be certified to operate the actual profiler that is to be used.

Calibrate the following components of the inertial profiling system according to the manufacturer's recommendations at the intervals specified in the operator's manual for the inertial profiler that is furnished or at any time deemed necessary:

- 1. Accelerometer Calibration (if specified by the manufacturer) or Accelerometer Verification.
- 2. Longitudinal Distance Calibration or DMI Calibration Test.
- 3. Vertical Height Calibration (if specified by the manufacturer) or Vertical Height Verification.
- 4. Any other test as recommended by the manufacturer of the inertial profiler.

If calibration procedures are not indicated by the manufacturer, submit a proposed procedure for calibration and/or verification of calibration for approval.

The calibration shall be observed by and approved at the discretion of the Engineer.

Use an inertial profiling system capable of measuring the left and right wheel paths of a travel lane and determining the smoothness of the pavement surface using the International Roughness Index (IRI) format.

The inertial profiling system shall have a printer capable of providing the calculated IRI for each wheel path and Mean Roughness Index (MRI) in inches per mile for each 0.1 mile section. The printer shall also be capable of printing station numbers, distances, and comments entered by the operator via keypad while measuring the profiles.

The laser height referencing transducer may consist of a single point or spot laser, or a line laser with a minimum 4 inch wide footprint when measuring the plantmix bituminous surface.

402.03.05 Surface Tolerances. This Subsection of the Standard Specifications is hereby deleted and the following substituted therefore:

Type D pavement smoothness is required.

Produce completed surfacing which is smooth and free from ruts, humps, depressions or irregularities. Eliminate ridges, indentations, or other objectionable marks left in the surface by rolling or other means. Discontinue the use of equipment that leaves ridges, indentations, or other objectionable marks in the bituminous surface, or does not consistently produce a surface meeting straightedge and inertial profiler requirements.

After final rolling, the smoothness of the final dense-graded surface course shall meet the straightedge and inertial profiler requirements. Furnish the specified inertial profiler and perform the profile measurement.

(a) Straightedge Measurement. The Engineer will perform this measurement. When a straightedge 12 feet long is laid on the finished surface both perpendicular and parallel with the centerline of the highway, the surface shall not vary by more than 0.25 inch from the lower edge of the straightedge.

Correct defective areas by approved methods.

(b) Inertial Profiler Measurement. Measure the pavement with the inertial profiling system according to Test Method No. Nev. T448. Give notification at least 2 working days prior to beginning the measurement process.

Operate the inertial profiler within the operational range as recommended by the manufacturer.

Perform the profile measurement in the direction of traffic.

Measure the profiles of the left and right wheel paths within each traffic lane at 3 feet from and parallel to the respective left or right traffic lane line. The spacing between sensor paths shall be between 66 and 72 inches.

Mark areas of localized roughness in excess of the specified limit after the initial run of the inertial profiler.

Do not measure pavement for MRI within 50 feet of the leading edge nor within 50 feet of the trailing edge of a manhole, cattle guard, or any other break in the continuous pavement. Do not measure pavement for MRI within 50 feet of the leading edge nor within 50 feet of the trailing edge of a concrete bridge deck (including approach slabs) unless the bridge deck is to receive a plantmix overlay.

Pavement within 50 feet of the leading edge or within 50 feet of the trailing edge of a bridge deck or approach slab shall meet the profile requirements set forth in Subsection 502.03.16.

Calculate a Mean Roughness Index (MRI) for each 0.100 mile of traffic lane measured.

Submit the measured profile data in an approved unfiltered electronic format within 24 hours of the completion of the measurement. The submitted format shall be compatible with Profile Viewing and Analysis (ProVAL) software. In addition to the electronic format file, provide a printout of the report of calibration for the profiler and a printed summary report within 24 hours of the completion of a measurement run. The required elements of the printed report shall be as shown in Test Method No. Nev. T448.

Profile data will be evaluated to determine acceptance.

Profile data will be evaluated for any areas of localized roughness with an International Roughness Index (IRI) in excess of specification requirements for the designated pavement smoothness type. An area of localized roughness is defined as any 25 foot section of roadway that contributes disproportionately to the overall roughness index value. Areas of localized roughness shall be identified using a report of short continuous IRI with a base length of 25 feet. This yields the IRI of every possible 25-ft segment. Any segment for which the continuous report exceeds a threshold IRI value is considered a defective segment requiring correction.

The maximum allowable IRI for each area of localized roughness for the specified pavement smoothness type shall be as follows:

INTERNATIONAL ROUGHNESS INDEX LOCALIZED ROUGHNESS

Pavement Smoothness Type	inch/mile
Type A	150.000
Type B	160.000
Type C	180.000
Type D	200.000

Pavement on horizontal curves having a centerline radius of less than 2,000 feet, and within the super elevation transition of such curves, will be evaluated as pavement smoothness Type C.

The Department will perform verification testing using an inertial profiler meeting the requirements of Subsection 402.03.03.

The Contractor's overall MRI values shall be within 5% of the Department's overall MRI values. Re-measure sections that exceed the 5% difference criteria. If results still exceed 5% difference, the Contractor can accept the Department's results or have referee testing performed by an independent party who shall be required to conform to all of the requirements specified herein. If all the referee testing results are within 5% of the Contractor's test results, the Department will reimburse the Contractor for the cost of the referee testing.

Locate and correct areas exceeding the pavement smoothness requirements.

Submit the intended method of correction for approval. Do not perform corrective action until the submitted data has been evaluated and the intended method of correction has been approved.

If abrasive grinding is approved and used as a method of correction, ensure that the grinding process does not significantly reduce the pavement thickness. The Department reserves the right to obtain core samples to determine remaining pavement thickness upon completion of grinding operations. Perform additional grinding as necessary

to extend the ground area laterally to the nearest lane line or edge of pavement and longitudinally to lines normal to the pavement centerline.

Re-measure repaired, replaced, or corrected areas for conformance with pavement smoothness requirements.

Upon completion of corrective work, submit the profile data and related printed summary within 24 hours of completion of corrective work. The data shall indicate corrected areas meet pavement smoothness requirements.

Apply seal coat to ground areas after the surface tolerance specifications have been met. Apply the seal coat according to Section 407. If a final wearing course is to be applied within two weeks of completion of grinding, the seal coat may be omitted.

The grinding machine for correcting pavement exceeding the profile requirements shall be power driven, self-propelled and specifically designed to remove, profile, smooth, and texture hot mix asphalt or Portland cement concrete. Use a grinding machine with an overall wheel base of not less than 12 feet, equipped with a rotating powered mandrel drum equipped with diamond blades with a cutting head not less than 3 feet wide. Equip the grinding machine with an effective means for controlling dust and other particulate matter.

Do not cause permanent strain or damage to the underlying surface of the pavement with the grinding machine. Do not use grinding and texturing equipment that causes ravels, aggregate fractures, spalls, or disturbance of joints.

Perform grinding in a longitudinal direction. Satisfactorily grind to produce a uniform textured surface over the surface areas designated for grinding.

The surface of the ground pavement shall have parallel corduroy-type texture consisting of grooves between 0.09 and 0.13 inch wide. The peaks of the ridges shall be approximately 0.0625 inch higher than the bottom of the grooves with 52 to 57 grooves per foot.

Pick up and dispose of grinding materials, including water used for the grinding operation, outside the right of way according to Subsection 107.14.

402.03.06 Compaction. Perform compaction according to "Method B."

Density test requirements in this Subsection of the Standard Specifications will be reported to the one-tenth of one percent accuracy.

The last sentence of the fourth paragraph on Page 163 of the Standard Specifications is hereby deleted and the following substituted therefore:

The mean density of the 5 nuclear tests shall not be below 92.0% nor above 96.0% (with no single test below 90.0% nor above 97.0%) of the target density obtained in the Department's Field Laboratory using Test Method No. Nev. T325.

The last sentence of the second to last paragraph on Page 163 of the Standard Specifications is hereby deleted and the following substituted therefore:

A new control strip will be required when 20 test sections have been constructed without establishment of a new control strip.

402.05.01 Payment. The compensation payable for the additional quantity of asphalt cement and mineral filler added at the direction of the Engineer according to Subsection 401.02.02 will be made at the following set unit prices:

SECTION 403 - PLANTMIX BITUMINOUS OPEN-GRADED SURFACE

403.03.04 Surface Tolerances. This Subsection of the Standard Specifications is hereby deleted and the following substituted therefore:

Type D pavement smoothness is required.

Produce completed surfacing which meets the straightedge and inertial profiler requirements of Subsection 402.03.05 with the following additions and exceptions to the inertial profiler measurement.

Furnish an inertial profiling system meeting the requirements of Subsection 402.03.03 and measure the pavement as specified in Subsection 402.03.05.

Include 25 feet of the existing pavement on each end of the project in the profile determination. Make construction joints with the existing pavement meet the requirements of this Subsection.

Liquidated damages of \$2,500.00 will be assessed for each defect (MRI, IRI, and straightedge) within each one-tenth mile section exceeding the pavement smoothness type and straightedge requirements. The cumulative amount of liquidated damages for each travel lane within each one-tenth mile section shall not exceed \$20,000.00

Abrasive grinding for correcting pavement smoothness will not be permitted on any open-graded paving or wearing course surface.

Removing and replacing the open-graded paving or wearing course surface may be required in lieu of assessing the maximum cumulative amount of \$20,000.00 in liquidated damages for exceeding the pavement smoothness type and straightedge requirements.

SECTION 405 - TACK COAT

- **405.03.01 Equipment.** Subparagraph "(c)" of this Subsection of the Standard Specifications is hereby deleted and the following substituted therefore:
 - (c) Positive automatic in-cab controls including tachometer, pressure gages, and digital volume measuring device.

405.03.04 Application of Bituminous Materials. Manually check the spray rate by measuring the volume of emulsion in the tank before spraying and rechecking the volume in the tank after spraying. The project superintendent shall check the depths on the calibration stick with the Engineer prior to placement. Uniformly apply asphalt within 0.02 gal/yd² of the required rate. Failure to comply with the requirements for distribution equipment or providing weigh back tickets to accurately determine the application of emulsified or cutback asphalt will be deemed as failing material. Twenty-one demerits will be assessed and subject to the provisions of Subsection 109.02

SECTION 406 - PRIME COAT

406.03.04 Application of Bituminous Material. The table at the top of page 176 of the Standard Specifications is hereby deleted and the following substituted therefore:

SPRAYING AND MIXING TEMPERATURES OF EMULSIFIED ASPHALTS

Grade of Emulsified Asphalt	Tempe	r Spraying erature (°F)	*Pugmill Mixing 1 Emulsions and °C (°	Aggregates
	Minimum	Maximum	Minimum	Maximum
CRS-2nv	57 (135)	85 (185)	(Not used for	or Mixing)
CQS-1nv	21 (70)	71 (160)	(Not used for	or Mixing)
SS-1, CSS-1	21 (70)	71 (160)	10 (50)	71 (160)
SS-1h, CSS-1h				
CMS-2s, CQS-1h	21 (70)	71 (160)	10 (50)	71 (160)
QSE, QSRE	21 (70)	71 (160)	(Not used for	or Mixing)
LMCRS-2h	57 (Ì3Ś)	85 (185)	(Not used for	or Mixing)
PMPS-h, PMRE-h	57 (135)	85 (185)	(Not used for	or Mixing)
PMPS-FS	43 (110)	85 (185)	(Not used for	or Mixing)
MSE, MSE-h, PMCQS-1nv	(Not used	for Spraying)	21 (70)	71 (160)

^{*}The maximum spraying temperature may be used if the aggregate is not heated.

SECTION 501 - PORTLAND CEMENT CONCRETE

501.02.01 General. The air-entrained class of concrete shall be required where the option of an air-entrained class of concrete is indicated on the plans or specifications.

Class S and SA concrete may be substituted for selected applications for Classes A, AA, D, DA, PAA, Modified A, AA, Modified D, DA, as approved by the Engineer. When the option of Class S or SA concrete is approved,

submit details of a representative test section (mockup) for approval. Produce a trial batch of Class S and SA concrete, conforming to the proposed mix design.

Sample and perform all tests for Class S and SA concrete within the first two trucks for the first sample frequency.

501.02.03 Cement. The second sentence of the first paragraph of this Subsection of the Standard Specifications is hereby deleted and the following substituted therefore:

In lieu of this requirement, Type II cement with a minimum of 20% pozzolan by mass or Type IL cement with a minimum of 20% pozzolan by mass or Type IP cement may be substituted therefore.

The second paragraph of this Subsection of the Standard Specifications is hereby deleted and the following substituted therefore:

For Class S and SA concrete, the maximum shrinkage requirement of 0.06% in 28 days air dry after 28 day wet cure (ASTM C157) shall apply, excluding drilled shaft applications.

501.02.04 Admixtures. The last sentence of the last paragraph on page 208 of the Standard Specifications is hereby deleted.

Class S and SA concrete admixture systems shall conform to AASHTO M194 (ASTM C494) Type F or Type G, or ASTM C 1017 requirements. Use viscosity modifying admixtures (VMA) in the mix design. The mix design shall outline the dosage rate in oz/cwt. VMA's shall conform to ASTM C494, Type S. Adjust the dosage rate within the manufacturer's recommended range in order to obtain the desired flow and segregation characteristics while maintaining the required VSI.

501.02.05 Concrete Making Properties. In the first paragraph of this Subsection of the Standard Specifications, the **Test** for Aggregate Correction Factor is hereby deleted.

In the first paragraph of this Subsection of the Standard Specifications, the requirement of **Test Method** for **Test** Specific Gravity and Absorption of Coarse Aggregate of "Nev. T492" is hereby deleted and "Nev. T111" substituted therefore.

Add the following to the list of tests in the first paragraph of this Subsection of the Standard Specifications:

In Table I on the middle of page 209 of the Standard Specifications, the Cement Range for Class S and SA Concrete of "380-545 (639-925)" is hereby deleted and "475-545 (799-925)" is substituted therefore.

The second paragraph from the bottom of page 209 of the Standard Specifications is hereby deleted and the following substituted therefore:

Furnish a concrete mix design for extruding barrier or bridge rail. The slump range is 12.5 mm to 50 mm (0.5 in. to 2 in.).

For Class S and SA concrete, the unit weight, air content, and compressive strength will be tested according to Test Method No. Nev. T416.

In addition to meeting the requirements of this Subsection, Class S and SA concrete shall meet the additional following requirements:

TEST	TEST DESIGNATION	REQUIREMENTS
Slump Flow	Nev. T417	(a)
J-Ring	Nev. T418	(b)
Column Static Segregation	Nev. T420	Segregation Index 10% Max.

⁽a) The slump flow shall be a single value between 18 and 28 inches and shall be shown on the mix design. The slump flow of the tested concrete shall be within ± 2 inches of the value specified on the mix design. The maximum Visual Stability Index shall not exceed 1.

⁽b) The difference in slump flow values between Test Method No. Nev. T417 and Test Method No. Nev. T418 shall not exceed 2 inches.

Add the following to item "9." in the first paragraph on page 210 of the Standard Specifications:

Not applicable for Class S and SA concrete, except for extended time slump requirements for concrete used in drilled shafts as specified in Subsection 509.02.01.

For Class S and SA concrete, add the following to the first paragraph on page 210 of the Standard Specifications:

- 22. The slump flow, visual stability index, j-ring measurement, and column static segregation index.
- 23. The shrinkage of concrete (if required).

501.03.01 Equipment. Provide a concrete curing box that is equipped with heating/cooling capabilities, automatic temperature control, and a maximum/minimum (high/low) temperature readout in order to maintain the concrete test cylinders within the temperature range and duration required by Test Method Nev. T428. The lid of the concrete curing box shall have a lock mechanism or a loop to accommodate a padlock for the purpose of locking the concrete curing box. Supply 110 V of electrical power to the concrete curing box and provide a secure location where the test cylinders are not subject to vibration. The concrete curing box shall be of sufficient size or number to store, without crowding or wedging, the required number of test cylinders based upon the Contractor's plan of operations. The concrete curing box and location shall be as approved.

For Class S and SA concrete, internal rodding or vibrating shall not be performed without prior approval.

- **501.03.03 Storage of Aggregates.** In the third sentence of the third paragraph on page 212 of the Standard Specifications, the words "according to Test Method No. Nev. T112" are hereby added after the word "aggregates."
- **501.03.04 Proportions.** When mixing batches of 4 cubic yards or less, the tolerance for Mineral Admixture shall be 0% to + 4%.
- **501.03.06 Mixing.** In the twelfth paragraph on page 214 of the Standard Specifications, the words "or additional water" are hereby deleted.

Prevent cement balling (intermittent clumping) and mix foaming by controlling the batch sequence, mixing speed, and mixing time.

Segregated concrete, as determined by Test Method No. Nev. T417 or Test Method No. Nev. T418, shall not be incorporated into any component of the concrete work.

For Class S and SA concrete, when delivering the concrete to the work site, completely discharge each delivery truck within 60 minutes. The discharge time can be extended to 90 minutes for drilled shafts. In hot weather, or under conditions contributing to quick stiffening of the concrete, a delivery time of less than 60 minutes may be required. The Contractor may propose delivery time exceeding 60 minutes if they can demonstrate during a trial pour that all required fresh concrete properties are maintained for the maximum proposed delivery time. The trial pour shall be completed in similar weather conditions to the anticipated placement conditions.

For Class S and SA concrete, completely discharge each delivery truck within 20 minutes. Place the concrete in continuous layers. When it is necessary by reason of emergency or other delay to place less than a complete horizontal layer in one operation, terminate the layer by using a vertical bulkhead. Do not rod or vibrate the concrete to attempt to restore the fluidity to the mix.

SECTION 609 - INLETS AND MANHOLES

609.03.02 Adjusting Manhole and Valve Covers. In the first sentence of the fifth paragraph of this Subsection of the Standard Specifications, the "90%" is hereby deleted and "95%" substituted therefore.

The Contractor shall protect against any damage to pipes, conduits, manholes or other structures during the execution of work and shall be responsible for any damage done to such pipes, structures or properly resulting therefrom. If a utility is affected, the utility company shall be notified immediately by the Contractor of any damage. Contractor shall protect all existing structures and property from damage and shall provide bracing, shoring or other work necessary for such protection.

The Contractor shall in no way interfere with the operation of existing sewers, except as specified herein and shall exercise every precaution to ensure that debris and material from construction operations do not enter the

sewer system. Any debris or blockage entering into the sewer or storm drain as a result of the Contractor's work shall be immediately removed at the Contractor's expense.

The Contractor shall in no way interfere with the operation of existing sewers, except as specified herein and shall exercise every precaution to ensure that debris and material from construction operations do not enter the sewer system. Any debris or blockage entering into the sewer or storm drain as a result of the Contractor's work shall be immediately removed at the Contractor's expense.

Prior to lowering any sanitary manholes the contractor shall provide a "Debris Containment Plan" to the Engineer. This plan shall contain the type of debris catcher the contractor will use and the Contractor's emergency contact phone numbers.

The Contractor shall verify all manholes and valves are clear of debris at the beginning of the project and notify the utility companies if otherwise.

A "Manhole Protection Plan" shall be submitted and approved by the Engineer prior to any manhole adjustments. The plan shall clearly identify how the contractor will protect ANY debris from entering the system and a detail of how the Contractor is prepared for emergency overflows. To the minimum, the plan shall include the name, phone number, and contact of the company the contractor will use in case of an emergency. Prior to performing any adjustment, the Engineer shall observe and verify the Contractor is in compliance with the "Manhole Protection Plan."

609.03.05 Manhole Protective Coating. The Contractor shall note that sewer manholes within the project limits may contain protective coating inside the manhole including the grade rings, frames, and covers. The Contractor shall use extreme care when removing, working in and around manholes that contain protective coatings. Techniques such as "scoring" ring section joints may be necessary prior to removal of manhole rings. Damaged manhole cones and barrels coating shall be replaced at the Contractor's expense.

SECTION 618 - GUARDRAIL

- **618.01.01 General.** This work also consists of removing and resetting guardrail.
- **618.03.02 Reconstruct Guardrail.** This Subsection of the Standard Specification is hereby deleted and the following substituted therefore:
- **618.03.03 Remove and Reset Guardrail.** Remove the existing guardrail and end treatment panels and blocks, place blocks behind posts, and temporarily re-install panels to accommodate the work. After the required work is completed, reset the guardrail and end treatment to a condition compliant with the Standard Plans.

Remove and reset guardrail shall not start more than 7 days prior to the start of work requiring the removal and resetting of guardrail. Place guardrail in a condition compliant with the Standard Plans prior to shutdown periods greater than 7 days or within 7 days of the completion of work that required the removal and resetting of guardrail.

Guardrail shall be placed in a condition compliant with the Standard Plans prior to winter suspension.

618.04.01 Measurement. Remove and reset guardrail will be measured and paid for once regardless of how many times it needs to be adjusted. Remove and reset guardrail will be measured by the linear foot.

618.05.01 Payment. Payment will be made under:

Pay ItemPay UnitRemove and Reset GuardrailLinear Foot

SECTION 624 – ACCOMMODATIONS FOR PUBLIC TRAFFIC

- **624.01.01 General.** This work consists of supplementing traffic control by providing uniformed traffic control officers.
- **624.03.01 General.** The tenth paragraph on page 422 of the Standard Specifications is hereby deleted and the following substituted therefore:

Do not remove guide posts and/or mileposts until final shouldering-up operation. Install new guide posts and/or mileposts within 24 hours of removal. If a guide post and/or milepost is damaged during preliminary shouldering-up operations, replace it in like kind within 24 hours as provided in Subsection 625.03.01.

624.03.03 Flaggers. Equip the flagger at each end of the work zone with a watch or suitable timing device. Flaggers at each end of the work zone shall document times when public traffic is stopped and released. Submit the documentation daily on a suitable form at the end of the shift in conjunction with the reconciliation of flagger hours.

Equip the flaggers at each end of the work zone with two way communication radios to allow them to be in contact with each other to control public traffic through the work zone as conditions require.

624.03.06 Traffic Control Supervisor. The second sentence of this Subsection is hereby deleted and the following substituted therefore:

The persons so designated shall have at least one year of experience directly related to worksite traffic control in a supervisory or responsible capacity and shall be certified as a Traffic Control Supervisor by ATSSA or Department approved equivalent.

- **624.03.07 Uniformed Traffic Control Officer.** Provide Law Enforcement Officers working in accordance with an agreement entered into between the Contractor and the Nevada Highway Patrol or the jurisdictional law enforcement agency. Verify jurisdictional authority and submit agreement prior to the use of services.
- **624.04.01 Measurement.** Uniformed traffic control officers will be measured on a force account basis which will be the actual cost as evidenced by copies of invoices from the law enforcement agency who performed the work. To the actual cost will be added the sum of 10% for profit and overhead with no further compensation therefore.

624.05.01 Payment. Payment will be made under:

Pay Item	Pay Uni
Uniformed Traffic Control Officer	Force Accoun

SECTION 625 - CONSTRUCTION SIGNS

625.02.02 Reflectorization. The second sentence of the eighth paragraph of this Subsection of the Standard Specifications is hereby deleted and the following substituted therefore:

When using alternative portable barrier rail, place two way reflectors on top of the rail at a maximum spacing of 20 feet.

- **625.02.06 Water Filled Barrier Rail.** This Subsection of the Standard Specifications is hereby deleted and the following substituted therefore:
- **625.02.06 Alternative Portable Barrier Rail.** Alternative portable barrier rail systems may be substituted for portable precast concrete barrier rail required for the contract, when approved.

Use alternative portable barrier rail listed in the QPL. Select an alternative portable barrier rail appropriate for the regulatory speed of the work area.

Install alternative portable barrier rail in accordance with the manufacturer's recommendations prior to beginning work in the area protected by the rail. Furnish all manufacturer's shop drawings, installation instructions, and any other pertinent information prior to installation.

Fill water filled barrier rails with water prior to beginning work in the area protected by the rail. Avoid spillage of water from water filled barrier rail on the traveled way at all times.

625.03.01 General. The fourth paragraph of this Subsection of the Standard Specifications is hereby deleted and the following substituted therefore:

Immediately after removing guide posts, place and maintain salvaged guide posts in a temporarily installed condition or traffic cones at each guide post location until the new guide posts are installed. Salvaged guide posts or traffic cones will not be required at guide posts removed behind guardrail.

Immediately after removing mileposts, place and maintain salvaged mileposts in a temporarily installed condition until the new mileposts are installed.

625.03.05 Contractor Designed Traffic Control Plans. The second sentence of the second paragraph of this Subsection of the Standard Specifications is hereby deleted and the following substituted therefore:

The proposed traffic control plan shall be prepared and/or certified as to conformance with the above by a Professional Traffic Operation Engineer (PTOE), or a Traffic Control Supervisor certified by ATSSA or Department approved equivalent, and shall include the PTOE registration number or Traffic Control Supervisor certification number of the certifying person.

Provide 8 changeable message signs for the project 10 days prior to construction and coordinate content and location with the Engineer.

The use of Temporary Transverse Rumble Strips and advance warning signage for them will be required during approved speed reductions. Temporary rumble strips shall be spaced per the manufacturer recommendations and placed such that the last rumble strip is located 250 feet prior to the Work Zone Speed Limit sign (R2-1) in the typical traffic control layout, unless otherwise directed by the Engineer. Temporary Transverse Rumble Strips shall be placed and maintained in accordance with manufacturer specifications.

Temporary Transverse Rumble Strips shall be one of the following or approved equal:

- 1. ATM Removable Rumble Strips
- 2. RoadQuake 2 Temporary Portable Rumble Strips

To enhance safety and conspicuity a minimum of 2 trailer-mounted speed feedback signs along with yellow flashing beacons placed on the W3-5A signs shall be used during approved speed reductions. Coordinate location with the Engineer

The temporary regulatory speed limit should not be left in effect beyond the daily hours of operations unless the conditions for which the speed reduction was implemented continues to exist, or channeling devices are required to route traffic through the work zone area.

The original regulatory speed limit shall be resumed by posting new signs at the end of the work zone for each direction of traffic.

Flaggers are required for all truck ingress and egress locations and when deemed necessary for safety.

Flaggers will be required at major cross street intersections, unless otherwise approved.

For any traffic control operations that take place at night, the use of portable overhead lighting (trailer mounted balloon lights) will be mandatory at flagging stations, temporary signals, lane tapers and shifts, temporary crossovers, points of ingress/egress of construction traffic, and any other locations within the work zone that need the illumination for the safety of the traveling public as determined by the engineer. The trailer mounted balloon lights shall be a minimum of 2000 watts supply with a metal halide lighting source. Units shall be self-sufficient, easily relocated and adjusted, and capable of operating continuously 1 hour prior to sunset to 1 hour after sunrise. Place, relocate, and adjust trailer mounted balloon lights as directed.

625.04.01 Measurement. The first sentence of the third paragraph of this Subsection of the Standard Specifications is hereby deleted and the following substituted therefore:

Portable precast concrete barrier rail and alternative portable barrier rail will be measured for rental by the linear foot.

625.05.01 Payment. The second and third paragraphs of this Subsection of the Standard Specifications are hereby deleted and the following substituted therefore:

Partial payment for Rent Traffic Control Devices (Lump Sum) will be made according to Subsection 109.06.

SECTION 628 - MOBILIZATION

628.01.01 General. Add the following to the second paragraph of this Subsection of the Standard Specifications:

The amount of electricity supplied shall be 48kW and 240V.

SECTION 632 - PERMANENT PAINTED PAVEMENT MARKINGS

- **632.03.03 Surface Preparation.** The words "and type" in the second paragraph of this Subsection of the Standard Specifications are hereby deleted.
- **632.03.04 Application.** The word "epoxy" in the first sentence of the fourth paragraph of this Subsection of the Standard Specifications is hereby deleted.

The word "waterborne" in the first sentence of the second paragraph on page 445 of the Standard Specifications is hereby deleted.

The word "polyurea" in the first sentence of the twelfth paragraph on page 445 of the Standard Specifications is hereby deleted.

SECTION 633 – PAVEMENT MARKERS

633.03.03 Temporary Lane Line Marker Installation. The third paragraph of this Subsection of the Standard Specifications is hereby deleted and the following substituted therefore:

The patterns and spacing for the temporary pavement markers shall be as follows:

- 1. For broken lines, place groups of 3 markers spaced longitudinally 600 mm (24 in.) apart at 12 m (40 ft) intervals. For Curves less than or equal to 10,000 ft. place groups of 2 markers spaced longitudinally 600 mm (24 in.) apart at 6 m (20 ft) intervals.
- 2. For double yellow lines, place 2 markers side by side with a 100 mm (4 in.) separation between markers at 3 m (10 ft) intervals.
- 3. For the centerline in a one way passing zones, alternate between placing 2 markers side by side with a 100 mm (4 in.) separation between markers and placing 1 marker at 3 m (10 ft) intervals. Offset the single marker to the no passing side of the roadway.
 - 4. For edge lines, place markers at 6 m (20 ft) intervals.

SECTION 636 - TEMPORARY PAINTED PAVEMENT MARKING

636.02.01 General. The second, third, and fourth paragraphs of this Subsection of the Standard Specifications are hereby deleted and the following substituted therefore:

Use waterborne traffic paint material for temporary striping.

636.03.01 General. The second sentence of the last paragraph on page 455 of the Standard Specifications is hereby deleted.

The last sentence of the fourth paragraph on page 456 of the Standard Specifications is hereby deleted.

SECTION 637 - TEMPORARY POLLUTION CONTROL

This Section of the Standard Specifications is hereby deleted and the following substituted therefore:

DESCRIPTION

637.01.01 General. This work consists of the construction, installation, maintenance, and removal of temporary pollution control Best Management Practices (BMPs) in accordance with National Pollutant Discharge Elimination System (NPDES) Construction General Permit (CGP) requirements issued by the Nevada Division of Environmental Protection (NDEP) Bureau of Water Pollution Control (BWPC), and as directed. Unless noted otherwise, CGP shall refer to the NPDES CGP issued by NDEP BWPC. BMPs are intended to provide prevention, control, and abatement of water and air pollution to the maximum extent practicable from the first day of construction activities until relief of maintenance has been granted for the project.

Temporary pollution control and erosion control work shall conform to CGP requirements and NDOT's "Construction Site Best Management Practices (BMPs) Manual," hereinafter referred to as the Manual, and addenda thereto issued up to, and including, the date of advertisement of the contract. The Manual can be accessed

on the NDOT website. Adhere to the Manual's minimum requirements for the selection and implementation of construction site BMPs. Know, understand, and fully comply with the provisions of the Manual, Federal, State, and local regulations governing stormwater and non-stormwater discharges from both the project site and areas of disturbance outside the project limits during construction.

For projects requiring procurement of a CGP for stormwater discharges, a Stormwater Pollution Prevention Plan (SWPPP) shall be developed and implemented. The Department furnished "Stormwater Pollution Prevention Plan (SWPPP) Template for Construction Activities," Form 018-002SWPPP may be used to develop the SWPPP. The template form can be accessed on the NDOT website under the Environmental section - Stormwater Program or by request.

Refer to the Manual fact sheets for individual BMP requirements. BMPs requiring sizing or design criteria in accordance with the CGP or the Manual shall be designed by a Nevada Registered Civil Professional Engineer (PE), pursuant to NRS Chapter 625, and shall be included as an addendum to the SWPPP.

Refer to the NDEP BWPC website for a copy of the CGP and information pertaining to SWPPP development. Refer to the Environmental Protection Agency (EPA) Region 9 stormwater permitting website for a copy of the EPA CGP and information pertaining to SWPPP development.

The CGP includes and covers stormwater discharges from Department furnished material sources for general fill material, aggregate, and/or staging of a temporary asphalt or concrete batch plant operation dedicated solely to a specific contract. Install, inspect, and maintain temporary pollution control BMPs for these areas and include these areas in the SWPPP.

Be responsible for water quality monitoring of effluent for any Department furnished material sources where groundwater or accumulated stormwater will be discharged. Provide water quality monitoring results for the parameter in Table I a minimum of once per year for the duration of the project for each outfall associated with the dewatering discharge(s).

TABLE I

Parameter	Effluent Limit	Sample Type
рН	6.0 – 9.0 S.U.	Grab

Submit water quality monitoring results within 24 hours from the time of sampling. Water quality monitoring results failing to meet the numeric effluent limitations in Table I shall be documented in an exceedance report. Water quality monitoring exceedance reports shall include the following:

- 1. Project name, project number and location and/or physical address;
- 2. Name of receiving water:
- 3. Monitoring data from the current and previous monitoring events, if applicable;
- 4. Explanation of the situation, including what actions have been completed or will be completed to correct the violation; and
- 5. Contact name, title, and phone number.

Submit water quality monitoring exceedance reports to the Department's Stormwater Division Compliance and Enforcement Supervisor at (775) 888-7771 within 24 hours from the time of sampling.

The SWPPP document, including diagrams, maps, and calculations, shall be completed and implemented prior to commencement of earth disturbing activities. The official SWPPP shall remain on the project site or at an easily accessible location from the first day of erosion and sediment control installation activities until relief of maintenance has been granted for the project. A copy of the official SWPPP shall be made immediately available upon request to NDEP, EPA, NDOT, FHWA, or any other State, Tribal, or local agency with jurisdiction of stormwater discharges.

637.01.02 Water Pollution Control Manager. For projects requiring procurement of a CGP, designate a certified Water Pollution Control Manager (WPCM) who has successfully completed the "Water Pollution Control Manager" training class provided by the Associated General Contractors/Nevada Contractors Association. To register for this class, contact the Education and Training Director of the Associated General Contractors/Nevada Contractors Association Las Vegas. Submit a copy of the certificate demonstrating the WPCM's successful

completion of the training class. The WPCM shall maintain current standing with the training from the date of contract award until relief of maintenance has been granted for the project. Failure to maintain current certification status may result in the ceasing of all operations not related to maintaining public safety until a WPCM with valid certification is assigned to the project. Working days will continue to be counted.

The WPCM shall be knowledgeable in the principles and practices of the installation and maintenance of erosion and sediment controls in accordance with the CGP, the Manual, and as identified in the current SWPPP. The WPCM shall be capable of identifying existing and predictable effects of the contractor's operations, and shall have complete authority to direct the contractor's personnel and equipment to implement the requirements described herein.

The WPCM shall be an employee under direct supervision of the Contractor, and shall be responsible for developing, implementing, and updating the SWPPP. The WPCM shall be responsible for updating the SWPPP in accordance with the requirements of the CGP.

The WPCM shall be responsible for stormwater inspections and ensuring the installation, maintenance, and removal of temporary pollution control BMPs comply with the requirements of the CGP and SWPPP. The WPCM shall serve as the primary contact for issues related to the SWPPP, permits, or their implementation and shall be available by phone 24 hours a day and shall be capable of being on-site within 24 hours of notification of a deficiency from the first day of activities until relief of maintenance has been granted for the project.

The WPCM shall be responsible for reporting all illicit discharges or illicit connections to the storm sewer system found within the project limits immediately upon discovery. Refer to the CGP and NDEP's Spill Prevention website, in-state hotline at (775) 687-9485, or out-of-state hotline at (888) 331-6337 for additional reporting requirements.

637.01.03 Permits. Not all projects require the permits discussed in this Subsection.

Prepare any applicable discharge permit applications, including any required modifications and amendments thereto, in accordance with Subsection 107.02.

Contact the Department's Stormwater Division at (775) 888-7771 a minimum of 7 days prior to submitting the Notice of Intent (NOI) to obtain coverage under a CGP. The Stormwater Division will provide documentation summarizing NOI requirements.

When submitting a NOI, reference the Department Engineer's name as the appropriate Owner (NDOT) contact, the appropriate District address, and reference NDOT's Contract Number in the Site Name of the NOI. Ensure billing information of the NOI reflects the Operator (Contractor) to receive the invoice for annual permit renewal.

Construction activities may require simultaneous coverage under the CGP and the EPA CGP.

File a separate NOI with NDEP and/or EPA to apply for coverage under the appropriate CGP for land and earth disturbance areas outside of NDOT right-of-way and not displayed on the plans. Contractor furnished material sources, staging areas, plant sites, turnaround areas, or any other contractor caused ground disturbance outside the right-of-way and not shown on the plans are the Contractor's responsibility and shall be submitted under a NOI package separate from the ground disturbance within right-of-way and shown on the plan sheet details. As these separate CGPs are the sole responsibility of the Contractor, NDOT shall not be listed as an Owner or Operator. Submit a copy of all separate signed NOI certification statements. The Department is not responsible for delays caused by incomplete or inaccurate submittals to NDEP and/or EPA by the Contractor.

Upon notice of award initiate the procurement of permits and submit a copy of executed permits procured prior to commencement of earth disturbance activities requiring permitting.

Regardless of the permitting authority requirements, photograph and submit electronic color photo documentation of existing vegetation and pre-construction site conditions of the entire project, including areas outside of NDOT right-of-way subject to earth disturbance, prior to commencement of earth disturbing activities. Photograph and submit electronic color photo documentation of post-construction site conditions for all lands disturbed by construction activities, including areas outside of NDOT right-of-way, with the relief of maintenance request. All electronic photo documentation shall be date/time stamped.

For project requiring procurement of a CGP, submit a request for relief of maintenance only after completion of an inspection of the sediment and erosion control measures conducted during the final inspection in accordance with Subsection 105.16. Include a copy of the Notice of Termination request or request to transfer full CGP responsibilities to the Department with the relief of maintenance request. When requesting to transfer full CGP

responsibilities to the Department, submit a copy of the final SWPPP documenting current field conditions with the relief of maintenance request. Adhere to all permit requirements until relief of maintenance has been granted for the project.

637.01.04 Noxious Weed Management. Develop and follow a Noxious Weed Management Plan to prevent the establishment and spread of Nevada State listed noxious weeds per NRS 555 (available at <a href="http://agri.nv.gov/Plant/Noxious Weeds/Noxious Weeds/No

Submit a copy of the Noxious Weed Management Plan for review and approval at the pre-construction conference.

The management plan shall include a physical survey of noxious weeds, mapping of existing noxious weed populations, appropriate eradication/control methods based on weed type, location, applicator certification, monitoring, and retreatment as necessary. Include methods for keeping equipment, personnel, staging areas, construction and excavation sites, and roadways clear of noxious weed plants and seeds. The plan shall also address the treatment of weeds in topsoil salvage material.

Equipment leaving noxious weed infested areas shall be cleaned prior to moving to areas free from noxious weeds. Equipment coming into or leaving the project area shall be cleaned and the cleaning area kept clear of plant material and contaminated dirt to prevent weed spread. The cleaning method shall be as approved.

CONSTRUCTION

637.03.01 General. For projects requiring procurement of a CGP, furnish, install, and maintain in proper working condition a minimum of one rain gauge for every 10 miles or portion thereof within the project limits to determine the precipitation total for storm events. Install the rain gauges at a location within the project limits to be determined by the Contractor and approved by the Engineer. The WPCM shall inspect each rain gauge prior to anticipated storm events to verify the condition and ensure proper operation. The WPCM shall inspect each rain gauge and record rain gauge totals following each storm event. Following storm events, the WPCM shall perform construction site stormwater inspections in accordance with CGP requirements.

Installed rain gauges shall remain in place as permanent monitoring devices or be removed as directed.

Be responsible throughout the duration of the project for installing, constructing, inspecting, maintaining, replacing, removing, and disposing of the BMPs specified in the SWPPP, Temporary Working in Waterways Permits, and any other applicable permit. Installed BMPs shall perpetuate natural flow patterns and conveyances such that flooding or ponding is not caused inside or outside of the right-of-way or that may pose a hazard to motorists, pedestrians, or any other user.

For projects requiring procurement of a CGP and SWPPP development, perform a stormwater inspection of the construction site prior to the commencement of earth disturbing activities to ensure construction site BMPs are installed in accordance with the current SWPPP and adhere to the Manual's minimum requirements for the selection and implementation of construction site BMPs.

For projects requiring procurement of a CGP, perform and document stormwater inspections in accordance with the CGP requirements and as directed. The Contractor and Engineer shall perform simultaneous stormwater inspections when directed by the Engineer.

Repairs and/or placement of temporary erosion and sediment control measures, or correction of any CGP deficiency identified during a stormwater inspection, shall be conducted in accordance with the CGP requirements.

If failure to comply with CGP requirements results in a violation where fines, penalties, and/or any other monetary impacts are incurred by the Department or Contractor, penalties will be assessed in the amount of the incurred fines, penalties, and/or monetary impacts resulting from the violation in accordance with Subsection 107.01. The Department will deduct the amount of said penalties from any monies due.

Failure to comply with the temporary pollution control requirements contained herein may be considered a stormwater deficiency. Stormwater deficiencies will be assessed demerits according to the following schedule.

Stormwater Deficiency Category	
Failure to submit a copy of executed NOI documentation	1
Failure to make SWPPP easily accessible or make the SWPPP available upon request	
Failure to properly submit the NOI to NDEP/EPA	1

Failure to contact NDOT before submitting NOI for CGP coverage	5
Failure to submit an active SWPPP document when requesting to transfer full CGP responsibilities to the Department	5
Failure to install and maintain a rain gauge (if applicable)	5
Failure to submit required pre- or post- construction photo documentation (included in SWPPP upon transferring to the Department)	10
Failure to perform a construction site stormwater inspection prior to the commencement of earth disturbing activities	10
Failure to provide a WPCM with current certification status	20
Failure to submit a copy of a separate NOI for areas outside of right-of-way	20
Failure to obtain CGP Coverage	50

Pursuant to NRS 408.441 through 408.451, the Director may issue an order for compliance, commence a civil action, request the Attorney General to commence a criminal action, or seek injunctive relief.

Liquidated damages will be assessed for non-compliance with temporary pollution control requirements contained herein in accordance with Subsection 109.02. Failure to achieve and maintain compliance with temporary pollution control requirements may result in the ceasing of all operations not related to achieving compliance or maintaining public safety. Working days will continue to be counted and liquidated damages will be assessed during such cessation.

The Contractor is solely liable for any suspension of work and/or enforcement actions resulting from CGP violations. CGP non-compliance may result in termination of this Contract in accordance with Subsection 108.10.

Do not remove BMPs addressing stormwater discharge from areas subjected to earth disturbing activities until final stabilization per the CGP has been achieved or as directed. This may require BMPs be left in-place following the completion of construction activities. Properly maintain such BMPs, as specified in the Manual, and as directed, until relief of maintenance is granted for the project.

Land disturbance areas beyond those depicted in the contract documents resulting from Contractor construction activities shall undergo final stabilization at the Contractor's expense. These include, but are not limited to, staging areas, turnaround areas, employee parking areas, and areas of ingress and egress. Submit final stabilization plans for review and approval.

637.03.02 Dust Control. Develop, obtain, and pay for all State and local entity permits and fully comply with the terms specified therein. Furnish and apply water or chemical dust palliative for controlling dust on the areas designated and according to permit conditions. Use equipment and obtain water as specified in Subsection 107.21.

Control dust originating from traffic, plant, or construction operations either inside or outside the right of way at all times according to EPA, State, and local laws, ordinances, and regulations.

Consult the Manual fact sheets for appropriate dust palliative product selection. The use of dust palliatives containing cationic treatment chemicals is prohibited.

Mix and apply dust palliative as recommended by the manufacturer. Prepare the soil for application of dust palliative according to manufacturer instructions. Apply additional applications of dust palliative to control dust or as required by air quality regulating authorities.

Maintain all disturbed areas in a condition to prevent wind erosion and particulate emissions 24 hours a day, 7 days a week until the construction site is completely stabilized as shown on the plans and as required.

For contracts in Washoe or Clark Counties, provide a copy of the applicable Air Quality Management "Dust Control Permit" for construction activity prior to beginning work. Provide a copy of the final inspection and release from the applicable Air Quality Management "Dust Control Permit" upon completion of construction activities.

The geology in the project area may support erionite minerals (a fibrous mineral with similar health risk to asbestos). The applicable Air Quality Management "Dust Control Permit" for construction activity application requires the development of a Dust Control Mitigation Plan (DCMP). The fact that there may be erionite in soil and rock material in the area must be considered during the development and implementation of the DCMP and during health and safety planning. If, based on the scope of the project, no "Dust Control Permit" is required, the contractor is still required to prepare and follow a DCMP for this project. The DCMP must be designed to prevent visible dust due to project activities.

Immediate notification will be given in writing for failure to maintain adequate dust control and may result in immediate suspension of construction operations. If failing to remedy unsatisfactory dust control within 1 hour after receipt of such notice, the Engineer may immediately proceed to take necessary action to maintain dust control and the entire cost of this maintenance will be deducted from money due or to become due.

METHOD OF MEASUREMENT

637.04.01 Measurement. Temporary pollution control will be measured by the lump sum.

BASIS OF PAYMENT

637.05.01 Payment. The accepted quantities, measured as provided above, will be paid for at the contract price bid per unit of measurement for the pay items listed below that are shown in the proposal. Payment will be full compensation for the installation, ongoing maintenance, and removal of the work in accordance with stormwater requirements or as directed as prescribed in this Section.

Partial payments for temporary pollution control will be made as the work progresses. The Engineer will determine the reasonable payment percentage for each payment cycle. When requested, furnish invoices and receipts for actual costs. The amount paid on the next progress payment will be 50% of the amount determined.

A maximum amount of 5% of the contract amount will be paid for temporary pollution control during the progress of the work. Upon completion of all work on the project, payment of any amount bid for temporary pollution control in excess of 5% of the contract amount will be paid.

Payment will be made under:

Pay Item	Pay Unit
Temporary Pollution Control	Lump Sum

SECTION 701 - PORTLAND CEMENT

701.01.01 Materials Covered. In the second sentence of this Subsection of the Standard Specifications, the words "or Type IL" are hereby added after "Type IP".

701.03.01 Requirements. Type IL blended hydraulic cement shall conform to ASTM C595, except as follows:

- (a) Sulfate resistance shall be moderate (MS) or high (HS).
- (b) The cement used in the uniform blend shall meet the specification requirements outlined for Type II Portland cement.

SECTION 702 - CONCRETE CURING MATERIALS AND ADMIXTURES

702.03.05 Pozzolans. The first paragraph of this Subsection of the Standard Specifications is hereby deleted and the following substituted therefore:

Pozzolanic admixtures shall be Class F or Class N conforming to ASTM C618, except the loss on ignition shall not exceed 5%.

SECTION 703 - BITUMINOUS MATERIALS

703.03.02 Asphalt Cements. The reference to "AASHTO T316" throughout this Subsection of the Standard Specifications is hereby deleted and "ASTM D4402" is substituted therefore.

The test procedure for solubility, AASHTO T44, is hereby amended to allow the use of n-propyl bromide.

- **703.03.03 Cutback Asphalts.** The test procedure for solubility, AASHTO T44, is hereby amended to allow the use of n-propyl bromide.
- **703.03.04 Emulsified Asphalts.** This Subsection of the Standard Specifications is hereby deleted and the following substituted therefore:

The test procedure for solubility, AASHTO T44, is hereby amended to allow the use of n-propyl bromide.

When tolerances are expressed in terms of percent, the allowable deviation is calculated as the indicated percentage at the upper or lower specification limit, whichever is applicable.

Tests will be performed within 14 days from the date sampled.

Emulsions may be required to be diluted with water to the percentages of 70 and 30, 60 and 40, or 50 and 50 by mass. The values are specified as %Emulsion and %Added Water of the diluted mixture.

CATIONIC EMULSIFIED ASPHALTS

TEGT	TEST	Slow	Setting	TO! 5041105
TEST	METHOD	CSS-1	CSS-1h	TOLERANCE
Tests on Emulsion:				
Viscosity, Rotational Paddle @ 25 °C (77 °F), mPa·s	Nev. T762	45-220	45-220	None
Viscosity, Rotational Paddle @ 50 °C (122 °F), mPa·s	Nev. T762	_	_	None
Residue, %	Nev. T759	57 Min.	57 Min.	1.0
Storage Stability, 24 hr, %	Nev. T759	1 Max.	1 Max.	0.5
Sieve, %	Nev. T759	0.10 Max.	0.10 Max.	0.03
Cement Mixing, %	Nev. T759	2.0 Max.	2.0 Max.	0.2
Particle Charge	Nev. T759	Pass	Pass	None
pH	ASTM E70	_	_	None
Oil Distillate, % by volume	Nev. T759	_	_	None
Tests on Residue from Evaporation:				
Penetration @ 25 °C (77 °F), 100 g, 5 sec	Nev. T759	100-250	40-90	7.0%
Solubility, %	AASHTO T44	97.5 Min.	97.5 Min.	0.10
Ductility @ 25 °C (77 °F), 5 cm/min, cm	AASHTO T51	40 Min.	40 Min.	10%
Tests on Diluted Emulsion:	<u> </u>		•	
Residue, %, 70% and 30%	Nev. T759	40 Min.	40 Min.	1.0
Residue, %, 60% and 40%	Nev. T759	34 Min.	34 Min.	1.0
Residue, %, 50% and 50%	Nev. T759	29 Min.	29 Min.	1.0

CATIONIC EMULSIFIED ASPHALTS

TEAT	TEST	Medium Setting	TOLERANCE	
TEST	METHOD	CMS-2s	IOLERANCE	
Tests on Emulsion:				
Viscosity, Rotational Paddle @ 25 °C (77 °F), mPa·s	Nev. T762	_	None	
Viscosity, Rotational Paddle @ 50 °C (122 °F), mPa·s	Nev. T762	110-1020	None	
Residue, %	Nev. T759	60 Min.	1.0	
Storage Stability, 24 hr, %	Nev. T759	1 Max.	0.5	
Sieve, %	Nev. T759	0.10 Max.	0.03	
Cement Mixing, %	Nev. T759	_	0.2	
Particle Charge	Nev. T759	_	None	
рН	ASTM E70	2.0-5.0	None	
Oil Distillate, % by volume	Nev. T759	5.0-15.0	None	
Tests on Residue from Distillation:			•	
Penetration @ 25 °C (77 °F), 100 g, 5 sec	Nev. T759	100-250	7.0%	
Solubility, %	AASHTO T44	97.5 Min.	0.10	
Ductility @ 25 °C (77 °F), 5 cm/min, cm	AASHTO T51	_	10%	
Tests on Diluted Emulsion:			•	
Residue, %, 70% and 30%	Nev. T759	_	1.0	
Residue, %, 60% and 40%	Nev. T759	_	1.0	
Residue, %, 50% and 50%	Nev. T759	30 Min.	1.0	

CATIONIC EMULSIFIED ASPHALTS

TEST	TEST	Rapid Setting	Setting Quick Sett		TOLERANCE
IESI	METHOD	CRS-2nv	CQS-1nv	CQS-1h	TOLERANCE
Tests on Emulsion:					•
Viscosity, Rotational Paddle @ 25 °C (77 °F), mPa·s	Nev. T762	_	45-220	45-220	None
Viscosity, Rotational Paddle @ 50 °C (122 °F), mPa·s	Nev. T762	425-1200	_	_	None
Residue, %	Nev. T759	65 Min.	57 Min.	57 Min.	1.0
Storage Stability, 24 hr, %	Nev. T759	1 Max.	_	_	0.5
Demulsibility, %	Nev. T759	40 Min.	_	_	5%
Sieve, %	Nev. T759	0.10 Max.	0.10 Max.	0.10 Max.	0.03
Cement Mixing, %	Nev. T759	_	25 Min. (a)	_	None
Particle Charge	Nev. T759	Pass	Pass	Pass	None
Oil Distillate, % by volume	Nev. T759	3 Max.	_	_	None
Tests on Residue from Evaporation:					•
Penetration @ 25 °C (77 °F), 100 g, 5 sec	Nev. T759	60-100	40-90	40-90	7.0%
Solubility, %	AASHTO T44	97.5 Min.	97.5 Min.	97.5 Min.	0.10
Ductility @ 25 °C (77 °F), 5 cm/min, cm	AASHTO T51	40 Min.	40 Min.	40 Min.	10%
Tests on Diluted Emulsion:				•	
Residue, %, 70% and 30%	Nev. T759	_	40 Min.	40 Min.	1.0
Residue, %, 60% and 40%	Nev. T759	_	34 Min.	34 Min.	1.0
Residue, %, 50% and 50%	Nev. T759	_	29 Min.	29 Min.	1.0

⁽a) If the amount of breakage is significant enough to impede the flow of water through the testing screen, thus making it impossible to calculate a result, the test will be considered passing.

Cationic emulsified asphalts not conforming to the requirements specified herein will be assessed demerits according to the following schedule.

TEST	INCREMENT	DEMERITS
Viscosity, CSS-1, CSS-1h, CQS-1nv, CQS-1h	4.5 mPa·s above maximum or below minimum to 30 mPa·s	1
Viscosity, CSS-1, CSS-1h, CQS-1nv, CQS-1h	Below 30 mPa·s	10
Viscosity, CRS-2nv	5 mPa·s above maximum or below minimum	1
Viscosity, CMS-2s	4.5 mPa·s above maximum or below minimum to 30 mPa·s	1
Viscosity, CMS-2s	Below 30 mPa·s	21
Residue, %	1 % below minimum	2
Demulsilbility, %	1 % below minimum	2
Sieve, %	0.1 % above maximum	1
Cement Mixing, %, CSS-1, CSS-1h	0.5 % above maximum	1
Cement Mixing, %, CQS-1nv	Below minimum	21
Particle Charge	Fail	21
Oil Distillate, %	0.25 % above maximum or below minimum	2
Penetration	0.1 mm above maximum or below minimum	1
Solubility, %	0.01 % below minimum	1

ANIONIC EMULSIFIED ASPHALTS

TEST	TEST	SLOW SETTING		TOLERANCE
IESI	METHOD	SS-1	SS-1h	TOLERANCE
Tests on Emulsion:				
Viscosity, Rotational Paddle @ 25 °C (77 °F), mPa·s	Nev. T762	45-220	45-220	None
Residue, %	Nev. T759	57 Min.	57 Min.	1.0
Storage Stability, 24 hr, %	Nev. T759	1 Max.	1 Max.	0.5
Sieve, %	Nev. T759	0.10 Max.	0.10 Max.	0.03
Cement Mixing, %	Nev. T759	2.0 Max.	2.0 Max.	0.2
Tests on Residue from Distillation:				
Penetration @ 25 °C (77 °F), 100 g, 5 sec	Nev. T759	100-200	40-90	7.0%
Solubility, %	AASHTO T44	97.5 Min.	97.5 Min.	0.10

Ductility @ 25 °C (77 °F), 5 cm/min, cm	AASHTO T51	40 Min.	40 Min.	10%
Tests on Diluted Emulsion:				
Residue, %, 70% and 30%	Nev. T759	40 Min.	40 Min.	1.0
Residue, %, 60% and 40%	Nev. T759	34 Min.	34 Min.	1.0
Residue, %, 50% and 50%	Nev. T759	29 Min.	29 Min.	1.0

Anionic emulsified asphalts not conforming to the requirements specified herein will be assessed demerits according to the following schedule.

TEST	INCREMENT	DEMERITS
Viscosity	4.5 mPa·s above maximum or below minimum to 30 mPa·s	1
Viscosity	Below 30 mPa·s	10
Residue, %	1 % below minimum	2
Sieve, %	0.1 % above maximum	1
Cement Mixing, %	0.5 % above maximum	1
Penetration	0.1 mm above maximum or below minimum	1
Solubility,%	0.01 % below minimum	1

LATEX MODIFIED RAPID SETTING EMULSIFIED ASPHALT

TEST	TEST METHOD	LMCRS-2h	TOLERANCE
Tests on Emulsion:	<u>.</u>		
Viscosity, Rotational Paddle @ 50 °C (122 °F), mPa·s	Nev. T762	425-1200	None
Residue, %	Nev. T759	65 Min.	1.0
Storage Stability, 24 hr, %	Nev. T759	1 Max.	0.5
Demulsibility, %	Nev. T759	40 Min.	5%
Sieve, %	Nev. T759	0.30 Max.	0.03
Particle Charge	Nev. T759	Pass	None
Tests on Residue from Evaporation:	·		
Penetration @ 25 °C (77 °F), 100 g, 5 sec	Nev. T759	40-90	7%
Torsional Recovery, %	Nev. T757	22 Min.	None
Ductility @ 25 °C (77 °F), 5 cm/min, cm	AASHTO T51	40 Min.	10%

Latex modified emulsified asphalt not conforming to the requirements specified herein will be assessed demerits according to the following schedule.

TEST	INCREMENT	DEMERITS
Viscosity	5 mPa·s above maximum or below minimum	1
Residue, %	1% below minimum	2
Demulsibility, %	1% below minimum	2
Sieve, %	0.1% above maximum	1
Particle Charge	Fail	21
Penetration	0.1 mm above maximum or below minimum	1
Torsional Recovery, %	1% below minimum	1

POLYMER MODIFIED PAVEMENT SEALANT

TEST	TEST METHOD	PMPS-h	TOLERANCE
Tests on Emulsions:	<u>.</u>		
Viscosity, Rotational Paddle @ 50 °C (122 °F), mPa·s	Nev. T762	425-1200	None
Residue, %	Nev. T759	65 Min.	1.0
рН	ASTM E70	4.0 Max.	None
Sieve, %	Nev. T759	0.1 Max.	0.03
Oil Distillate, % (a)	Nev. T759	0.5 Max.	None
Tests on Residue from Evaporation:	<u>.</u>		
Penetration @ 4 °C (39.2 °F), 200 g, 60 sec	Nev. T759	20-70	7.0%
Elastic Recovery @ 25 °C (77 °F), %	AASHTO T301	60 Min.	None

Tests on Latex:			
Specific Gravity	ASTM D1475	1.08-1.15	None
Tensile Strength, die C dumbbell, psi (b)	ASTM D412	500 Min.	None
Change in mass in rejuvenating agent, %, 48 hour exposure @ 40°C (104°F)	Nev. T747	40% Max. intact film	None
Tests on Rejuvenator:			
Kinematic Viscosity @ 60 °C, mm²/s (140 °F, cSt)	AASHTO T201	50-175 (50-175)	2%
Flash Point, °C (°F)	AASHTO T48	193 Min. (380 Min.)	8 °C (15 °F)
Saturate, %	ASTM D2007	30 Max.	None
Asphaltenes, %	ASTM D2007	1.0 Max.	None
Weight Change, %	AASHTO T240	6.5 Max.	None
Viscosity Ratio	AASHTO T240	3.0 Max.	None

⁽a) Reduce the temperature on the lower thermometer to 177 ± 5 °C (350 ± 10 °F) and maintain this temperature for 20 minutes.

Polymer modified pavement sealant not conforming to the requirements specified herein will be assessed demerits according to the following schedule.

TEST	INCREMENT	DEMERITS
Viscosity	5 mPa·s above maximum or below minimum	1
Residue, %	1% below minimum	2
Sieve, %	0.1 above maximum	1
Oil Distillate, %	0.25% above maximum	2
Penetration	0.1 mm above maximum or below minimum	1
Elastic Recovery, %	1% below minimum	1

POLYMER MODIFIED REJUVENATING EMULSION

TEST	TEST METHOD	PMRE-h	TOLERANCE
Tests on Emulsion:			•
Viscosity, Rotational Paddle @ 50°C (122°F), mPa·s	Nev. T762	425-1200	None
Residue, %	Nev. T759	65 Min.	1.0
рН	ASTM E70	4.0 Max.	None
Sieve, %	Nev. T759	0.1 Max.	0.03
Oil Distillate, % (a)	Nev. T759	0.5 Max.	None
Tests on Residue from Evaporation:			
Penetration @ 25 °C (77 °F), 100 g, 5 sec	Nev. T759	70-120	7.0%
Torsional Recovery, %	Nev. T757	30 Min.	None
Softening Point, °C (°F)	AASHTO T53	54.5 Min. (130 Min.)	1 °C (2 °F)
Tests on Rejuvenator:	<u> </u>		
Kinematic Viscosity @ 60 °C, mm²/s (140 °F, cSt)	AASHTO T201	50-175 (50-175)	2%
Flash Point, °C (°F)	AASHTO T48 193 Min. (380 Min.)		8 °C (15 °F)
Saturate, %	ASTM D2007 30 Max.		None
Asphaltenes, %	ASTM D2007 1.0 Max.		None
Weight Change, %	AASHTO T240	6.5 Max.	None
Viscosity Ratio	AASHTO T240	3.0 Max.	None

⁽a) Reduce the temperature on the lower thermometer to 177 ± 5°C (350 ± 10°F) and maintain this temperature for 20 minutes.

Polymer modified rejuvenating emulsion not conforming to the requirements specified herein will be assessed demerits according to the following schedule.

TEST	INCREMENT	DEMERITS
Viscosity	5 mPa·s above maximum or below minimum	1
Residue, %	1% below minimum	2

⁽b) Samples for tensile strength in accordance with ASTM D412 shall be cut using a die dumbbell at a crosshead speed of 20 cm/min.

Sieve, %	0.1 above maximum	1
Oil Distillate, %	0.25% above maximum	2
Penetration	0.1 mm above maximum or below minimum	1
Torsional Recovery, %	1% below minimum	1
Softening Point	0.5°C (1°F) below minimum	1

CQS-TRnv EMULSIFIED ASPHALT

TEST	TEST METHOD	CQS-TRnv	TOLERANCE
Tests on Emulsion:			•
Viscosity, Rotational Paddle @ 25°C (77°F), mPa·s	Nev. T762	45-220	None
Residue, % by mass	Nev. T759	57 Min.	1.0
Sieve, %	Nev. T759	0.10 Max.	0.03
Particle Charge	Nev. T759	Pass	None
Cement Mixing, %	Nev. T759	25.0 Min. (a)	None
Rubber Content, % by mass of residual asphalt	(b)	5.0 Min.	None
Tests on Residue from Evaporation:			
Penetration, 25°C (77°F), 100g, 5 sec	Nev. T759	40-90	7%
Ductility, 25°C (77°F), 5 cm/min, cm	AASHTO T51	40 Min.	10%
Solubility, %	AASHTO T44	97.5 Min.	0.10
Tests on Diluted Emulsion:			
Residue, % by mass, 70:30	Nev. T759	40 Min.	1.0
Residue, % by mass, 60:40	Nev. T759	34 Min.	1.0
Residue, % by mass, 50:50	Nev. T759	29 Min.	1.0

⁽a) If the amount of breakage is significant enough to impede the flow of water through the testing screen, thus making it impossible to calculate a result, the test will be considered passing.

CQS-TRnv emulsified asphalt not conforming to the requirements specified herein will be assessed demerits according to the following schedule.

TEST	INCREMENT	DEMERITS
Viscosity	4.5 mPa·s above maximum or below minimum to 30 mPa·s	1
Viscosity	Below 30 mPa·s	10
Residue	1% below minimum	2
Sieve	0.1% above maximum	1
Cement Mixing	Below 25.0%	21
Particle Charge	Fail	21
Penetration	0.1 mm above maximum or below minimum	1
Solubility	0.01% below minimum	1

QUICK SETTING AND QUICK SETTING REJUVENATING EMULSIONS

TEST	TEST METHOD	QSE	QSRE	TOLERANCE
Tests on Emulsion:				•
Viscosity, Rotational Paddle @ 25°C (77°F), mPa⋅s	Nev. T762	65-330	65-330	None
Residue, %	Nev. T759	65 Min.	65 Min.	1.0
Sieve, %	Nev. T759	0.10 Max.	0.10 Max.	0.03
pH	ASTM E70	4.0 Max.	4.0 Max.	None
Storage Stability, 24-h, %	Nev. T759	1.0 Max.	_	0.5
Oil Distillate, %	Nev. T759	0.5 Max	0.5 Max	None
Tests on Diluted Emulsion:				
Residue, %, 60% and 40%	Nev. T759	39 Min.	39 Min.	1.0
Residue, %, 50% and 50%	Nev. T759	33 Min.	33 Min.	1.0
Tests on Residue from Evaporation:				

⁽b) Certificates of compliance provided for the material shall certify that the minimum rubber content is present.

Penetration @ 25°C (77°F), 100 g, 5 sec	Nev. T759	40 Max.	45 Max.	7.0 %
Softening Point, °C (°F)	AASHTO T53	57 Min. (135 Min.)	54.5 Min. (130 Min.)	1°C (2°F)
Asphaltenes, %	ASTM D2007	24 Min.	24 Min.	None
Tests on Rejuvenating Agent:				
Kinematic Viscosity @ 60 °C, mm²/s (140 °F, cSt)	AASHTO T201	_	50-175 (50-175)	2%
Flash Point, °C (°F)	AASHTO T48	_	193 Min. (380 Min.)	8°C (15°F)
Saturate, %	ASTM D2007	_	30 Max.	None
Asphaltenes, %	ASTM D2007	_	1.0 Max.	None
Weight Change, %	AASHTO T240	_	6.5 Max.	None
Viscosity Ratio	AASHTO T240	_	3.0 Max.	None

QSE and QSRE emulsions not conforming to the requirements specified herein will be assessed demerits according to the following schedule.

TEST	INCREMENT	DEMERITS
Viscosity	4.5 mPa·s above maximum or below minimum to 30 mPa·s	1
Viscosity	Below 30 mPa·s	10
Residue, %	1% below minimum	2
Sieve, %	0.1% above maximum	1
Oil Distillate, %	0.25% above maximum	2
Penetration	0.1 mm above maximum	1
Softening Point	0.5°C (1°F) below minimum	1

PMCQS-1nv EMULSIFIED ASPHALT

TEST	TEST METHOD	PMCQS-1nv	TOLERANCE
Tests on Emulsion:			
Viscosity, Rotational Paddle @ 25°C (77°F), mPa·s	Nev. T762	45-220	None
Residue, % by mass	Nev. T759	64 Min.	1.0
Storage Stability, 24-hour, %	Nev. T759	1 Max.	0.5
Sieve, %	Nev. T759	0.30 Max.	0.03
Particle Charge	Nev. T759	Pass	None
Polymer Content, % by mass of residual asphalt	(a)	3.0 Min.	None
Tests on Residue from Evaporation:			
Penetration, 25°C (77°F), 100g, 5 sec	Nev. T759	40-90	7%
Softening Point, °C (°F)	AASHTO T53	60 (140) Min.	None
Torsional Recovery, %	Nev. T757	22 Min.	None
Ductility, 25°C (77°F), 5 cm/min, cm	AASHTO T51	40 Min.	10%

⁽a) Certificates of compliance provided for the material shall certify that the minimum polymer content is present.

PMCQS-1nv emulsified asphalt not conforming to the requirements specified herein will be assessed demerits according to the following schedule.

TEST	INCREMENT	DEMERITS
Viscosity	4.5 mPa·s above maximum or below minimum to 30 mPa·s	1
Viscosity	Below 30 mPa·s	10
Residue	1% below minimum	4
Sieve	0.1% above maximum	1
Particle Charge	Fail	21
Penetration	0.1 mm above maximum or below minimum	1
Softening Point	0.5°C (1°F) below minimum	2
Torsional Recovery	1% below minimum	2

SECTION 704 - BASE AGGREGATES

704.03.02 Type 1 Class A Aggregate Base. Add the following line to the gradation specification:

Sieve Size	Percent Passing by Mass
19 mm (3/4 in.)	70-95

704.03.03 Type 1 Class B Aggregate Base. Add the following line to the gradation specification:

Sieve Size	Percent Passing by Mass
19 mm (3/4 in.)	

704.03.11 Granular Backfill. In the first paragraph of this Subsection of the Standard Specifications the requirement for **Percent Passing by Mass** for **Sieve Size** 600 μ m (No. 30) of "20–100" is hereby deleted and "10–100" substituted therefore.

SECTION 706 - AGGREGATES FOR PORTLAND CEMENT PRODUCTS

706.03.01 Coarse Aggregate. The fifth row of the second table on page 532 of the Standard Specifications is hereby deleted and the following added to the third table on page 532:

Clay Lumps	AASHTO T112	0.3% Max.
	1	******

706.03.02 Lightweight Aggregate. The third row of the second table on page 533 of the Standard Specifications is hereby deleted and the following added to the third table on page 533:

Clay Lumps	AASHTO T112	2% Max.
------------	-------------	---------

706.03.03 Fine Aggregate. The fourth row of the first table on page 534 of the Standard Specifications is hereby deleted and the following added to the second table on page 534:

Clay Lumps	AASHTO T112	1% Max.
------------	-------------	---------

SECTION 722 - WATER

722.02.02 Sampling. Submit a 1 quart sample, of each proposed source, for testing a minimum of 15 working days before the start of cold recycle or micro-surfacing operations. Obtain and ship in clean plastic containers that are carefully packed and labeled.

722.03.01 Concrete Use. This Subsection of the Standard Specifications is hereby deleted and the following substituted therefore:

Water shall be clean, clear, and potable. As an alternative to potable water, submit certified test results demonstrating the water meets the requirements of ASTM C1602, including Table 2.

SECTION 732 - PAVEMENT MARKING FILM

732.03.04 Thermoplastic. The first sentence of paragraph 14 of subparagraph (b) on page 602 of the Standard Specifications is hereby deleted and the following substituted therefore:

The preformed thermoplastic marking materials, for use as transverse or longitudinal markings as well as legends, arrows, and symbols shall be available in rolls or sheets.

SECTION 730 - TRAFFIC BEADS

730.02.01 Requirements. Provide certified independent laboratory test results verifying the glass used for beads or reflective elements does not contain heavy metals in excess of 200 parts per million of arsenic or lead, determined in accordance with Environmental Protection Agency testing methods 3052, 6010B, or 6010C. Provide test results for every 50,000 pounds of beads or elements, or portion thereof. Provide a unique numbering system to identify each batch of beads and the related test results. Submit test results with each load of beads that are delivered.

The words "Type I" are hereby added to the beginning of the first sentence of the seventh paragraph of this Subsection of the Standard Specifications.

The words "Type II" are hereby added to the beginning of the first sentence of the eighth paragraph of this Subsection of the Standard Specifications.

The last two paragraphs on page 595 of the Standard Specifications are hereby deleted and the following substituted therefore:

(b) Glass Beads for Waterborne Paint. The glass beads shall be colorless, clean, transparent, and free of milkiness, excessive air bubbles, surface scarring, and scratching. The beads shall be spherical in shape and at least 80% shall be true spheres when tested according to ASTM D1155, Procedure A or Microfiche Reader method.

In the sixth paragraph on page 596 of the Standard Specifications, add the following to the bottom of the gradation requirement:

Pan 0-2

SECTION 732 - PAVEMENT MARKING FILM

732.03.04 Thermoplastic. The first sentence of paragraph 14 of subparagraph (b) on page 602 of the Standard Specifications is hereby deleted and the following substituted therefore:

The preformed thermoplastic marking materials, for use as transverse or longitudinal markings as well as legends, arrows, and symbols shall be available in rolls or sheets.

NEVADA DEPARTMENT OF TRANSPORTATION

SUPPLEMENTAL NOTICE TO CONTRACTORS NO. 1

Contract 3930

Reference is made to Project SPSR-0659(004), on SR 659, McCarran Blvd., in Washoe County, upon which bids will be received until 1:30 p.m., PDT, on the 7th day of July 2022, and opened publicly on that date at the above hour.

Prospective bidders are hereby directed to remove and destroy plan sheet SD1 and replace it with the attached same numbered sheet with Revision 1 dated 6/28/2022. The following is a brief explanation of the changes:

Sheet SD1. Corrected Note – Green Paint to Be Paid for as Epoxy Pavement Striping (Varies)

KRISTINA SWALLOW, P.E., DIRECTOR Nevada Department of Transportation 1263 South Stewart Street Carson City, Nevada 89712

THE END

06/29/2022

Contract #3930 Page 1

- LEGEND -

04 4

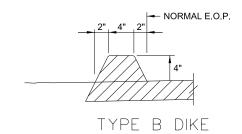
- CLASS AA CONCRETE

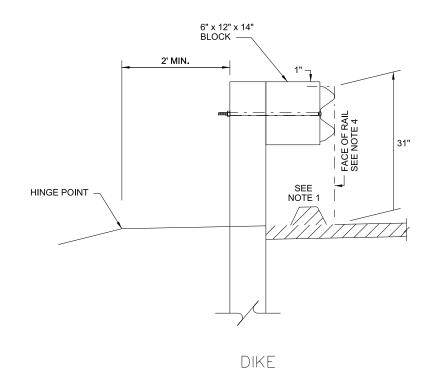


- PLANTMIX BITUMINOUS, DENSE-GRADE

NOTES:

- When dike or curb is placed under Midwest Guardrail System, the maximum height of the dike or curb shall be 6-inches. Mountable dike or curb should not be used.
- Fill and compact with shouldering material to top back of curb as directed by the Engineer.
- 3. 12-inch blockouts must be used for these applications. 8-inch blockouts are not allowed.
- 4. Dike or curb must be kept behind the face of rail.





$\sqrt{1}$

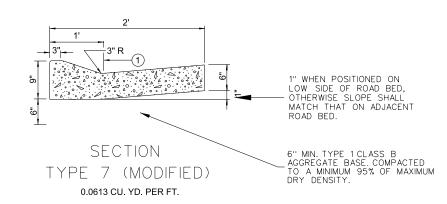
REVISED 6/28/2022 - SUPPLEMENTAL #1
GREEN PAINT TO BE PAID FOR
AS EPOXY PAVEMENT STRIPING (VARIES)

NOTES:

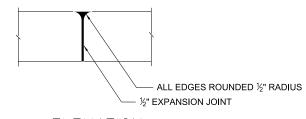
- When distance between back of curb on islands is 4-feet or less, use 4-inches of class A or AA concrete island paving and 2-inches of aggregate base.
- 2. Concrete shall be class A or AA.
- 3. Concrete unit volume for information only.

LEGEND:

1)- THIS LINE SHOULD BE USED TO DIMENSION OFFSETS



BID ITEM	UNIT	DESCRIPTION	QUANTITY
3020140	CUYD	TYPE 1 CLASS B AGG. BASE	15.0



ELEVATION

TYPICAL EXPANSION JOINT DETAIL

 STATE
 PROJECT NO.
 COUNTY
 SHEET NO.

 NEVADA
 SPSR-0659(004)
 WASHDE
 SD1

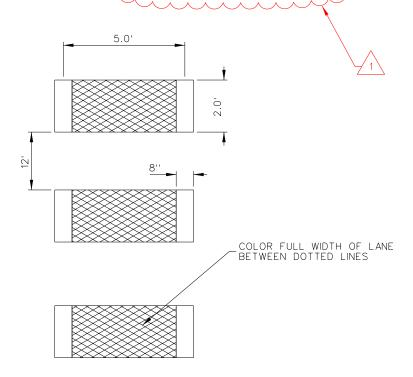
- LEGEND -




- GREEN PAINT

NOTES:

- GREEN COLORING MEETING THE CROMATICITY COORDINATED IN THE FHWA MEMO, "INTERIM APPROVAL FOR OPTIONAL USE OF GREEN COLORED PAVEMENT FOR BIKE LANES".
- GREEN PAINT TO BE PAID FOR AS EPOXY PAVEMENT STRIPING (VARIES).





8" DOTTED WHITE BIKE LINE (BIKE CONFLICT ZONE)

STATE OF NEVADA DEPARTMENT OF TRANSPORTATION

SR 659 SPECIAL DETAILS

Transportation Management Plan

SR-659 McCarran Blvd., Washoe County Milepost 17.05 to 17.90

Mill and Fill



May 2022



Nevada Department of Transportation 1263 S. Stewart Street Carson City, Nevada 89712

Prepared By: Dante Sanguineti, P.E.

Executive Summary

This project consists of mill and fill along SR-659, McCarran Blvd. This route is a principal arterial with three 12-foot lanes per direction, 1-3 feet interior shoulders, and 8-foot typical bike lanes on the exterior shoulders for both directions. The posted speed limit is 45 mph throughout the project area. The heavy truck percentage is 1.8% for the roadway.

This Transportation Management Plan (TMP) will describe the transportation management strategies developed throughout the course of this project. The strategies developed include the Maintenance of Traffic Plan and the Transportation Operations Plan.

TMP Roles and Responsibilities

TMP Coordinator

The Nevada Department of Transportation's (NDOT) Project Coordinator for this project is Allisa Root. Dante Sanguineti will serve as the Transportation Management Plan (TMP) Project Manager and is responsible for the overall development of the TMP.

Allisa Root Office: (775) 888-7859 aroot@dot.nv.gov Dante Sanguineti Office: (775) 888-7817 dsanguineti@dot.nv.gov

TMP Team

The TMP Team is comprised of the individuals who have been involved in the development and review of the TMP. The TMP team consisted of Allisa Root (Maintenance and Asset Management), Dante Sanguineti (Maintenance and Asset Management), Ryan Hornback (Resident Engineer), Mike West (Constructability), Craig Hutton (Constructability) and Jeff Bickett (Traffic Operations).

TMP Implementation Task Leaders

The following are some of the implementation responsibilities of Task Leaders as defined in this TMP:

NDOT Resident Engineer

- 1. Approve staging areas.
- 2. Coordinate with other construction activity in the general area of this project.
- 3. Enforce the contract limitations of operations.
- 4. Review the safety of in-place traffic control and contractor operations.
- 5. Provide construction information to District II so that they can place it on the 511 website.
- 6. Identify additional emergency contacts.

Contractor

- 1. Choose staging areas.
- 2. Coordinate with other construction activity in the general area of this project.
- 3. Design and submit traffic control plans.
- 4. Provide traffic control supervision and inspection.

Emergency Contacts

Bhupinder Sandhu, Asst. District II Engineer: (775) 888-7708 Office; (775) 434-3458 Cell phone Ryan Hornback, Resident Engineer: (775) 888-3025 Office; (775) 434-4983 Cell phone William Hurlburt, Assistant Resident Engineer (775) 888-3025 Office; (775) 443-7724 Cell phone

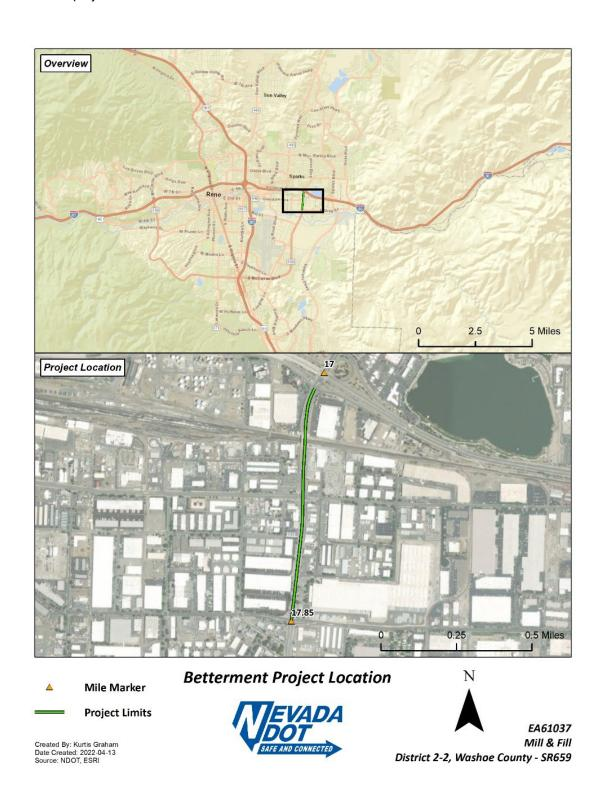
Additional emergency contacts will be identified at the Pre-Construction Meeting.

Project Description

The project consists of mill and fill SR-659, McCarran Blvd.

Project Type

This is a betterment project and is state funded.



General Schedule and Timeline

This project is anticipated to begin construction in the fall of 2022. The contractor will be allowed thirty (30) working days for this project.

Existing and Future Conditions

The following traffic analysis is provided as a recommendation/guidance. This is not to supersede the 108.04 of the Special Provision. Please refer to that section for the contract Limitations of Operations in development of the Traffic Control Plan.

SR-659 (McCarran Blvd) in the project area is a principal arterial with three 12-foot lanes per direction, 1-3 feet interior shoulders, and 8-foot typical bike lanes on the exterior shoulders for both directions. The directional traffic is separated by raised curb median. The intersections of SR-659 with Grey St, Glendale Ave, Nugget Ave, and the I-80 Eastbound off-ramp are all signalized. All other intersections and driveways are Two-Way Stop-Controlled (TWSC) with SR-659 as the major roadway. The posted speed limit is 45 mph throughout the project area. The heavy truck percentage is 1.8% for the roadway.

The typical morning peak hour traffic volumes on SR-659 are 1,930 vehicles per hour (vph) northbound and 1,269 vph southbound. The morning peak traffic periods are from 6:00 AM to 9:00 AM northbound and 8:00 AM to 12:00 PM southbound. The afternoon peak hour traffic volumes are 1,276 vph northbound and 1,865 vph southbound. The afternoon peak traffic periods are from 12:00 PM to 5:00 PM southbound and 3:00 PM to 6:00 PM northbound.

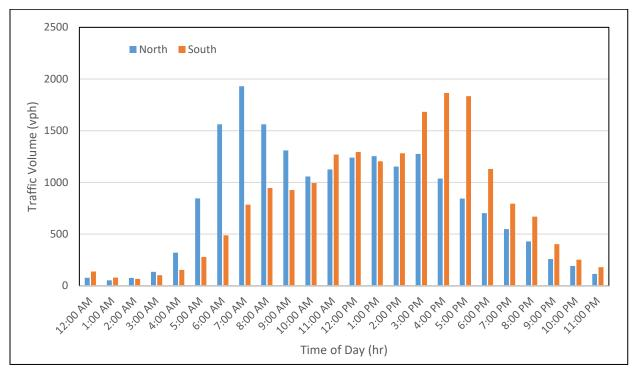


Figure 1: Typical Weekday Traffic Characteristics on SR-659

Traffic Operations recommends the following:

One lane per direction should always be opened to traffic.

Northbound:

Two lanes recommended from 5:00 AM to 6:00 AM and 9:00 AM to 7:00 PM

Three lanes recommend from 6:00 AM to 9:00 AM

Southbound:

Two lanes recommended from 7:00 AM to 3:00 PM and 6:00 PM to 8:00 PM

Three lanes recommend from 3:00 PM to 6:00 PM

Stakeholder Concerns/Issues

Project stakeholders and organizations potentially affected by the project include:

- Nevada DOT
- Washoe County
- Washoe County School District
- Local utility companies
- Nevada State Police: Division of Highway Patrol (NHP)
- Federal Highway Administration (FHWA)
- Adjacent local and commercial businesses
- · Adjacent residents
- Emergency Medical Services

Stakeholder traffic concerns and issues, including those by the community and business representatives, known are:

- Delays to traffic and increased travel times
- Impacts to pedestrians and bicyclists
- Construction noise impacts on residents adjacent to the roadway
- Inconvenience to access local businesses and residences

Work Zone Impacts Assessment Report

Qualitative Summary of Anticipated Work Zone Impacts

This work is expected to have impacts on mobility. The work on SR-659 is expected to have lane closures in each direction. In order to mitigate impacts to the motorist, lane closures will be limited to nighttime hours and will be coordinated with the adjacent work zone. Backups should be planned for by utilizing advanced signing, warnings on changeable message signs, and public notifications advising motorist to utilize alternate routes whenever possible.

A work zone impact assessment will be developed throughout construction. This ongoing assessment will include daily field surveys that monitor traffic mobility, evaluation of work safety records, and daily evaluation of stakeholder and public complaints. Upon review of the assessments, NDOT and the contractor may choose to modify the traffic control to improve deficiencies as appropriate.

Construction Approach/Phasing/Staging Strategies

This project will be completed using lump sum traffic control, submitted by the contractor, and approved by the Resident Engineer.

Regardless of traffic control operations, traffic will not be stopped for more than a 20-minute duration and will not be delayed for more than a total of 30 minutes.

One lane of public traffic in each direction shall be open at all times and all lanes shall be open to traffic during non-working hours.

Flaggers are required for all truck ingress and egress locations and for cross street intersections when deemed necessary and directed for safety.

Provide a minimum of 8 changeable message signs for the project 10 days prior to construction and coordinate content and location with the Resident Engineer.

Flashing beacons shall be used with W4-2 lane reduction signs for any lane closures.

Traffic control operations that take place at night, the use of portable overhead trailer mounted balloon lighting will be mandatory as determined and specified in 625 of the Special Provisions.

Work Zone Impacts Management Strategies

A variety of management strategies may be deployed to minimize disruption to traffic and maintain a safe working environment. Suggested strategies to minimize impacts are documented in Table 1 (temporary traffic control), Table 2 (traffic operations control), and Table 3 (public information) as shown below:

	Tab	le 1- Temporary Traffi	• •	ategies		
A. Control Strategies B. T		B. Traffic Control De	B. Traffic Control Devices		C. Project Coordination, Contracting, and Innovative Construction Strategies	
Construction phasing/staging		Temporary signs		Project Cool	dination	
Lane shifts or closures		 Warning 		• Co	oordination with other projects	
Two-way traffic on one side of	divided facility	 Regulatory 	,	• Ut	ilities coordination	
(crossover)		Changeable messag	e signs	• Ri	ght-of-Way coordination	
Night work		Arrow panels		• Co	oordination with other transportation	
Weekend work		Channelizing devices	S	infrastructure		
Pedestrian/bicycle access imp	rovements	Flaggers and uniforn				
Business access improvement	S	officers				
		Lighting devices				
		Table 2- Transporta				
A. Demand Management Strategies	B. Corridor/N Strategies	letwork Management	C. Work Zone Safe Management Strat		D. Traffic/Incident Management and Enforcement Strategies	
	Bicycle Acce Pedestrian A		Construction safety supervisors/inspec		Incident/emergency management coordinator	
	Turn restrictions		TMP monitor/inspe	onitor/inspection team		
			Team meetings		plan	
			Warning lights		Dedicated (paid) police presence	
					Increased penalties for work zone violations	
		Table 3- Public	Information (PI)			
Press releases/media alerts (D	one by Headqua	irters) as appropriate	Changeable Mo	essage Signs (CMS)	
Coordination with media, schools, businesses, and/or emergency services as appropriate		Highway inform	nation network	(web-based)		
		511 traveler information systems (wireless, handhelds)				
services as appropriate Work Zone safety highway sigi			OTT HAVOIOT IIII		mo (milotoo, namanoido)	

Selected Alternative

The selected alternative for work will be completed using lump sum traffic control submitted by the contractor and approved by the Resident Engineer. Traffic control plans submitted by the contractor will be subject to the construction restrictions and limitations as written in the Special Provisions.

TMP Monitoring

Monitoring Requirements

The Resident Engineer will monitor the effectiveness of the TMP through general inspection and traffic control supervision. The NDOT Resident Engineer will document unforeseen events relevant to the TMP as well as lessons learned. If any relevant information is documented, it should be distributed to the TMP Project Manager.

Public Information and Outreach Plan

As appropriate, portable CMSs will be used to inform road users of traffic information, such as to alert drivers of possible delays, dates construction will occur, incidents, or alternate routes. The current plan is to deploy eight (8) changeable message signs ten (10) days prior to construction activities.

NDOT also maintains work zone information for motorists on the 511 Traveler Information Line as well as on their website (http://www.nvroads.com). This project will be posted on the Traveler Information System.

Incident Management Plan

Incident management is the standardized procedure in place for the safe, efficient, and quick management of an incident zone from the time of incident to roadway clearance. Incident management will be handled by the 1st responder community. At each incident a 1st responder, known as the Incident Commander, will take authority over the management of incident zone. It is the responsibility of NDOT, the contractor, all subcontractors, and any consultants to defer to the Incident Commander until the incident area is clear. Guidelines for incident management are developed and adopted by local agencies as part of the local Traffic Incident Management (TIM) Coalition. For questions during an incident see the Incident Commander, for all other times contact TIM representatives Captain John Dondero at 775-687-9628 or at Jdondero@dps.state.nv.us. For NDOT maintenance participation contact Assistant District Engineer John Angel at 775-834-8300 or at jangel@dot.nv.gov.



QUALIFIED PRODUCTS LIST

March 14, 2022



QUALIFIED PRODUCTS LIST (QPL)

Table of Contents

Spec #	Spec Description	Page #
213.02.17	BACKFLOW PREVENTER COVERS	1
214.02.01	MAILBOX SUPPORT SYSTEMS (TYPE C)	1
401.03.02	ASPHALT RELEASE AGENTS	1-2
406.02.01	PRIME COAT MATERIAL	2
408.02.05	ALL WEATHER ASPHALT COLD PATCH	3
496.02.02	OVERLAY SYSTEM (POLYESTER)	3
497.02.04	ADHESIVES FOR MULTILAYER OVERLAYS	4
497.02.05	AGGREGATES FOR MULTILAYER OVERLAYS	4 – 5
502.02.04b	CONCRETE PAINT	5
502.03.13b	PREFORMED JOINT FILLERS	5 – 7
502.03.13c	ASPHALTIC PLUG EXPANSION JOINTS	7
502.03.13d	EXPANSION JOINT SEALANT	7-8
502.03.13e	EXPANSION JOINT (SPECIAL)	8
502.03.19	FINE SURFACE FINISH (BONDED GROUT)	8
502.03.22	JOINT SEALER (ALONG EDGES OF CONCRETE BARRIER RAIL)	8 – 9
505.02.01	EPOXY COATINGS (FOR STEEL REINFORCING BARS)	9 – 10
600.02.01	TRENCH DRAINS	10 – 11
609.02.01	FAST SETTING CONCRETE PRODUCTS (NON STRUCTURAL)	11 – 17
610.03.06	ARTICULATED CONCRETE BLOCK	17 – 18
613.02.01	DETECTABLE WARNINGS (ADA TILE)	18 – 19
616.02.01	PLASTIC FENCE FABRIC	19
616.03.01	FENCE POST BAG MIX CONCRETE	19 – 20
618.02.01	GUARDRAIL OFFSET BLOCKS	20 – 21
618.02.01a	GUARDRAIL TERMINAL	21
619.02.01a	GUIDEPOSTS (FLEXIBLE)	22 – 24
619.02.01b	OBJECT MARKERS (FLEXIBLE, TYPE 2)	24 – 26
623.02.08	SERVICE PEDESTALS	26
623.02.12c	HIGH MAST HEAD FRAME ASSEMBLY	27

Monday, March 14, 2022

623.02.16	DUCT SEALING COMPOUND	27
623.02.30e	LOOP DETECTOR SEALANT	27 – 28
623.02.37	DYNAMIC MESSAGE SIGNS	28
623.03.01	TRAFFIC SIGNALS	29 – 30
623.03.15	SIGN LIGHTING FIXTURES	31
623.03.22	LUMINAIRE RETRIEVAL SYSTEM	31
623.05.26	RED LIGHT DETECTORS	31
625.02.02	MARKERS (REFLECTIVE ON CONCRETE BARRIER RAILS)	31 – 33
625.02.03	CHANGEABLE MESSAGE SIGNS	33
625.02.04	IMPACT ATTENUATOR (TEMPORARY)	33 – 34
625.02.05	IMPACT ATTENUATOR (TRUCK MOUNTED)	34 – 35
625.02.06	ALTERNATIVE PORTABLE BARRIER RAIL	35
625.02.07	PORTABLE BEACON LIGHT SYSTEM	35
625.03.03	SIGN SUPPORT SYSTEM	35 – 37
625.03.04	BARRICADES	37
627.02.01	THERMOPLASTIC SIGN PANELS	38
630.02.01	HEADLIGHT GLARE SCREENS	38
632.03.05	RETROREFLECTOMETERS	38 – 39
633.02.01	PAVEMENT MARKERS (NON-REFLECTIVE, PERMANENT)	39 – 40
633.02.02	PAVEMENT MARKERS (REFLECTIVE, PERMANENT)	40 – 41
633.02.03	PAVEMENT MARKERS (REFLECTIVE, RECESSED)	41
633.02.04	PAVEMENT MARKERS ADHESIVE	41 – 42
633.02.05	LANE LINE MARKERS (REFLECTIVE, TEMPORARY)	42
635.02.01	PAVEMENT STRIPING TAPE (TEMPORARY)	43
641.02.01	IMPACT ATTENUATORS	43 – 44
642.02.02	CONCRETE PANEL WALL SYSTEMS	44 – 45
642.02.03	SEGMENTAL BLOCK WALL SYSTEMS	45 – 46
646.02.02	CRACK SEALANTS	46
646.02.05	LIQUID MEMBRANE	47
702.03.01 c	CURING COMPOUND (LIQUID MEMBRANE FORMING FOR CURING CONCRETE)	47
702.03.01d	CURING COMPOUND (WHITE PIGMENTED, WAX BASE)	48 – 49
702.03.04	CURING COMPOUND (BRIDGE DECK)	49

Monday, March 14, 2022 Page ii of v

702.03.05	POZZOLANS	49 – 51
707.03.04	JOINT SEALER (FOR WEAKENED PLANE JOINTS IN PCCP)	52
714.03.01b	COATING SYSTEMS FOR BRIDGES	52 – 53
716.03.01a	REFLECTIVE SHEETING (TYPE IV)	53 – 55
716.03.01b	REFLECTIVE SHEETING (TYPE V)	55
716.03.01c	REFLECTIVE SHEETING (TYPE VI)	55 – 56
716.03.01d	REFLECTIVE SHEETING (TYPE IX)	56 – 57
716.03.01e	REFLECTIVE SHEETING (TYPE XI)	57
728.03.02	EPOXY RESIN ADHESIVE FOR BONDING	58 – 62
729.03.03	PAINT MARKING MATERIAL – EPOXY	62 – 63
729.03.04 a	PAINT MARKING MATERIAL – RAPID DRY WATERBORNE PAINT (ACRYLIC EMULSION)	63
729.03.04b	PAINT MARKING MATERIAL – RAPID DRY WATERBORNE PAINT (TYPE I, TEMPORARY STRIPING FORMULATION)	64
729.03.04c	PAINT MARKING MATERIAL – RAPID DRY WATERBORNE PAINT (TYPE II, PERMANENT STRIPING FORMULATION)	64 – 65
729.03.05	PAINT MARKING MATERIAL – POLYUREA	65 – 66
732.03.01	PAVEMENT MARKING TAPE (TYPE I)	66
732.03.02	PAVEMENT MARKING TAPE (TYPE II)	67
732.03.03	PAVEMENT MARKING TAPE (TYPE IV)	67 – 68
732.03.04 a	PAVEMENT MARKINGS (HOT APPLIED THERMOPLASTIC)	68
732.03.04b	PAVEMENT MARKINGS (PREFORMED THERMOPLASTIC)	68 – 69
	QPL Category Notes:	
496.02.02	OVERLAY SYSTEM (POLYESTER) category number has been changed from 496.02.01.	
505.02.01	EPOXY COATINGS (FOR STEEL REINFORCING BARS) category number has been changed	from 505.02.03.
609.02.01	FAST SETTING CONCRETE PRODUCTS (NON STRUCTURAL) category number has been cl 609.03.02.	hanged from
610.03.06	ARTICULATED CONCRETE BLOCK category number has been changed from 610.02.01.	
623.02.37	DYNAMIC MESSAGE SIGNS category number has been changed from 623.01.01.	
625.02.04	IMPACT ATTENUATOR (TEMPORARY) products which employ sand barrel technology has from category.	ave been removed

Monday, March 14, 2022 Page iii of v

will be accepted as soon as acceptance criteria is finalized later this year.

SHEET MEMBRANE category was created at the 3/8/22 PEC meeting. Applications for product evaluation

646.02.04

729.03.04a	PAINT MARKING MATERIAL – RAPID DRY WATERBORNE PAINT (ACRYLIC EMULSION) category number has been changed from 729.03.05a.
729.03.04b	PAINT MARKING MATERIAL — RAPID DRY WATERBORNE PAINT (TYPE I, TEMPORARY STRIPING FORMULATION) category number has been changed from 729.03.05b.
792.03.04c	PAINT MARKING MATERIAL – RAPID DRY WATERBORNE PAINT (TYPE II, PERMANENT STRIPING FORMULATION) category number has been changed from 729.03.05c.

General Notices:

NDOT is currently seeking applications for product evaluation in the following QPL categories:

214.02.01	MAILBOX SUPPORT SYSTEMS
496.02.01	OVERLAY SYSTEM (POLYESTER)
497.02.04	ADHESIVES FOR MULTILAYER OVERLAYS
497.02.05	AGGREGATES FOR MULTILAYER OVERLAYS
502.02.04b	CONCRETE PAINT
613.02.01	DETECTABLE WARNINGS (ADA TILE)
623.02.016	DUCT SEALING COMPOUND
625.02.03	CHANGEABLE MESSAGE SIGNS
627.02.01	THERMOPLASTIC SIGN PANELS
646.02.05	LIQUID MEMBRANE

If you represent a product which meets the acceptance criteria for evaluation by NDOT, please consider submitting an application for product evaluation at https://www.dot.nv.gov/doing-business/about-ndot/ndot-divisions/planning/research/product-evaluation.

MASH Changes to QPL:

12/31/19 NDOT has removed all non-MASH-16 compliant products from the following eight QPL categories:

Category Number	Category Description	Category Number	Category Description
214.02.01	MAILBOX SUPPORT SYSTEMS	625.02.05	IMPACT ATTENUATOR (TRUCK MOUNTED)
618.02.01a	GUARDRAIL TERMINAL	625.02.06	ALTERNATIVE PORTABLE BARRIER RAIL
625.02.03	CHANGEABLE MESSAGE SIGNS	625.03.03	SIGN SUPPORT SYSTEM
625.02.04	IMPACT ATTENUATOR (TEMPORARY)	625.03.04	BARRICADES

Products in the above eight categories on the active QPL just prior to the 12/31/19 deadline date may not be purchased new after that date but can continue to be used throughout their normal service life. MASH-16 compliant devices presented to NDOT through its product evaluation program https://www.dot.nv.gov/doing-business/about-ndot/ndot-divisions/planning/research/product-evaluation will be considered for inclusion on future QPLs.

If you have any questions related to NDOT's MASH-16 compliance plan or questions regarding the status of any the previously removed safety related products, please contact Tim Rudnick at 775-888-7598 or trudnick@dot.nv.gov.

Monday, March 14, 2022 Page iv of v

Archived Editions of the QPL:

Past editions of the NDOT QPL have been removed from the Research Section webpages. If you need to obtain one please use the list of archived QPLs at the back of this document to identify the exact-edition(s) you require. Send your request to the Product Evaluation Coordinator at sgilbert-young@dot.nv.gov.

Monday, March 14, 2022 Page v of v

NEVADA DEPARTMENT OF TRANSPORTATION QUALIFIED PRODUCTS LIST (QPL)

Vendor Name / A	ddress			Product Name	Remarks	
Stongbox, LLC		Phone:	(760) 480-6702	SBBC-60 ALHP I		approve
Adam Matthews		Cell:				6 /14/2006
2320 Meyers Ave. Escondido (CA 92	Fax:	(760) 480-0211			
sales@strongbox.com			.strongbox.com			
Strongbox, LLC		Phone:	(760) 480-6702	SBBC-60 ALHP		
Adam Matthews		Cell:	(100) 100 0102			approve 6 /14/2006
2320 Meyers Ave.		Fax:	(760) 480-0211			0 / 14/2000
		.029	,			
sales@strongbox.com		www	.strongbox.com			
214.02.01	MAILE	OX SUPPORT SYS	TEMS			
Vendor Name / A	ddress			Product Name	Remarks	
No Vendors at this time	е	Phone:		***	MASH-16 crash testing standards are in effect for this category on 12/31/19. Awaiting submission of	approve
***		Cell:			qualifying products from Industry to repopulate category.	12/31/2019
***	* **	Fax:			catego. y.	
		ALT RELEASE AGE	NTS	Product Name	Remarks	
401.03.02 Vendor Name / Ad		ALT RELEASE AGE	NTS	Product Name	Remarks	
Vendor Name / A	ddress		(800) 527-2101	Super Slick Asphalt	Remarks Dilution rate is 10:1. Expires 12/1/24.	approve
Vendor Name / Ad Arrow-Magnolia Interna Curtis Shaw	ddress					• •
Vendor Name / Ad Arrow-Magnolia Interna Curtis Shaw 2646 Rodney Lane	ational, I	nc. Phone: Cell: Fax:	(800) 527-2101	Super Slick Asphalt		approve 7 /12/2006
Vendor Name / Ad Arrow-Magnolia Interna Curtis Shaw 2646 Rodney Lane Dallas	ational, I	nc. Phone: Cell: Fax:	(800) 527-2101 (214) 415-3984 (972) 247-7111	Super Slick Asphalt Release Agent		• •
Vendor Name / Ad Arrow-Magnolia Interna Curtis Shaw 2646 Rodney Lane Dallas T cshaw@arrowmagnolia	ational, I	nc. Phone: Cell: Fax:	(800) 527-2101 (214) 415-3984 (972) 247-7111 .arrowmagnolia.co	Super Slick Asphalt Release Agent	Dilution rate is 10:1. Expires 12/1/24.	7 /12/2006
Vendor Name / Ad Arrow-Magnolia Interna Curtis Shaw 2646 Rodney Lane Dallas T cshaw@arrowmagnolia BG Chemical	ational, I	nc. Phone: Cell: Fax: www Phone:	(800) 527-2101 (214) 415-3984 (972) 247-7111 .arrowmagnolia.co	Super Slick Asphalt Release Agent		7 /12/2006 approve
Vendor Name / Ad Arrow-Magnolia Interna Curtis Shaw 2646 Rodney Lane Dallas T cshaw@arrowmagnolia BG Chemical Mike Blanco	ational, I	nc. Phone: Cell: Fax: www Phone: Cell:	(800) 527-2101 (214) 415-3984 (972) 247-7111 .arrowmagnolia.cc (214) 826-6822 (832) 236-8018	Super Slick Asphalt Release Agent	Dilution rate is 10:1. Expires 12/1/24.	7 /12/2006 approve
Arrow-Magnolia International Curtis Shaw 2646 Rodney Lane Dallas Cshaw@arrowmagnolia BG Chemical Mike Blanco P.O. Box 720025	ational, I	nc. Phone: Cell: Fax: www Phone: Cell:	(800) 527-2101 (214) 415-3984 (972) 247-7111 .arrowmagnolia.co	Super Slick Asphalt Release Agent	Dilution rate is 10:1. Expires 12/1/24.	• •
Arrow-Magnolia International Curtis Shaw 2646 Rodney Lane Dallas Cshaw@arrowmagnolia BG Chemical Mike Blanco P.O. Box 720025	ddress ational, I	nc. Phone: Cell: Fax: Phone: Cell: Fax: Fax:	(800) 527-2101 (214) 415-3984 (972) 247-7111 .arrowmagnolia.cc (214) 826-6822 (832) 236-8018	Super Slick Asphalt Release Agent	Dilution rate is 10:1. Expires 12/1/24.	7 /12/2006 approve
Arrow-Magnolia Interna Curtis Shaw 2646 Rodney Lane Dallas T cshaw@arrowmagnolia BG Chemical Mike Blanco P.O. Box 720025	ddress ational, I	nc. Phone: Cell: Fax: Phone: Cell: Fax: Fax:	(800) 527-2101 (214) 415-3984 (972) 247-7111 .arrowmagnolia.cc (214) 826-6822 (832) 236-8018 (214) 826-7290	Super Slick Asphalt Release Agent om Loose Juice	Dilution rate is 10:1. Expires 12/1/24. Dillution rate is 10:1. Expires 6/1/24. Dilution rate is 10:1. Expires 12/1/21. HAVE NOT	7 /12/2006 approve 3 /11/2021
Arrow-Magnolia International Curtis Shaw 2646 Rodney Lane Dallas Geshaw@arrowmagnolia BG Chemical Mike Blanco P.O. Box 720025 Dallas The blanco Box 720025 The blanco Box 7200	ddress ational, I	nc. Phone: Cell: Fax: Www Phone: Cell: Fax: bgch	(800) 527-2101 (214) 415-3984 (972) 247-7111 .arrowmagnolia.cc (214) 826-6822 (832) 236-8018 (214) 826-7290 emical.com	Super Slick Asphalt Release Agent om Loose Juice	Dilution rate is 10:1. Expires 12/1/24. Dillution rate is 10:1. Expires 6/1/24.	7 /12/2006 approve 3 /11/2021 approve
Arrow-Magnolia International Curtis Shaw 2646 Rodney Lane Dallas Cashaw@arrowmagnolia BG Chemical Mike Blanco P.O. Box 720025 Dallas Tablanco@bgchemical BG Chemical LP Jeff Gunter PO Box 720025	ational, I	nc. Phone: Cell: Fax: Phone: Cell: Fax: Phone: Cell: Fax: Sa72 Degch Phone: Cell: Fax:	(800) 527-2101 (214) 415-3984 (972) 247-7111 .arrowmagnolia.cc (214) 826-6822 (832) 236-8018 (214) 826-7290 emical.com	Super Slick Asphalt Release Agent om Loose Juice	Dilution rate is 10:1. Expires 12/1/24. Dillution rate is 10:1. Expires 6/1/24. Dilution rate is 10:1. Expires 12/1/21. HAVE NOT	7 /12/2006 approve
Arrow-Magnolia International Curtis Shaw 2646 Rodney Lane Dallas Tocshaw@arrowmagnolia BG Chemical Mike Blanco P.O. Box 720025 Dallas Tomblanco@bgchemical BG Chemical LP Jeff Gunter PO Box 720025 Dallas Tomblanco	ational, I	nc. Phone: Cell: Fax: 229 www Phone: Cell: Fax: bgch Phone: Cell: Fax:	(800) 527-2101 (214) 415-3984 (972) 247-7111 .arrowmagnolia.cc (214) 826-6822 (832) 236-8018 (214) 826-7290 emical.com (800) 725-8470 (214) 826-6822	Super Slick Asphalt Release Agent om Loose Juice	Dilution rate is 10:1. Expires 12/1/24. Dillution rate is 10:1. Expires 6/1/24. Dilution rate is 10:1. Expires 12/1/21. HAVE NOT	7 /12/2006 approve 3 /11/2021 approve
Arrow-Magnolia International Curtis Shaw 2646 Rodney Lane Dallas Tocshaw@arrowmagnolia BG Chemical Mike Blanco P.O. Box 720025 Dallas Tomblanco@bgchemical BG Chemical LP Jeff Gunter PO Box 720025 Dallas Tomblanco@bgchemical BG Chemical LP Jeff Gunter PO Box 720025 Dallas Tomblanco@bgchemical.com	ational, I	nc. Phone: Cell: Fax: 229 www Phone: Cell: Fax: bgch Phone: Cell: Fax:	(800) 527-2101 (214) 415-3984 (972) 247-7111 .arrowmagnolia.cc (214) 826-6822 (832) 236-8018 (214) 826-7290 emical.com (800) 725-8470 (214) 826-6822 (214) 826-7290 .bgchemical.com	Super Slick Asphalt Release Agent om Loose Juice	Dilution rate is 10:1. Expires 12/1/24. Dilution rate is 10:1. Expires 6/1/24. Dilution rate is 10:1. Expires 12/1/21. HAVE NOT RECEIVED UPDATED TESTING INFO. Dilution rate is 4:1. Expires 12/1/21. HAVE NOT	approve 3 /11/2021 approve 11/5 /2009
Arrow-Magnolia International Curtis Shaw 2646 Rodney Lane Dallas Geshaw@arrowmagnolia BG Chemical Mike Blanco P.O. Box 720025 Dallas Mide Gunter PO Box 720025 Dallas Geshaw@arrowmagnolia The state of the state	ational, I	nc. Phone: Cell: Fax: Phone: Cell: Fax: Sa72 bgch Phone: Cell: Fax: www	(800) 527-2101 (214) 415-3984 (972) 247-7111 .arrowmagnolia.cc (214) 826-6822 (832) 236-8018 (214) 826-7290 emical.com (800) 725-8470 (214) 826-6822 (214) 826-7290 .bgchemical.com (702) 771-3455	Super Slick Asphalt Release Agent om Loose Juice GreenGuard	Dilution rate is 10:1. Expires 12/1/24. Dillution rate is 10:1. Expires 6/1/24. Dilution rate is 10:1. Expires 12/1/21. HAVE NOT RECEIVED UPDATED TESTING INFO.	approve 3 /11/2021 approve 11/5 /2009
Arrow-Magnolia International Curtis Shaw 2646 Rodney Lane Dallas Cashaw@arrowmagnolia BG Chemical Mike Blanco P.O. Box 720025 Dallas Tablanco@bgchemical BG Chemical LP Jeff Gunter PO Box 720025 Dallas Tablanco@bgchemical ChemStation of Nevada Mark Stipek 4430 Mitchell Street	ational, I	nc. Phone: Cell: Fax: 229 Www Phone: Cell: Fax: 372 bgch Phone: Cell: Fax: Www Phone: Cell: Cell: Cell: Cell: Cell:	(800) 527-2101 (214) 415-3984 (972) 247-7111 .arrowmagnolia.cc (214) 826-6822 (832) 236-8018 (214) 826-7290 emical.com (800) 725-8470 (214) 826-6822 (214) 826-7290 .bgchemical.com (702) 771-3455 (702) 771-3455	Super Slick Asphalt Release Agent om Loose Juice GreenGuard	Dilution rate is 10:1. Expires 12/1/24. Dilution rate is 10:1. Expires 6/1/24. Dilution rate is 10:1. Expires 12/1/21. HAVE NOT RECEIVED UPDATED TESTING INFO. Dilution rate is 4:1. Expires 12/1/21. HAVE NOT	7 /12/2006 approve 3 /11/2021 approve
Arrow-Magnolia International Curtis Shaw 2646 Rodney Lane Dallas Geshaw@arrowmagnolia BG Chemical Mike Blanco P.O. Box 720025 Dallas BG Chemical LP Jeff Gunter PO Box 720025 Dallas Total Chemical LP Jeff Gunter Total Chem Station of Nevada Mark Stipek 4430 Mitchell Street	ational, I	nc. Phone: Cell: Fax: 229 Www Phone: Cell: Fax: bgch Phone: Cell: Fax: Www Phone:	(800) 527-2101 (214) 415-3984 (972) 247-7111 .arrowmagnolia.cc (214) 826-6822 (832) 236-8018 (214) 826-7290 emical.com (800) 725-8470 (214) 826-6822 (214) 826-7290 .bgchemical.com (702) 771-3455	Super Slick Asphalt Release Agent om Loose Juice GreenGuard	Dilution rate is 10:1. Expires 12/1/24. Dilution rate is 10:1. Expires 6/1/24. Dilution rate is 10:1. Expires 12/1/21. HAVE NOT RECEIVED UPDATED TESTING INFO. Dilution rate is 4:1. Expires 12/1/21. HAVE NOT	approve 3 /11/202

	ALT RELEASE			Product Name	Remarks	
Vendor Name / Address				riouuti Name		
ChemStation of Nevada	Ph	none:	(702) 771-3455	40019D	Dilution rate is 4:1. Expires 12/1/21. HAVE NOT RECEIVED UPDATED TESTING INFO.	approved
Mark Stipek		Cell:	(702) 771-3455			6 /11/2020
4430 Mitchell Street North Las Vegas NV 8	9081	Fax:	(702) 360-6588			
mstipek@chemstation.com		chem	station.com			
ChemStation of Nevada	Ph	none:	(702) 771-3455	41470C	Dilution rate is 4:1. Expires 3/1/25.	approved
Mark Stipek		Cell:	(702) 771-3455			6 /11/2020
4430 Mitchell Street North Las Vegas NV 8	9081	Fax:	(702) 360-6588			
mstipek@chemstation.com		chem	station.com			
Chemtek, Inc.	Pr	none:	(800) 672-8536	Product 357 (Tradenames:	Ready to use. Expires 9/1/21. HAVE NOT RECEIVED UPDATED TESTING INFO.	approved
Kat Murray		Cell:		PavePro Blue/NoTrax)		4 /1 /2020
3005 Carrington Mill Blvd. Morrisville NC 2	7560	Fax:				
kat.murray@chemtek.us		www.	chemtekinc.com			
Meyer Laboratory, Inc.	Ph	none:	(816) 228-4433	Super Slider	Ready to use. Expires 3/1/25.	approved
Gary Brandt		Cell:				3 /11/2021
2401 W. Jefferson Blue Springs MO 6	4015	Fax:	(816) 229-4604			
gbrandt@meyerlab.com		www.	meyerlab.com			
Zep, Inc.	Ph	none:	(678) 721-4101	BMF	Dilution rate is 3:1. Expires 3/1/27. Product was	approved
Allen Popham		Cell:	(770) 547-1431		previously under Compound Technologies, Inc.	6 /15/2016
70 Riverside Drive SW Cartersville GA 3	0120	Fax:	(770) 386-3391			
charles.popham@zep.com		www.	asphaltrelease.co	om		
406.02.01 PRIM	E COAT MATI	ERIAL				
Vendor Name / Address	5			Product Name	Remarks	
Ergon Asphalt & Emulsions, Ir	nc. Ph	none:	(480) 505-8079	ePrime	Product is shipped ready to use (no dilution	approved
Mo Rahman		Cell:	(480) 252-4602		required). Application rates: Apply 0.20 gal per sq yd for prime coat; Apply 0.15 gal per sq yd for curing	9 /11/2012
3901 W. Ponderosa Way		Fax:	(100) = 0		seal.	3711/2012
Las Vegas NV 8	9118-3018					
mo.rahman@ergon.com		ergon	asphalt.com			
Marathon Petroleum	Pr	none:	(661) 392-3630	Topein-S	Dilute 1 part Topein-S with 3 parts water, apply 0.25 gal per sq yd and allow to break, then apply 0.15 gal	approved
Jim Ryan		Cell:	(661) 978-9357		per sq yd and allow to cure for 24 hours. Adjust at Resident Engineer's direction to prevent puddling or	9 /11/2012
PO Box 5655 Bakersfield CA 9	3388	Fax:	(661) 399-1054		runoff.	
james.ryan@andeavor.com		www.	andeavor.com			
Southwest Liquid Asphalt & E	mulsions Ph	none:	(435) 659-1984	Asphalt Emulsion Prime	approved for a standard application rate of 0.25 gal	approved
Gene Chrisenbery		Cell:	. ,	(AEP)	per square yard.	7 /22/2019
3750 N. Bruce Street		Fax:				1 12212019
North Las Vegas NV 8	9030	. 5/1				
gene.swa@outlook.com						

408.02.05 ALL WEATHER	ASPHALT	COLD PATCH		
Vendor Name / Address			Product Name Remarks	
Crafco, Inc.	Phone:	(602) 276-0406	HP All Season Asphalt	approve
Angie Hoaglin	Cell:	(602) 418-9902	Cold Patch Part No. 34977	10/13/2011
6165 W. Detroit Street Chandler AZ 85226	Fax:	(480) 961-0513		
Chandler AZ 85226 angie.hoaglin@crafco.com	www	.crafco.com		
Perma-Patch, LLC			Dorma Datch	
Eric Osterchrist	Phone:	(800) 847-5744	Perma-Pattii	approved
6123 Oakleaf Ave.	Cell:	(719) 231-2475		1 /11/2022
Baltimore MD 21515	Fax:			
eric@permapatch.com	www	permapatch.com		
Seaboard Asphalt Products Company	Phone:	(410) 355-0330	Bond-X Green High	approved
Shawn Campbell	Cell:	(800) 536-0332	Performance Cold Mix	9 /3 /2014
3601 Fairfield Road	Fax:	(410) 355-5864		
Baltimore MD 21226				
sales@seaboardasphalt.com		seaboardasphalt		
Seaboard Asphalt Products Company	Phone:	(410) 355-0330	Seaboard Bond-X High Performance Cold Mix	approved
Shawn Campbell 3601 Fairfield Road	Cell:	(800) 536-0332		10/13/2011
Baltimore MD 21226	Fax:	(410) 355-5864		
sales@seaboardasphalt.com	www	seaboardasphalt.	com	
SpecChem, LLC	Phone:	(816) 986-5600	Max-A-Patch ACP	approved
Mike LeMark	Cell:	(562) 489-9607		12/3 /2020
1511 Baltimore Ave.	Fax:	(816) 561-4029		
Kansas City MO 64108				
mlemark@specchemllc.com	spec	chemllc.com		
Unique Paving Materials Corporation	Phone:	(800) 441-4880	UPM High Performance Cold Mix	approved
Don Koehler 3993 East 93rd Street	Cell:	(216) 978-9883	COIG WILK	10/13/2011
Cleveland OH 44105	Fax:	(216) 341-8514		
dkoehler@uniquepavingmaters.com	WWW	uniquepavingmat	erials.com	
496.02.02 OVERLAY SYS	TEM (POL	(ESTER)		
Vendor Name / Address	•	,	Product Name Remarks	
Atlas Tech Products	Phone:	(702) 227-6800	Atlas Tech-Deck	approved
Ryan Quinn	Cell:	(858) 277-2100		3 /13/2012
680 West Lake Mead Parkway	Fax:	(702) 222-0488		0710/2012
Henderson NV 89015		,		
ryanquinn@atlasform.com	WWW.	atlasform.com		
Kwik Bond Polymers, LLC	Phone:	(858) 442-8185	PPC-1121	approved
Steve Frank	Cell:			3 /13/2012
3491 Old Cobble Court San Diego CA 92111	Fax:	(858) 571-5043		
stevepolymerdek@sbcglobal.net	www	.kwikbondpolyme	s.com	
	** ** **			

Vendor Name / Address			Product Name	Remarks	
E-Bond Epoxies Incorporated	Phone:	(858) 442-8185	E-Bond 526		approve
Steve Frank	Cell:	, ,			8 /29/2009
3491 Old Cobble Court	Fax:	(858) 571-5043			0 / 20/ 2000
San Diego CA 92111					
stevepolymerdek@sbcglobal.net	WWW.	polymerdek.com			
E-Chem, LLC	Phone:	(505) 217-2121	EPX50-OVERLAY FAST		approved
Renee Thomas 4102 El Rey Road SE	Cell:	(954) 789-4764			12/17/2018
Albuquerque NM 87105	Fax:	(505) 217-3721			
rthomas@atcepoxy.com	www.	e-chem.net			
Kwik Bond Polymers, LLC	Phone:	(858) 442-8185	Kwik Bond PPC-HFST	For use in high friction surface treatments (HFST).	approved
Steve Frank	Cell:				9 /21/2021
3491 Old Cobble Court	Fax:	(858) 571-5043			
San Diego CA 92111 stevepolymerdek@sbcglobal.net	httn:	//www.kwikbondp	oolymers.com/		
				AIOCIOA informed by condex that this product is not	
Olin Poly-Carb Solmaz Pirouz	Phone:	(330) 748-6407	Poly-Carb Mark 163 Flexogrid	4/26/21 informed by vendor that this product is not being produced or sold in 2021.	approved
4005 Technology Drive, Suite 1500	Cell:	(979) 480-4607			8 /29/2009
Angleton TX 77515	rax.				
spirouz@olin.com	https	://olinpolycarb.co	m/		
497.02.05 AGGREGA	ATES FOR MUL	TILAYER OVER	LAYS		
Vendor Name / Address			Product Name		
vendor Nume / Address			Troduct Nume	Remarks	
Earth Work Solutions, LLC	Phone:	(307) 682-4346	Traction Control	calcined bauxite. Available in super sacks.	approved
	Phone: Cell:	(307) 682-4346 (307) 228-3050			approved
Earth Work Solutions, LLC Shay Lundvall 2506 Little Powder River Road	Cell:	, ,			
Earth Work Solutions, LLC Shay Lundvall 2506 Little Powder River Road Gillette WY 82716	Cell: Fax:	(307) 228-3050			approved 9 /20/2021
Earth Work Solutions, LLC Shay Lundvall 2506 Little Powder River Road Gillette WY 82716 shay.lundvall@earthwork.us.com	Cell: Fax: earth	(307) 228-3050 work.us.com	Traction Control	calcined bauxite. Available in super sacks.	• •
Earth Work Solutions, LLC Shay Lundvall 2506 Little Powder River Road Gillette WY 82716 shay.lundvall@earthwork.us.com Earthwork Solution, LLC	Cell: Fax: earth Phone:	(307) 228-3050 work.us.com			9 /20/2021
Earth Work Solutions, LLC Shay Lundvall 2506 Little Powder River Road Gillette WY 82716 shay.lundvall@earthwork.us.com Earthwork Solution, LLC Patrick Malfitano	Cell: Fax: earth Phone: Cell:	(307) 228-3050 work.us.com	Traction Control	calcined bauxite. Available in super sacks.	9 /20/2021
Earth Work Solutions, LLC Shay Lundvall 2506 Little Powder River Road Gillette WY 82716 shay.lundvall@earthwork.us.com Earthwork Solution, LLC	Cell: Fax: earth Phone: Cell: Fax:	(307) 228-3050 work.us.com	Traction Control	calcined bauxite. Available in super sacks.	9 /20/2021 approved
Earth Work Solutions, LLC Shay Lundvall 2506 Little Powder River Road Gillette WY 82716 shay.lundvall@earthwork.us.com Earthwork Solution, LLC Patrick Malfitano 5595 East Bijou Street	Cell: Fax: earth Phone: Cell: Fax:	(307) 228-3050 work.us.com	Traction Control	calcined bauxite. Available in super sacks.	9 /20/2021 approved
Earth Work Solutions, LLC Shay Lundvall 2506 Little Powder River Road Gillette WY 82716 shay.lundvall@earthwork.us.com Earthwork Solution, LLC Patrick Malfitano 5595 East Bijou Street Colorado Springs CO 80916	Cell: Fax: earth Phone: Cell: Fax:	(307) 228-3050 work.us.com	Traction Control	calcined bauxite. Available in super sacks. steel slag. Awaiting updated contact info. Calcined bauxite. Company notes product is	9 /20/2021 approved 9 /20/2021
Earth Work Solutions, LLC Shay Lundvall 2506 Little Powder River Road Gillette WY 82716 shay.lundvall@earthwork.us.com Earthwork Solution, LLC Patrick Malfitano 5595 East Bijou Street Colorado Springs CO 80916 patrick@ewslag.com	Cell: Fax: earth Phone: Cell: Fax:	(307) 228-3050 work.us.com (719) 492-0706	Traction Control #8 EAF Steel Slag	calcined bauxite. Available in super sacks. steel slag. Awaiting updated contact info. Calcined bauxite. Company notes product is packaged in 4000# bulk bag and placed on a pallet with rain cap and shrink wrapping to ensure it stays	9 /20/2021 approved 9 /20/2021
Earth Work Solutions, LLC Shay Lundvall 2506 Little Powder River Road Gillette WY 82716 shay.lundvall@earthwork.us.com Earthwork Solution, LLC Patrick Malfitano 5595 East Bijou Street Colorado Springs CO 80916 patrick@ewslag.com Great Lakes Minerals, LLC Georgia Eusner 1200 Port Road	Cell: Fax: earth Phone: Cell: Fax: x Phone: Cell: Fax:	(307) 228-3050 work.us.com (719) 492-0706	Traction Control #8 EAF Steel Slag	calcined bauxite. Available in super sacks. steel slag. Awaiting updated contact info. Calcined bauxite. Company notes product is packaged in 4000# bulk bag and placed on a pallet	9 /20/2021 approved 9 /20/2021
Earth Work Solutions, LLC Shay Lundvall 2506 Little Powder River Road Gillette WY 82716 shay.lundvall@earthwork.us.com Earthwork Solution, LLC Patrick Malfitano 5595 East Bijou Street Colorado Springs CO 80916 patrick@ewslag.com Great Lakes Minerals, LLC Georgia Eusner 1200 Port Road Wurtland KY 41144	Cell: Fax: earth Phone: Cell: Fax: x Phone: Cell: Fax:	(307) 228-3050 work.us.com (719) 492-0706 (703) 989-4861 (606) 834-1106	#8 EAF Steel Slag GRIPgrain	calcined bauxite. Available in super sacks. steel slag. Awaiting updated contact info. Calcined bauxite. Company notes product is packaged in 4000# bulk bag and placed on a pallet with rain cap and shrink wrapping to ensure it stays	9 /20/2021 approved 9 /20/2021
Earth Work Solutions, LLC Shay Lundvall 2506 Little Powder River Road Gillette WY 82716 shay.lundvall@earthwork.us.com Earthwork Solution, LLC Patrick Malfitano 5595 East Bijou Street Colorado Springs CO 80916 patrick@ewslag.com Great Lakes Minerals, LLC Georgia Eusner 1200 Port Road Wurtland KY 41144 georgia@glmin.com	Cell: Fax: earth Phone: Cell: Fax: x Phone: Cell: Fax: great	(307) 228-3050 work.us.com (719) 492-0706 (703) 989-4861 (606) 834-1106 lakesminerals.com	#8 EAF Steel Slag GRIPgrain	calcined bauxite. Available in super sacks. steel slag. Awaiting updated contact info. Calcined bauxite. Company notes product is packaged in 4000# bulk bag and placed on a pallet with rain cap and shrink wrapping to ensure it stays dry.	approved 9 /20/2021 approved 9 /20/2021
Earth Work Solutions, LLC Shay Lundvall 2506 Little Powder River Road Gillette WY 82716 shay.lundvall@earthwork.us.com Earthwork Solution, LLC Patrick Malfitano 5595 East Bijou Street Colorado Springs CO 80916 patrick@ewslag.com Great Lakes Minerals, LLC Georgia Eusner 1200 Port Road Wurtland KY 41144 georgia@glmin.com Harsco Metals LLC	Cell: Fax: earth Phone: Cell: Fax: x Phone: Cell: Fax: great Phone:	(307) 228-3050 work.us.com (719) 492-0706 (703) 989-4861 (606) 834-1106 lakesminerals.coi (870) 763-6505	#8 EAF Steel Slag GRIPgrain	calcined bauxite. Available in super sacks. steel slag. Awaiting updated contact info. Calcined bauxite. Company notes product is packaged in 4000# bulk bag and placed on a pallet with rain cap and shrink wrapping to ensure it stays	approved 9 /20/2021 approved 9 /20/2021 approved
Earth Work Solutions, LLC Shay Lundvall 2506 Little Powder River Road Gillette WY 82716 shay.lundvall@earthwork.us.com Earthwork Solution, LLC Patrick Malfitano 5595 East Bijou Street Colorado Springs CO 80916 patrick@ewslag.com Great Lakes Minerals, LLC Georgia Eusner 1200 Port Road Wurtland KY 41144 georgia@glmin.com	Cell: Fax: earth Phone: Cell: Fax: x Phone: Cell: Fax: great Phone: Cell:	(307) 228-3050 work.us.com (719) 492-0706 (703) 989-4861 (606) 834-1106 lakesminerals.com	#8 EAF Steel Slag GRIPgrain	calcined bauxite. Available in super sacks. steel slag. Awaiting updated contact info. Calcined bauxite. Company notes product is packaged in 4000# bulk bag and placed on a pallet with rain cap and shrink wrapping to ensure it stays dry.	approved 9 /20/2021 approved 9 /20/2021 approved
Earth Work Solutions, LLC Shay Lundvall 2506 Little Powder River Road Gillette WY 82716 shay.lundvall@earthwork.us.com Earthwork Solution, LLC Patrick Malfitano 5595 East Bijou Street Colorado Springs CO 80916 patrick@ewslag.com Great Lakes Minerals, LLC Georgia Eusner 1200 Port Road Wurtland KY 41144 georgia@glmin.com Harsco Metals LLC Norm Whinery	Cell: Fax: earth Phone: Cell: Fax: x Phone: Cell: Fax: great Phone:	(307) 228-3050 work.us.com (719) 492-0706 (703) 989-4861 (606) 834-1106 lakesminerals.coi (870) 763-6505	#8 EAF Steel Slag GRIPgrain	calcined bauxite. Available in super sacks. steel slag. Awaiting updated contact info. Calcined bauxite. Company notes product is packaged in 4000# bulk bag and placed on a pallet with rain cap and shrink wrapping to ensure it stays dry.	9 /20/2021 approved 9 /20/2021

497.02.05 AGGREGATES F	OR MUL	TILAYER OVER			
Vendor Name / Address			Product Name	Remarks	
Kwik Bond Polymers	Phone:	(720) 626-6643	KBP Calcined Bauxite	calcined bauxite.	approved
Gregg Freeman	Cell:	(866) 434-1772			9 /20/2021
923 Teal Drive	Fax:				
Benicia CA 94510					
gregg@kwikbondpolymers.com	http:/	//kwikbondpolym	ers.com		
Newport Industries Ltd	Phone:	(919) 522-8113	Calcined Bauxite	calcined bauxite. Tel: +44 208 742 0333, Fax: +44 208 742 0444. Awaiting updated contact info.	approved
Head Office contact	Cell:			.	9 /20/2021
20 Belmont Terrace, Chiswick W4 5UG London	Fax:				
sales@newport-industries.com	www.	calcined-bauxite.	com		
Schmidt Construction	Phone:	(248) 675-0103	#8 EAF Steel Slag	steel slag. Awaiting updated contact info.	20050406
Tom Blair	Cell:	(248) 766-3586			approved 9 /20/2021
x	Fax:	(240) 700-3300			9 /20/2021
x x	ı ax.				
tblair@edwclevy.net					
Washington Rock Quarries Inc.	Phone:	(801) 884-3510	Basalt by Armorstone	epoxy overlay aggregate. Available in super sacks.	approved
Dale Mortensen	Cell:	(253) 262-1661			9 /20/2021
21711 103rd Ave Ct E, Suite C302	Fax:	(253) 262-1664			
Graham WA 98338		, ,			
dale@wa-rock.com	wa-ro	ck.com			
502.02.04b CONCRETE PAI	NT				
Vendor Name / Address			Product Name	Remarks	
No Vendors at this time	Phone:		***	New acceptance criteria has been issued for category. Awaiting submission of laboratory testing	approved
***	Cell:			from applicants to populate category.	9 /17/2019
***	Fax:				
*** ** ***					
502.03.13b PREFORMED JO	DINT FILL	ERS			
Vendor Name / Address			Product Name	Remarks	
EMSEAL Joint Systems, LTD	Phone:	(508) 339-7900	BEJS (Bridge Expansion		approved
Andy Castillo	Cell:	(508) 836-0280	Joint System)		7 /22/2019
25 Bridle Lane Westborough MA 01581-1228	Fax:				
Westborough MA 01581-1228 acastillo@emseal.com	14/14/14/	emseal.com			
EMSEAL Joint Systems, LTD	Phone:	(508) 330-7900	EMV-Seal		approved
Andres Castillo 25 Bridle Lane	Cell:				9 /20/2021
Westborough MA 01581	Fax:	(508) 836-0281			
acastillo@emseal.com	www.	emseal.com/brid	ge		

Vendor Name / Address			Product Name	Remarks	
MasterSpec Materials, LLC	Phone:	(702) 997-8838	RiteSeal Preformed Joint		approve
Luisa Flores	Cell:	(505) 974-0421	Seal		7 /22/2019
806 Buchanan Blvd, Ste 115-294	Fax:	(000) 01 1 0 121			1 12212013
Boulder City NV 89005					
info@masterspecmaterials.com	www.	masterspecmate	rials.com		
Polyset Company Incorporated	Phone:	(518) 664-6000	Ply-Seal	telephone ext. 332	approved
Terry Eck	Cell:	(518) 522-6609			3 /28/2011
P.O. Box 111	Fax:	(518) 664-6001			
Mechanicville NY 12118					
t.eck@polyset.com	www.	polyset.com			
Polyset Company Incorporated	Phone:	(518) 664-6000	Ply-Seal XE Beige	telephone ext. 332	approved
Terry Eck	Cell:	(518) 522-6609			3 /28/2011
P.O. Box 111 Mechanicville NY 12118	Fax:	(518) 664-6001			
t.eck@polyset.com	340404/	polyset.com			
RJ Watson Incorporated	Phone:	(716) 901-7020	Silicoflex		approved
Tammy Gilbert 11035 Walden	Cell:	(716) 864-9122			12/7 /2000
Alden NY 14004	Fax:	(716) 901-7015			
tgilbert@rjwatson.com	www.	rjwatson.com			
Sunshine Industrial, Inc.	Phone:	(913) 362-6300	Polytite N		approved
Mack Hahn	Cell:	(816) 820-0035			5 /7 /2015
5051 Merriam Drive	Fax:	(913) 362-6341			
Merriam KS 66203					
mackh.sunshine@yahoo.com	sunsl	nineindustrial.com	1		
TechStar Incorporated	Phone:	(419) 424-0888	W Seal		approved
Steve Brown	Cell:	(419) 408-5469			4 /19/1999
1219 West Main Cross Street Findlay OH 45840	Fax:	(419) 424-5959			
steve@techstar-inc.com	www.	techstar-inc.com			
Watson Bowman Acme	Phone:	(716) 544-4620	JEENE Structural & Sealin	g	
Chris Smyth	Cell:	(716) 817-5410	Jt		approved
95 Pineview Drive	Fax:	(716) 691-9239			8 /2 /2006
Amherst NY 14228	rax.	(110)031-3233			
chris.smyth@watsonbowmanacme.com	www.	wbacorp.com			
Watson Bowman Acme	Phone:	(716) 544-4620	Wabo Evazote UV		approved
Chris Smyth	Cell:	(716) 817-5410			8 /2 /2006
95 Pineview Drive	Fax:	(716) 691-9239			
Amherst NY 14228					
chris.smyth@watsonbowmanacme.com	www.	wbacorp.com			

502.03.13b PREFORMED JO	JINI FILL	EKS	Due do et Nesse	Damanda	
Vendor Name / Address			Product Name	Remarks	
Watson Bowman Acme	Phone:	(716) 544-4620	Wabo FS Bridge Seal		approved
Chris Smyth	Cell:				12/31/2019
95 Pineview Drive Amherst NY 14228	Fax:	(716) 691-9239			
chris.smyth@watsonbowmanacme.com	www.	wbacorp.com			
Watson Bowman Acme	Phone:	<u> </u>	Wabo SPS Joint System		
Chris Smyth		(710) 344-4020	wabo ses joint system		approved
95 Pineview Drive	Cell:	(=10) 001 0000			7 /22/2019
Amherst NY 14228	Fax:	(716) 691-9239			
chris.smyth@watsonbowmanacme.com	www.	wbacorp.com			
502.03.13c ASPHALTIC PLU	IG EXPAN	ISION JOINTS			
Vendor Name / Address			Product Name	Remarks	
DS Brown Company	Phone:	(800) 848-1730	Matrix 502 DS Brown		approved
Brent Toller	Cell:	(801) 837-8555			6 /5 /1997
300 East Cherry Street	Fax:	(419) 257-2200			07071001
North Baltimore OH 45872		() = =			
btoller@dsbrown.com	www.	dsbrown.com			
Watson Bowman Acme	Phone:	(716) 544-4620	Wabo Expandex		approved
Chris Smyth	Cell:				12/5 /2011
95 Pineview Drive	Fax:	(716) 691-9239			
Amherst NY 14228					
chris.smyth@watsonbowmanacme.com		wbacorp.com			
502.03.13d EXPANSION JO	INT SEAL	ANT	5 / / /		
Vendor Name / Address			Product Name	Remarks	
Sika Corporation	Phone:	(201) 508-6865	Sikasil 728 RCS		approved
Brandon McNamara	Cell:	(201) 508-6865			10/15/2014
201 Polito Avenue Lyndhurst NJ 07071	Fax:				
mcnamara.brandon@us.sika.com	usa.s	ika.com			
	Phone:	(989) 496-3833	DOWSIL 890-SL Silicone		
The Dow Chemical Company Jason Sika		, ,	Sealant		approved
12081 West Alameda Parkway #421	Cell:	(303) 880-9614			4 /22/2002
Lakewood CO 80228	Fax:				
jason.sika@dow.com	www.	dow.com			
The Dow Chemical Company	Phone:	(989) 496-3833	DOWSIL 902 RCS Joint		approved
Jason Sika	Cell:	(303) 880-9614	Sealant		4 /22/2002
12081 West Alameda Parkway #421	Fax:	(555) 555 5517			7 12212002
Lakewood CO 80228	ı ax.				
jason.sika@dow.com	\\/\\/\\/	dow.com			

502.03.13d EXPANSION JO Vendor Name / Address	IIII SEAL		Product Name	Remarks	
Watson Bowman Acme	Phone:	(716) 544-4620	Wabo Silicone Seal	Two part sealant	approved
Chris Smyth	Cell:	(716) 308-6799			8 /2 /2006
95 Pineview Drive	Fax:	(716) 691-9239			
Amherst NY 14228 chris.smyth@watsonbowmanacme.com	www.	wbacorp.com			
502.03.13e EXPANSION JO		<u> </u>			
Vendor Name / Address	•	,	Product Name	Remarks	
Silicone Specialties Incorporated	Phone:	(800) 888-8909	Dow 902 XJS Joint System		approve
Eric Larson	Cell:	(713) 874-7017		be selected for use based on project specifics. This product is permitted ONLY when specified in the	4 /22/2002
PO Box 50009	Fax:	(918) 582-7510		contract documents as an acceptable product.	7/22/2002
Tulsa OK 74150	, an	(010) 002 1010			
eric.larsen@ssicm.com	www.	ssicm.com			
502.03.19 FINE SURFACE	FINISH (B	ONDED GROU	T)		
Vendor Name / Address			Product Name	Remarks	
Euclid Chemical Company	Phone:	(800) 321-7628	Tammscoat Fine		approved
Brian Lewis	Cell:	(216) 692-8305			1 /1 /2006
19215 Redwood Road	Fax:	(216) 531-9399			
Cleveland OH 44110					
blewis@euclidchemical.com	www.	euclidchemical.co	om		
Textured Coatings of America	Phone:	(510) 206-8030	TexCote 300 Bridge Cote		approved
Bill Borchert	Cell:				6 /16/2008
PO Box 9235	Fax:				
Santa Rosa CA 95405 specwestreps@aol.com	www.	texcote.com			
Textured Coatings of America	Phone:	(510) 206-8030	TexCote XL70 Bridge Cote		
Bill Borchert	Cell:	(010) 200 0000			approved
PO Box 9235					6 /16/2008
Santa Rosa CA 95405	Fax:				
specwestreps@aol.com	www.	texcote.com			
502.03.22 JOINT SEALER (ALONG E	DGES OF CON	CRETE BARRIER RAIL)		
Vendor Name / Address			Product Name	Remarks	
Crafco, Inc.	Phone:	(602) 276-0406	Crafco Asphalt Rubber	Type 1, 2 or 4 depends on the climate zone	approved
Angie Hoaglin	Cell:	(602) 418-9902			1 /7 /1998
6165 W. Detroit Street	Fax:	(480) 961-0513			
Chandler AZ 85226	NA/NA/NA/	crafco.com			
angie.hoaglin@crafco.com			5 400	Time 4. O as 4 depends on the allies to access	
Crafco, Inc.	Phone:	(602) 276-0406	Deery 180	Type 1, 2 or 4 depends on the climate zone	approved
Angie Hoaglin 6165 W. Detroit Street	Cell:	(602) 418-9902			6 /6 /2013
Chandler AZ 85226	Fax:	(480) 961-0513			
angie.hoaglin@crafco.com	www.	crafco.com			

Vendor Name / Address			Product Name	Remarks	
					-
Crafco, Inc.	Phone:	(602) 276-0406	RP 3719	Type 1, 2 or 4 depends on the climate zone	approve
Angie Hoaglin	Cell:	(602) 418-9902			11/22/2016
6165 W. Detroit Street	Fax:	(480) 961-0513			
Chandler AZ 85226 angie.hoaglin@crafco.com	14/14/14/	crafco.com			
Crafco, Inc.	Phone:	(602) 276-0406	RP 5078 B		approved
Angie Hoaglin	Cell:	(602) 418-9902			9 /25/2017
6165 W. Detroit Street Chandler AZ 85226	Fax:	(480) 961-0513			
angie.hoaglin@crafco.com	www.	crafco.com			
	Phone:	(228) 230 3568	Calseal	Type 1, 2 or 4 depends on the climate zone	
Henry Company Dean Yake		(228) 239-3568	Caiseai	Type 1, 2 of 4 depends on the climate zone	approved
999 North Sepulveda Boulevard Suite 800	Cell:				9 /8 /1998
El Segundo CA 90245	Fax:				
dyake@henry.com	www.	henry.com			
	Phone:	(801) 972-2090	Elastoflex 650	Type 1, 2 or 4 depends on the climate zone	
Maxwell Products Incorporated Chris Robb		(/	Elastollex 650	Type 1, 2 of 4 deponds on the climate zone	approved
650 South Delong Street	Cell:	(801) 803-9281			9 /30/1996
Salt Lake City UT 84104	Fax:	(801) 972-5536			
chris.robb@maxwellproducts.com	www.	maxwellproducts.	.com		
Maxwell Products Incorporated	Phone:	(801) 972-2090	Elastoflex 670	Type 1, 2 or 4 depends on the climate zone	
Chris Robb	Cell:	, ,			approved
650 South Delong Street		(801) 803-9281			9 /30/1996
Salt Lake City UT 84104	Fax:	(801) 972-5536			
chris.robb@maxwellproducts.com	www.	maxwellproducts	.com		
The Quikrete Companies DBA QPR	Phone:	(423) 553-6877	NxGen		approved
Susan Holder	Cell:	(901) 317-5243			12/31/2019
7322 Bonnyshire Dr.	Fax:	(00.) 0 02.0			12/01/2013
Chattanooga TN 37416	ı ux.				
susan.holder@quikrete.com	www.	qprusa.com			
505.02.01 EPOXY COATING	GS (FOR	STEEL REINFOI	RCING BARS)		
Vendor Name / Address	·		Product Name	Remarks	
3M Electrical Markets Division	Phone:	(512) 984-3230	Scotchkote 413 Fusion	Fusion Bonded Epoxy Coating 413 - AASHTO M284	annrova
Evelyn Lofquist	Cell:	, ,	Bonded Epoxy Powder	/ ASTM A775	approved
6801 River Place Boulevard		(979) 215-4571	Coating		10/10/2011
Austin TX 78726	Fax:				
elofquist@mmm.com	www.	3m.com/corrosio	n		
Akzo Nobel	Phone:	(615) 259-2430	Resicoat RB600 HKF30R		approved
Lynette Drumm	Cell:	(248) 245-2667			4 /30/2008
Lynollo Diamin		(2.0) 2.0 2001			+ 13012000
20 Culvert Street	Fove	(615) 255 7002			
	Fax:	(615) 255-7903			

Vendor Name / Address			Product Name	Remarks	
IFS Coatings, Inc.	Phone:	(513) 448-2521	PureFlex Green,		approve
Robert R. Phillippi	Cell:	(940) 668-1062	ERSS33252		9 /24/2018
3601 North I-35	Fax:	(940) 668-1061			3 /24/2010
Gainesville TX 76240	ı ax.	(340) 000 1001			
rphillippi@ifscoatings.com	www.	ifscoatings.com			
The Sherwin-Williams Company	Phone:	(612) 375-7842	Greenbar		approved
Anthony Del Percio	Cell:	(612) 859-1151			4 /4 /2000
1101 South 3rd Street	Fax:				
Minneapolis MN 55415 anthony.delpercio@sherwin.com	NADADA/	sherwin-williams.	oom		
The Sherwin-Williams Company	Phone:	(612) 375-7842	Vectrashield		approved
Anthony Del Percio 1101 South 3rd Street	Cell:	(612) 859-1151			3 /28/2017
Minneapolis MN 55415	Fax:				
anthony.delpercio@sherwin.com	www.	sherwin-williams.	com		
600.02.01 TRENCH DRAI	NS				
Vendor Name / Address			Product Name	Remarks	
ABT Incorporated	Phone:	(800) 438-6057	A-67 Interceptor	This is a general QPL ONLY; the unit will be selected	approved
Brad Short	Cell:	(949) 633-6111		based on the specific project requirements.	1 /17/2003
259 Murdock Road/PO Box 837	Fax:	(704) 528-5478			
Troutman NC 28166					
bshort@abtdrains.com	www.	abtdrains.com			
ABT Incorporated	Phone:	(800) 438-6057	MHD	(8", 12", 18", and 24" Trench Drain Systems). This is a general QPL ONLY; the unit will be selected based	approved
Brad Short	Cell:	(949) 633-6111		on the specific project requirements.	1 /17/2003
259 Murdock Road/PO Box 837 Troutman NC 28166	Fax:	(704) 528-5478			
bshort@abtdrains.com	www.	abtdrains.com			
ABT Incorporated	Phone:	(800) 438-6057	Polydrain	This is a general QPL ONLY; the unit will be selected	
Brad Short	Cell:	(949) 633-6111	i oryanam	based on the specific project requirements.	approved
259 Murdock Road/PO Box 837		(704) 528-5478			1 /17/2003
Troutman NC 28166	Fax:	(104) 320-3410			
bshort@abtdrains.com	www.	abtdrains.com			
ABT Incorporated	Phone:	(800) 438-6057	XHD	(8",, 12", and 18"). This is a general QPL ONLY; the unit will be selected based on the specific project	approved
Brad Short	Cell:	(949) 633-6111		requirements.	1 /17/2003
259 Murdock Road/PO Box 837	Fax:	(704) 528-5478			
Troutman NC 28166 bshort@abtdrains.com	\A/\A/\A/	abtdrains.com			
Hubbell Lenoir City, Inc.	Phone:	(800) 346-3061	Polycast 700	This is a general QPL ONLY; the unit will be selected	
Thomas Beattie		,	. Olycast 700	based on the specific project requirements.	approved
273 Willow Green Way	Cell:	(707) 291-6991			3 /2 /2005
Vacaville CA 95687	Fax:	(865) 986-0585			
tbeattie@hubbell.com		polycastdrain.con			

Vendor Name / Address			Product Name	Remarks	
Hubbell Lenoir City, Inc.	Phone:	(800) 346-3061	Polycast 900R	This is a general QPL ONLY; the unit will be selected	approved
Thomas Beattie	Cell:	(707) 291-6991		based on the specific project requirements.	9 /18/2012
273 Willow Green Way Vacaville CA 95687	Fax:	(865) 986-0585			3 / 10/2012
tbeattie@hubbell.com	www.	polycastdrain.cor	n		
Multidrain Systems Incorporated	Phone:	(800) 433-1119	EconoDrain	This is a general QPL ONLY; the unit will be selected	approved
Steve Born	Cell:	(704) 881-4064		based on the specific project requirements.	4 /6 /2004
PO Box 7107 Statesville NC 28687	Fax:	(704) 508-1011			
steve.born@multidrainsystems.com	www.	multidrainsystem	s.com		
Multidrain Systems Incorporated	Phone:	(800) 433-1119	MultiDrain	This is a general QPL ONLY; the unit will be selected	approved
Steve Born	Cell:	(704) 881-4064		based on the specific project requirements.	4 /6 /2004
PO Box 7107	Fax:	(704) 508-1011			.,.,
Statesville NC 28687		, ,			
steve.born@multidrainsystems.com	www.	multidrainsystem	s.com		
	CONCRET	E PRODUCTS (NON STRUCTURAL)	2 /	
Vendor Name / Address			Product Name	Remarks	
Aquafin	Phone:	(410) 920-9395	Aquafin Pavemend SL	The use of products on this list are limited to concrete collars placed around manholes, valves, covers, etc.,	approved
Alexander Gugliotta 505 Blue Ball Road, Suite 160	Cell:	(410) 392-2300		unless pre-approved through Materials Division for other applications. Class R3 Mortar. Approved for all	9 /20/2021
Elkton MD 21921	Fax:			Districts.	
agugliotta@aquafin.net	https	:///www.aquafin.	net/us/en		
Ardex LP	Phone:	(724) 203-5000	Transportation Repair	The use of products on this list are limited to concrete	approved
Karen Marz	Cell:	(408) 425-3070	Mortar (TRM)	collars placed around manholes, valves, covers, etc., unless pre-approved through Materials Division for other applications.	10/31/2013
400 Ardex Park Drive	Fax:	,			10,01,2010
Aliquippa PA 15001					
karen.marz@ardexamericas.com	www.	ardexamericas.co	om		
Atlas Tech Products	Phone:	(702) 227-6800	Atlas Pro-1 Patch	The use of products on this list are limited to concrete collars placed around manholes, valves, covers, etc.,	approved
Ryan Quinn	Cell:	(858) 277-2100		unless pre-approved through Materials Division for other applications.	5 /14/2009
680 West Lake Mead Parkway Henderson NV 89015	Fax:	(702) 222-0488			
ryanquinn@atlasform.com	www.	atlasform.com			
BASF Corporation	Phone:	(952) 496-6547	Master Emaco S466 CI	The use of products on this list are limited to concrete	approved
Doug Gray	Cell:	(801) 971-1071		collars placed around manholes, valves, covers, etc., unless pre-approved through Materials Division for	1/3/2002
889 Valley Park Drive	Fax:	(952) 496-6067		other applications.	
Shakopee MN 55379 doug.gray@basf.com	www	buildingstystems	hasf com		
				The use of products on this list are limited to concrete	
DASE Corporation	Phone:	(302) 490-004/	Master Emaco T10-60	collars placed around manholes, valves, covers, etc.,	approved
BASF Corporation	0-11	(004) 074 4074			
Doug Gray	Cell:	(801) 971-1071		unless pre-approved through Materials Division for other applications.	1 /3 /2002
	Cell: Fax:	(801) 971-1071 (952) 496-6067		unless pre-approved through Materials Division for	1 /3 /2002

Vendor Name / Address			Product Name	Remarks	
BASF Corporation	Phone:	(952) 496-6547	Master Emaco T545 DOT	The use of products on this list are limited to concrete	approve
Doug Gray	Cell:	(801) 971-1071		collars placed around manholes, valves, covers, etc., unless pre-approved through Materials Division for	1/3/2002
889 Valley Park Drive	Fax:	(952) 496-6067		other applications.	17072002
Shakopee MN 55379		,			
doug.gray@basf.com	www.	buildingstystems	.basf.com		
Buzzi Unicem USA Incorporated	Phone:	(610) 882-4013	Ulti Pave3	The use of products on this list are limited to concrete collars placed around manholes, valves, covers, etc.,	approved
William Krupa	Cell:	(610) 882-5013		unless pre-approved through Materials Division for other applications.	6 /28/2010
100 Brodhead Road Suite 230 Bethlehem PA 18017	Fax:	(610) 868-8795			
william.krupa@buzziunicemusa.com	www.	buzziunicemusa.	com		
Buzzi Unicem USA Incorporated	Phone:	(610) 882-4013	UltiGrout	The use of products on this list are limited to concrete collars placed around manholes, valves, covers, etc.,	approved
William Krupa	Cell:	(610) 882-5013		unless pre-approved through Materials Division for	6 /28/2010
100 Brodhead Road Suite 230	Fax:	(610) 868-8795		other applications.	
Bethlehem PA 18017		b ==i m i o o mo o o			
william.krupa@buzziunicemusa.com		buzziunicemusa.			
Buzzi Unicem USA Incorporated	Phone:	(610) 882-4013	Utility Fill One Step	The use of products on this list are limited to concrete collars placed around manholes, valves, covers, etc.,	approved
William Krupa 100 Brodhead Road Suite 230	Cell:	(610) 882-5013		unless pre-approved through Materials Division for other applications.	6 /28/2010
Bethlehem PA 18017	Fax:	(610) 868-8795			
william.krupa@buzziunicemusa.com	www.	buzziunicemusa.	com		
CTS Cement Manufacturing Corp	Phone:	(800) 929-3030	Rapid Set Cement All	The use of products on this list are limited to concrete	approved
Grant Kao	Cell:	(626) 833-8838		collars placed around manholes, valves, covers, etc., unless pre-approved through Materials Division for	1 /27/1994
12442 Knott Street	Fax:	(714) 379-8270		other applications.	
Garden Grove CA 92841					
gkao@ctscement.com	www.	ctscement.com			
CTS Cement Manufacturing Corp	Phone:	(800) 929-3030	Rapid Set Concrete Mix	The use of products on this list are limited to concrete collars placed around manholes, valves, covers, etc.,	approved
Grant Kao	Cell:	(626) 833-8838		unless pre-approved through Materials Division for other applications.	1 /27/1994
12442 Knott Street Garden Grove CA 92841	Fax:	(714) 379-8270			
gkao@ctscement.com	www.	ctscement.com			
CTS Cement Manufacturing Corp	Phone:	(800) 929-3030	Rapid Set DOT Repair Mix		annrover
Grant Kao	Cell:	(626) 833-8838		collars placed around manholes, valves, covers, etc., unless pre-approved through Materials Division for	approved
12442 Knott Street	Fax:	(714) 379-8270		other applications.	112111334
Garden Grove CA 92841	i dixi	(111) 010 0210			
gkao@ctscement.com	www.	ctscement.com			
CTS Cement Manufacturing Corp	Phone:	(800) 929-3030	Rapid Set Motar Mix	The use of products on this list are limited to concrete collars placed around manholes, valves, covers, etc.,	approved
Grant Kao	Cell:	(626) 833-8838		unless pre-approved through Materials Division for other applications.	1 /27/1994
12442 Knott Street Garden Grove CA 92841	Fax:	(714) 379-8270		ошты аррисацопъ.	
Guidell Glove GA 320+1					

609.02.01 FAST SETTING CONCRETE PRODUCTS (NON STRUCTU	RAL)	
---	------	--

Vendor Name / Address			Product Name	Remarks	
CTS Cement Manufacturing Corporation	Phone:	(800) 929-3030	Rapid Set Mortar Mix Plus	The use of products on this list are limited to concrete collars placed around manholes, valves, covers, etc.,	approved
Grant Kao	Cell:	(626) 833-8838		unless pre-approved through Materials Division for other applications.	9 /25/2017
12442 Knott Street Garden Grove CA 92841	Fax:	(714) 379-8270		Cutto approaches	
gkao@ctscement.com	www.	ctscement.com			
Dayton Superior Corporation	Phone:	(937) 866-0711	Dayton Superior HD-50	The use of products on this list are limited to concrete collars placed around manholes, valves, covers, etc.,	approved
Holly Jergens	Cell:			unless pre-approved through Materials Division for other applications.	9 /30/1996
1125 Byers Rd. Miamisburg OH 75342	Fax:				
hollyjergens@daytonsuperior.com	www.	daytonsuperior.co	om		
Euclid Chemical Company	Phone:	(800) 321-7628	EucoRepair SCC Fast	The use of products on this list are limited to concrete	approved
Mark Ferfolia	Cell:	(216) 692-8342		collars placed around manholes, valves, covers, etc., unless pre-approved through Materials Division for	9 /20/2021
19215 Redwood Rd.	Fax:	(216) 513-9399		other applications. Class R2 Mortar. Approved for all Districts.	
Cleveland OH 44110					
mferfolia@euclidchemical.com		euclidchemical.co	· 		
Euclid Chemical Company Mark Forfolio	Phone:	(800) 321-7628	EucoRepair V100	The use of products on this list are limited to concrete collars placed around manholes, valves, covers, etc.,	approved
Mark Ferfolia 19215 Redwood Rd.	Cell:	(216) 692-8342		unless pre-approved through Materials Division for other applications. Class R2 Mortar. Approved for all	9 /20/2021
Cleveland OH 44110	Fax:	(216) 513-9399		Districts.	
mferfolia@euclidchemical.com	www.	euclidchemical.co	om		
Euclid Chemical Company	Phone:	(800) 321-7628	EucoSpeed	The use of products on this list are limited to concrete collars placed around manholes, valves, covers, etc.,	approved
Brian Lewis	Cell:	(216) 692-8305		unless pre-approved through Materials Division for other applications.	9 /23/1998
19215 Redwood Road Cleveland OH 44110	Fax:	(216) 531-9399		ottor approations.	
blewis@euclidchemical.com	www.	euclidchemical.co	om		
Euclid Chemical Company	Phone:	(800) 321-7628	EucoSpeed MP	The use of products on this list are limited to concrete	
Brian Lewis	Cell:	(216) 692-8305		collars placed around manholes, valves, covers, etc., unless pre-approved through Materials Division for	approved 9 /23/1998
19215 Redwood Road	Fax:	(216) 531-9399		other applications.	9 123/1990
Cleveland OH 44110	Taxi	(210) 001 0000			
blewis@euclidchemical.com	www.	euclidchemical.co	om		
Euclid Chemical Company	Phone:	(800) 321-7628	Express Repair	The use of products on this list are limited to concrete collars placed around manholes, valves, covers, etc.,	approved
Brian Lewis	Cell:	(216) 692-8305		unless pre-approved through Materials Division for other applications.	3 /16/2006
19215 Redwood Road Cleveland OH 44110	Fax:	(216) 531-9399			
blewis@euclidchemical.com	www.	euclidchemical.co	om		
Euclid Chemical Company	Phone:	(800) 321-7628	Hi-Flow Grout	The use of products on this list are limited to concrete	approved
Brian Lewis	Cell:	(216) 692-8305		collars placed around manholes, valves, covers, etc., unless pre-approved through Materials Division for	3 /16/2006
19215 Redwood Road Cleveland OH 44110	Fax:	(216) 531-9399		other applications.	7.13/2000
blewis@euclidchemical.com	www.	euclidchemical.co	om		

Vendor Name / Address			Product Name	Remarks	
	Phone:	(800) 321-7628	Speed Crete 2028 Rapid	The use of products on this list are limited to concrete	
Euclid Chemical Company Brian Lewis		, ,	Speed Crete 2028 Rapid	collars placed around manholes, valves, covers, etc.,	approved
19215 Redwood Road	Cell:	(216) 692-8305		unless pre-approved through Materials Division for other applications.	1 /8 /2004
Cleveland OH 44110	Fax:	(216) 531-9399			
blewis@euclidchemical.com	www.	euclidchemical.co	om		
Euclid Chemical Company	Phone:	(800) 321-4628	VersaSpeed 100	The use of products on this list are limited to concrete	approved
Mark Ferfolia	Cell:	(216) 692-8642		unless pre-approved through Materials Division for	9 /20/2021
19215 Redwood Road	Fax:	(216) 531-9399		other applications. Class R3 Mortar. Approved for all Districts.	0 7207202 1
Cleveland OH 44110		(', ', ', ', ', ', ', ', ', ', ', ', ',			
mferfolia@euclidchemical.com	www.	euclidchemical.co	om		
Euclid Chemical Company	Phone:	(800) 321-4628	Versaspeed LS100	The use of products on this list are limited to concrete collars placed around manholes, valves, covers, etc.,	approved
Mark Ferfolia	Cell:	(216) 692-8642		unless pre-approved through Materials Division for other applications. Class R2 Mortar. Approved for all	9 /20/2021
19215 Redwood Road Cleveland OH 44110	Fax:	(216) 531-9399		Districts.	
mferfolia@euclidchemical.com	www.	euclidchemical.co	om		
Five Star Products Inc.	Phone:	(800) 243-2206	Highway Patch	The use of products on this list are limited to concrete	approved
Ryan Taylor	Cell:	(203) 336-7900		collars placed around manholes, valves, covers, etc., unless pre-approved through Materials Division for	9 /30/1996
60 Parrott Drive	Fax:	(203) 336-7930		other applications.	3 7007 1330
Shelton CT 06484		,			
taylorr@fivestarproducts.com	www.	fivestarproducts.	com		
Five Star Products Inc.	Phone:	(800) 243-2206	Structural Concrete	The use of products on this list are limited to concrete collars placed around manholes, valves, covers, etc.,	approved
Ryan Taylor	Cell:	(203) 336-7900		unless pre-approved through Materials Division for other applications.	9 /30/1996
60 Parrott Drive Shelton CT 06484	Fax:	(203) 336-7930			
taylorr@fivestarproducts.com	NA/NA/NA/	fivoctorproducts	oom		
		fivestarproducts.			
H.B. Fuller Construction Products	Phone:	(331) 454-3763	ProSpec BlendCrete	The use of products on this list are limited to concrete collars placed around manholes, valves, covers, etc.,	approved
Travis Buse 1105 South Frontenac Street	Cell:			unless pre-approved through Materials Division for other applications. Class R3 Mortar. Approved for all	12/31/2019
Aurora IL 60504	Fax:			Districts.	
travis.buse@hbfuller.com	www.	prospec.com			
H.B. Fuller Construction Products	Phone:	(331) 454-3763	ProSpec Premium Patch	The use of products on this list are limited to concrete	approved
Travis Buse	Cell:	,	200	collars placed around manholes, valves, covers, etc., unless pre-approved through Materials Division for	12/31/2019
1105 South Frontenac Street	Fax:			other applications. Class R3 Mortar. Approved for all Districts.	12/3 1/2019
Aurora IL 60504	ı ax.				
travis.buse@hbfuller.com	www.	prospec.com			
Henkel Loctite	Phone:		Loctite PC9410	The use of products on this list are limited to concrete collars placed around manholes, valves, covers, etc.,	approved
Matt Yetka	Cell:	(209) 482-4488	MagnaCrete	unless pre-approved through Materials Division for other applications.	10/17/2008
2735 Paint Drive	Fax:			олю арупоавоно.	
Auburn CA 95603		1 22			
matthew.yetka@henkel.com	www.	loctite.com			

Vendor Name / Address			Product Name	Remarks	
MAPEI Corporation	Phone:	(954) 246-8520	Planigrout 712	The use of products on this list are limited to concrete	approve
Bruce Haller	Cell:	(954) 637-5121		collars placed around manholes, valves, covers, etc., unless pre-approved through Materials Division for	9 /25/2017
1144 E Newport Center Drive Deerfield Beach FL 33442	Fax:	(954) 246-8825		other applications.	
bhaller@mapei.com	www.	mapei.com			
MAPEI Corporation	Phone:	(954) 246-8520	Planitop 18	The use of products on this list are limited to concrete	approve
Bruce Haller	Cell:	(954) 637-5121		collars placed around manholes, valves, covers, etc., unless pre-approved through Materials Division for	3 /24/2017
1144 E Newport Center Drive Deerfield Beach FL 33442	Fax:	(954) 246-8825		other applications.	07=17=011
bhaller@mapei.com	www.	mapei.com			
MAPEI Corporation	Phone:	(954) 246-8520	Planitop 18 ES	The use of products on this list are limited to concrete	approve
Bruce Haller	Cell:	(954) 637-5121		collars placed around manholes, valves, covers, etc., unless pre-approved through Materials Division for	9 /25/2017
1144 E Newport Center Drive	Fax:	(954) 246-8825		other applications.	3 /20/2011
Deerfield Beach FL 33442		(**)			
bhaller@mapei.com	www.	mapei.com			
MAPEI Corporation	Phone:	(954) 246-8520	Planitop 18 TG	The use of products on this list are limited to concrete collars placed around manholes, valves, covers, etc.,	approve
Bruce Haller	Cell:	(954) 637-5121		unless pre-approved through Materials Division for other applications.	9 /24/2018
1144 E Newport Center Drive Deerfield Beach FL 33442	Fax:	(954) 246-8825		оны аррисанов.	
bhaller@mapei.com	www.	mapei.com			
MAPEI Corporation	Phone:	(954) 246-8520	Planitop X	The use of products on this list are limited to concrete collars placed around manholes, valves, covers, etc.,	approve
Bruce Haller	Cell:	(954) 637-5121		unless pre-approved through Materials Division for other applications.	9 /25/2017
1144 E Newport Center Drive Deerfield Beach FL 33442	Fax:	(954) 246-8825		one approxima.	
bhaller@mapei.com	www.	mapei.com			
MAPEI Corporation	Phone:	(954) 246-8520	Planitop XS	The use of products on this list are limited to concrete collars placed around manholes, valves, covers, etc.,	approve
Bruce Haller	Cell:	(954) 637-5121		unless pre-approved through Materials Division for	9 /25/2017
1144 E. Newport Center Drive	Fax:	(954) 246-8825		other applications.	
Deerfield Beach FL 33442 bhaller@mapei.com	www.	mapei.com			
MasterSpec Materials, LLC	Phone:	(702) 997-8838	RiteCrete	The use of products on this list are limited to concrete	
Luisa Flores	Cell:	(505) 974-0421		collars placed around manholes, valves, covers, etc., unless pre-approved through Materials Division for	approve
806 Buchanan Blvd, Ste 115-294	Fax:	(303) 374-0421		other applications.	9 /24/2018
Boulder City NV 89005	Tax.				
info@masterspecmaterials.com	www.	masterspecmate	rials.com		
Phoscrete Corporation	Phone:	(561) 420-0595	Phoscrete HC	The use of products on this list are limited to concrete collars placed around manholes, valves, covers, etc.,	approve
Brian Mintz	Cell:	(727) 944-4368		unless pre-approved through Materials Division for other applications. Ext.719.	3 /24/2017
265 S. Federal Hwy #320 Deerfield Beach FL 33441	Fax:	(561) 420-0599		otrei applications. Ext./ 19.	
Deemeid Deach 1 L 33++1					

Vendor Name / Address			Product Name	Remarks	
Sika Corporation	Phone:	(201) 508-6865	Sikacrete 321FS	The use of products on this list are limited to concrete	_
Brandon McNamara		` ,	Sikaciete 321i 3	collars placed around manholes, valves, covers, etc., unless pre-approved through Materials Division for	approved
201 Polito Avenue	Cell:	(201) 508-6865		other applications.	12/28/2016
Lyndhurst NJ 07071	Fax:				
mcnamara.brandon@us.sika.com	usa.s	ika.com			
Sika Corporation	Phone:	(201) 508-6865	Sikaquick 2500	The use of products on this list are limited to concrete	approved
Brandon McNamara	Cell:	(201) 508-6865		collars placed around manholes, valves, covers, etc., unless pre-approved through Materials Division for	12/28/2016
201 Polito Avenue	Fax:	(') ' ' ' ' ' ' ' ' ' ' ' ' ' ' ' ' '		other applications.	12/20/2010
Lyndhurst NJ 07071					
mcnamara.brandon@us.sika.com	usa.s	ika.com			
SpecChem, LLC	Phone:	(816) 968-5600	RepCon 928	The use of products on this list are limited to concrete collars placed around manholes, valves, covers, etc,	approved
Michael Lemark	Cell:	(562) 489-9607		unless pre-approved through Materials Division for other applications.	5 /7 /2013
1511 Baltimore Ave., Suite 600	Fax:			one approach.	
Kansas City MO 64108		an a a da a malla a a ma			
mlemark@specchemllc.com		specchemllc.com			
The QUIKRETE Companies, LLC	Phone:	(404) 634-9100	QUIKRETE Comm. Grade FastSet Repair Mortar	Class R2 Mortar. Approved for all Districts. The use of products on this list are limited to concrete collars	approved
Anthony Ferrante 500 Marathon Parkway	Cell:	(800) 282-5828	1241	placed around manholes, valves, covers, etc., unless pre-approved through Materials Division for other	12/10/2020
Lawrenceville GA 30046	Fax:	(770) 237-2548		applications.	
anthony.ferrante@quikrete.com	www.	quikrete.com			
The QUIKRETE Companies, LLC	Phone:	(404) 634-9100	QUIKRETE Commerical	Class R3 Mortar. Approved for all Districts. The use	approved
Anthony Ferrante	Cell:	(800) 282-5828	Grade FastSet DOT Mix	of products on this list are limited to concrete collars placed around manholes, valves, covers, etc., unless	12/10/2020
500 Marathon Parkway	Fax:	(770) 237-2548	1244-56	pre-approved through Materials Division for other applications.	12/10/2020
Lawrenceville GA 30046		('', ''			
anthony.ferrante@quikrete.com	www.	quikrete.com			
US Concrete Products	Phone:	(866) 827-8727	HP Concrete	The use of products on this list are limited to concrete collars placed around manholes, valves, covers, etc.,	approved
Thomas Brennan	Cell:	(410) 561-8770		unless pre-approved through Materials Division for other applications.	10/22/2004
16 Greenmeadow Drive Timonium MD 21093	Fax:	(410) 561-8771			
tjbrennan@uscproducts.com	www.	uscproducts.com			
US Mix Company	Phone:	·	US SPEC Quickset	The use of products on this list are limited to concrete	
Andrew Beaty		, ,	os s. Le Quienset	collars placed around manholes, valves, covers, etc., unless pre-approved through Materials Division for	approved
112 South Santa Fe Drive	Cell:	(303) 489-1083		other applications.	3 /24/2017
Denver CO 80223	Fax:	(303) 722-8426			
andrew.beaty@oldcastle.com	www.	usspec.com			
US Mix Company	Phone:	(303) 778-7227	US SPEC SC Concrete	The use of products on this list are limited to concrete	approved
Andrew Beaty	Cell:	(303) 489-1083		collars placed around manholes, valves, covers, etc., unless pre-approved through Materials Division for	9 /20/2021
112 South Santa Fe Drive Denver CO 80223	Fax:	(303) 722-8426		other applications. Class R3 Concrete. Approved for all Districts.	
andrew.beaty@oldcastle.com	www.	usspec.com			

609.02.01 FAST SI Vendor Name / Address			NON STRUCTURAL) Product Name	Remarks	
venuoi ivuine / Auuress			Froduct Name	NETTIVINS	
US Mix Company	Phone:	(303) 778-7227	US SPEC STR Mortar CI	The use of products on this list are limited to concrete collars placed around manholes, valves, covers, etc.,	approved
Andrew Beaty	Cell:	(303) 489-1083		unless pre-approved through Materials Division for other applications.	9 /24/2018
112 South Santa Fe Drive Denver CO 802	Fax:	(303) 722-8426		сил орржили.	
andrew.beaty@oldcastle.com	www.	usspec.com			
US Mix Company	Phone:	(303) 778-7227	US SPEC Transpatch	The use of products on this list are limited to concrete	approved
Andrew Beaty	Cell:	(303) 489-1083		collars placed around manholes, valves, covers, etc., unless pre-approved through Materials Division for	3 /24/2017
112 South Santa Fe Drive Denver CO 802	Fax:	(303) 722-8426		other applications.	
andrew.beaty@oldcastle.com	www.	usspec.com			
US Mix Company	Phone:	(303) 778-7227	US SPEC Transpatch	The use of products on this list are limited to concrete	approved
Andrew Beaty	Cell:	(303) 489-1083	Concrete	collars placed around manholes, valves, covers, etc., unless pre-approved through Materials Division for	9 /3 /2014
112 South Santa Fe Drive Denver CO 802	Fax:	(303) 722-8426		other applications.	0,0,20
andrew.beaty@oldcastle.com	www.	usspec.com			
US Mix Company	Phone:	(303) 778-7227	US SPEC Transpatch EXT	The use of products on this list are limited to concrete collars placed around manholes, valves, covers, etc.,	approved
Andrew Beaty	Cell:	(303) 489-1083		unless pre-approved through Materials Division for other applications.	3 /24/2017
112 South Santa Fe Drive Denver CO 802	Fax:	(303) 722-8426		other approachers.	
andrew.beaty@oldcastle.com	www.	usspec.com			
W.R. Meadows	Phone:	(224) 325-1080	Futura-15-Very Rapid-	The use of products on this list are limited to concrete	approved
Chris Mader	Cell:		Hardening Hztl. Repair Mortar	collars placed around manholes, valves, covers, etc., unless pre-approved through Materials Division for	8 /21/2008
300 Industrial Dr.	Fax:		Wortar	other applications.	
Hampshire IL 601					
dot@wrmeadows.com	www.	wrmeadows.com			
Western Material & Design	Phone:	(816) 380-4747	FasTrac 246	Class R3 Mortar. Approved for all Districts. The use of products on this list are limited to concrete collars	approved
Zach Gebhardt	Cell:			placed around manholes, valves, covers, etc., unless pre-approved through Materials Division for other	3 /11/2021
101 E Walnut Street Archie MO 647	Fax:			applications.	
zgebhardt@wmdus.com		cproducts.com			
610.03.06 ARTICU	JLATED CONCRET				
Vendor Name / Address	CATED CONCRET	L BLOCK	Product Name	Remarks	
Basalite Concrete Products, LLC	C Phone:	(775) 358-1200	UltraFlex	This is a general QPL ONLY; the unit will be selected	annrovos
James Motarex	Cell:	(775) 745-1286		based on the specific project requirements.	approved 11/18/2009
335 Greg Street	Fax:	(775) 359-5997			11/10/2009
Sparks NV 894	131-6295	(110) 000 0001			
james.motarex@basalite.com	www.	basalite.com			
CONTECH	Phone:	(800) 338-1122	Armorflex	This is a general QPL ONLY; the unit will be selected based on the specific project requirements.	approved
Daniel Priest	Cell:	(513) 645-7000		based on the specific project requirements.	10/23/2008
9025 Centre Pointe Drive Suite West Chester OH 430	Fax:	. ,			1, 20, 2000
dpriest@conteches.com	www.	conteches.com			

Vendor Name / Address	CONCRET		Product Name	Remarks	
	DI.	(0.00) 555 115			
CONTECH	Phone:	(800) 338-1122	Petraflex	This is a general QPL ONLY; the unit will be selected based on the specific project requirements.	approved
Daniel Priest 9025 Centre Pointe Drive Suite 400	Cell:	(513) 645-7000			10/23/2008
West Chester OH 43069	Fax:				
dpriest@conteches.com	www.	conteches.com			
			Charablack	This is a general QPL ONLY; the unit will be selected	
Shoretec Cody Colvin	Phone:	(225) 273-9600	Shoreblock	based on the specific project requirements.	approved
510 O'Neal Lane Ext	Cell:	(225) 328-0545			3 /23/2009
Baton Rouge LA 70819	Fax:	(225) 273-0400			
ccolvin@premier-concrete.com	www.	shoretec.com			
Shoretec	Phone:	(225) 273-9600	Shoretec	This is a general QPL ONLY; the unit will be selected	
Cody Colvin	Cell:	(225) 328-0545		based on the specific project requirements.	approved
510 O'Neal Lane Ext	Fax:	(225) 273-0400			3 /23/2009
Baton Rouge LA 70819	ı ax.	(223) 273-0400			
ccolvin@premier-concrete.com	www.	shoretec.com			
Soil Retention Products, Inc.	Phone:	(760) 966-6090	Enviroflex	This is a general QPL ONLY; the unit will be selected	approved
Nick Jansson	Cell:			based on the specific project requirements.	8 /23/2011
1265 Carlsbad Village Dr., Suite 100	Fax:	(760) 966-6099			
Carlsbad CA 92008		, ,			
njansson@soilrentention.com	www.	soilretention.com			
613.02.01 DETECTABLE W	/ARNING	S (ADA TILE)			
Vendor Name / Address			Product Name	Remarks	
ADA Solutions, a Surewerx Brand	Phone:	(910) 695-5462	Iron Dome Cast Iron	Approved for cast iron in Patina (natural).	approved
ADA Solutions, a Surewerx Brand John Stieby	Phone: Cell:	(910) 695-5462	Iron Dome Cast Iron Detectable Warning Plates	**	approved 3 /14/2022
John Stieby 323 Andover Street		(910) 695-5462 (978) 262-9125		**	
John Stieby 323 Andover Street Wilmington MA 01887	Cell: Fax:	(978) 262-9125		**	
John Stieby 323 Andover Street	Cell: Fax:	, ,		**	• •
John Stieby 323 Andover Street Wilmington MA 01887 jstieby@surewerx.com MetaDome, LLC	Cell: Fax:	(978) 262-9125 le.com		**	3 /14/2022
John Stieby 323 Andover Street Wilmington MA 01887 jstieby@surewerx.com MetaDome, LLC Duane Sippola	Cell: Fax: adati	(978) 262-9125 le.com	Detectable Warning Plates		3 /14/2022
John Stieby 323 Andover Street Wilmington MA 01887 jstieby@surewerx.com MetaDome, LLC Duane Sippola P.O. Box 7534	Cell: Fax: adati	(978) 262-9125 le.com (608) 249-8644	Detectable Warning Plates		3 /14/2022 approved
John Stieby 323 Andover Street Wilmington MA 01887 jstieby@surewerx.com MetaDome, LLC Duane Sippola P.O. Box 7534 Madison WI 53707	Cell: Fax: adati Phone: Cell: Fax:	(978) 262-9125 le.com (608) 249-8644 (608) 692-0837 (608) 249-8922	Detectable Warning Plates		3 /14/2022 approved
John Stieby 323 Andover Street Wilmington MA 01887 jstieby@surewerx.com MetaDome, LLC Duane Sippola P.O. Box 7534 Madison WI 53707 ds@metadome.com	Cell: Fax: adati Phone: Cell: Fax: www.	(978) 262-9125 le.com (608) 249-8644 (608) 692-0837 (608) 249-8922 metadome.com	Detectable Warning Plates CAST-DWD Cast Iron	Approved for cast iron in Patina (natural).	3 /14/2022 approved
John Stieby 323 Andover Street Wilmington MA 01887 jstieby@surewerx.com MetaDome, LLC Duane Sippola P.O. Box 7534 Madison WI 53707 ds@metadome.com Neenah Enterprises	Cell: Fax: adati Phone: Cell: Fax: www.	(978) 262-9125 le.com (608) 249-8644 (608) 692-0837 (608) 249-8922 metadome.com (503) 545-9322	Detectable Warning Plates CAST-DWD Cast Iron		3 /14/2022 approved 9 /20/2021
John Stieby 323 Andover Street Wilmington MA 01887 jstieby@surewerx.com MetaDome, LLC Duane Sippola P.O. Box 7534 Madison WI 53707 ds@metadome.com Neenah Enterprises James Malloy	Cell: Fax: adati Phone: Cell: Fax: www. Phone: Cell:	(978) 262-9125 le.com (608) 249-8644 (608) 692-0837 (608) 249-8922 metadome.com (503) 545-9322 (800) 558-5075	Detectable Warning Plates CAST-DWD Cast Iron	Approved for cast iron in Patina (natural).	3 /14/2022 approved 9 /20/2021
John Stieby 323 Andover Street Wilmington MA 01887 jstieby@surewerx.com MetaDome, LLC Duane Sippola P.O. Box 7534 Madison WI 53707 ds@metadome.com Neenah Enterprises	Cell: Fax: adati Phone: Cell: Fax: www.	(978) 262-9125 le.com (608) 249-8644 (608) 692-0837 (608) 249-8922 metadome.com (503) 545-9322	Detectable Warning Plates CAST-DWD Cast Iron	Approved for cast iron in Patina (natural).	3 /14/2022 approved 9 /20/2021
John Stieby 323 Andover Street Wilmington MA 01887 jstieby@surewerx.com MetaDome, LLC Duane Sippola P.O. Box 7534 Madison WI 53707 ds@metadome.com Neenah Enterprises James Malloy 2121 Brooks Ave. #4700	Cell: Fax: adati Phone: Cell: Fax: www. Phone: Cell:	(978) 262-9125 le.com (608) 249-8644 (608) 692-0837 (608) 249-8922 metadome.com (503) 545-9322 (800) 558-5075 (920) 729-3661	Detectable Warning Plates CAST-DWD Cast Iron	Approved for cast iron in Patina (natural).	3 /14/2022 approved 9 /20/2021
John Stieby 323 Andover Street Wilmington MA 01887 jstieby@surewerx.com MetaDome, LLC Duane Sippola P.O. Box 7534 Madison WI 53707 ds@metadome.com Neenah Enterprises James Malloy 2121 Brooks Ave. #4700 Neenah WI 54957 james.malloy@neenahenterprises.com	Cell: Fax: adati Phone: Cell: Fax: www. Phone: Cell: Fax:	(978) 262-9125 le.com (608) 249-8644 (608) 692-0837 (608) 249-8922 metadome.com (503) 545-9322 (800) 558-5075 (920) 729-3661	CAST-DWD Cast Iron Detectable Warning Plate	Approved for cast iron in Patina (natural).	approved 9 /20/2021 approved 6 /22/2021
John Stieby 323 Andover Street Wilmington MA 01887 jstieby@surewerx.com MetaDome, LLC Duane Sippola P.O. Box 7534 Madison WI 53707 ds@metadome.com Neenah Enterprises James Malloy 2121 Brooks Ave. #4700 Neenah WI 54957	Cell: Fax: adati Phone: Cell: Fax: www. Phone: Cell: Fax: nfco. Phone:	(978) 262-9125 le.com (608) 249-8644 (608) 692-0837 (608) 249-8922 metadome.com (503) 545-9322 (800) 558-5075 (920) 729-3661 com (866) 439-3216	Detectable Warning Plates CAST-DWD Cast Iron	Approved for cast iron in Patina (natural). Approved for cast iron in Patina (natural).	approved approved 6 /22/2021
John Stieby 323 Andover Street Wilmington MA 01887 jstieby@surewerx.com MetaDome, LLC Duane Sippola P.O. Box 7534 Madison WI 53707 ds@metadome.com Neenah Enterprises James Malloy 2121 Brooks Ave. #4700 Neenah WI 54957 james.malloy@neenahenterprises.com StrongGo, LLC	Cell: Fax: adati Phone: Cell: Fax: www. Phone: Cell: Fax: nfco. Phone: Cell:	(978) 262-9125 le.com (608) 249-8644 (608) 692-0837 (608) 249-8922 metadome.com (503) 545-9322 (800) 558-5075 (920) 729-3661 com (866) 439-3216 (520) 547-3510	CAST-DWD Cast Iron Detectable Warning Plate	Approved for cast iron in Patina (natural). Approved for cast iron in Patina (natural).	approved 9 /20/2021 approved 6 /22/2021
John Stieby 323 Andover Street Wilmington MA 01887 jstieby@surewerx.com MetaDome, LLC Duane Sippola P.O. Box 7534 Madison WI 53707 ds@metadome.com Neenah Enterprises James Malloy 2121 Brooks Ave. #4700 Neenah WI 54957 james.malloy@neenahenterprises.com StrongGo, LLC Jennifer Rinn	Cell: Fax: adati Phone: Cell: Fax: www. Phone: Cell: Fax: nfco. Phone:	(978) 262-9125 le.com (608) 249-8644 (608) 692-0837 (608) 249-8922 metadome.com (503) 545-9322 (800) 558-5075 (920) 729-3661 com (866) 439-3216	CAST-DWD Cast Iron Detectable Warning Plate	Approved for cast iron in Patina (natural). Approved for cast iron in Patina (natural).	approved approved 6 /22/2021

613.02.01 DETECTABLE	WARNING	S (ADA TILE)			
Vendor Name / Address			Product Name	Remarks	
TufTile, Inc.	Phone:	(847) 307-3070	TufTile Cast Iron Tile and	Approved for cast iron in Patina (natural).	approved
Don Kimble	Cell:	(847) 307-3078	Radius Wedge Tiles		6 /22/2021
1200 Flex Court	Fax:	(847) 550-8004			
Lake Zurich IL 60047		. 6.1			
don@tuftile.com	www.	tuftile.com			
616.02.01 PLASTIC FEN	CE FABRIC				
Vendor Name / Address			Product Name	Remarks	
CONTECH	Phone:	(800) 338-1122	Safety Geogrid		approved
Neil Erickson	Cell:	(916) 635-0760			5 /15/2002
9025 Centre Pointe Drive Suite 400	Fax:				
West Chester OH 43069 nerickson@conteches.com	24/14/14/	contoches com			
		conteches.com			
Conwed Plastics	Phone:	(800) 426-6933	Safety Fence		approved
Customer Service 2810 Weeks Ave. SE	Cell:	(612) 623-1700			10/10/1999
Minneapolis MN 55414	Fax:	(612) 623-2500			
customer.service@swmintl.com	swmi	ntl.com			
616.03.01 FENCE POST	BAG MIX C	ONCRETE	Product Name	Remarks	
Vendor Name / Address				Remarks	
CTS Cement Manufacturing Corp	Phone:	(714) 793-1040	CTS 24/6 Concrete Mix		approved
Grant Kao 12442 Knott Street	Cell:	(626) 833-8838			9 /20/2021
Garden Grove CA 92841	Fax:	(714) 379-8270			
	www.	ctscement.com			
gkao@ctscement.com		ctscement.com	Dispitor 10		
gkao@ctscement.com MAPEI Corporation	Phone:	(954) 246-8520	Planitop 18		approved
gkao@ctscement.com MAPEI Corporation Bruce Haller	Phone: Cell:	(954) 246-8520 (954) 637-5121	Planitop 18		approved
gkao@ctscement.com MAPEI Corporation	Phone:	(954) 246-8520	Planitop 18		• •
gkao@ctscement.com MAPEI Corporation Bruce Haller 1144 E. Newport Center Drive	Phone: Cell: Fax:	(954) 246-8520 (954) 637-5121	Planitop 18		• •
gkao@ctscement.com MAPEI Corporation Bruce Haller 1144 E. Newport Center Drive Deerfield Beach FL 33442 bhaller@mapei.com	Phone: Cell: Fax:	(954) 246-8520 (954) 637-5121 (954) 246-8825 mapei.com			6 /11/2020
gkao@ctscement.com MAPEI Corporation Bruce Haller 1144 E. Newport Center Drive Deerfield Beach FL 33442	Phone: Cell: Fax: www.	(954) 246-8520 (954) 637-5121 (954) 246-8825 mapei.com (954) 246-8520	Planitop 18 Planitop 18 TG		6 /11/2020 approved
gkao@ctscement.com MAPEI Corporation Bruce Haller 1144 E. Newport Center Drive Deerfield Beach FL 33442 bhaller@mapei.com MAPEI Corporation	Phone: Cell: Fax: www. Phone: Cell:	(954) 246-8520 (954) 637-5121 (954) 246-8825 mapei.com (954) 246-8520 (954) 637-5121			6 /11/2020
gkao@ctscement.com MAPEI Corporation Bruce Haller 1144 E. Newport Center Drive Deerfield Beach FL 33442 bhaller@mapei.com MAPEI Corporation Bruce Haller	Phone: Cell: Fax: www.	(954) 246-8520 (954) 637-5121 (954) 246-8825 mapei.com (954) 246-8520			6 /11/2020 approved
gkao@ctscement.com MAPEI Corporation Bruce Haller 1144 E. Newport Center Drive Deerfield Beach FL 33442 bhaller@mapei.com MAPEI Corporation Bruce Haller 1144 E. Newport Center Drive	Phone: Cell: Fax: www. Phone: Cell: Fax:	(954) 246-8520 (954) 637-5121 (954) 246-8825 mapei.com (954) 246-8520 (954) 637-5121			6 /11/2020 approved
gkao@ctscement.com MAPEI Corporation Bruce Haller 1144 E. Newport Center Drive Deerfield Beach FL 33442 bhaller@mapei.com MAPEI Corporation Bruce Haller 1144 E. Newport Center Drive Deerfield Beach FL 33442	Phone: Cell: Fax: www. Phone: Cell: Fax:	(954) 246-8520 (954) 637-5121 (954) 246-8825 mapei.com (954) 246-8520 (954) 637-5121 (954) 246-8825	Planitop 18 TG Crack Resistant Concrete		6 /11/2020 approved
gkao@ctscement.com MAPEI Corporation Bruce Haller 1144 E. Newport Center Drive Deerfield Beach FL 33442 bhaller@mapei.com MAPEI Corporation Bruce Haller 1144 E. Newport Center Drive Deerfield Beach FL 33442 bhaller@mapei.com The QUIKRETE Companies, LLC Anthony Ferrante	Phone: Cell: Fax: www. Phone: Cell: Fax: www.	(954) 246-8520 (954) 637-5121 (954) 246-8825 mapei.com (954) 246-8520 (954) 637-5121 (954) 246-8825 mapei.com	Planitop 18 TG		approved 6 /11/2020
gkao@ctscement.com MAPEI Corporation Bruce Haller 1144 E. Newport Center Drive Deerfield Beach FL 33442 bhaller@mapei.com MAPEI Corporation Bruce Haller 1144 E. Newport Center Drive Deerfield Beach FL 33442 bhaller@mapei.com The QUIKRETE Companies, LLC Anthony Ferrante 500 Marathon Parkway	Phone: Cell: Fax: www. Phone: Cell: Fax: www.	(954) 246-8520 (954) 637-5121 (954) 246-8825 mapei.com (954) 246-8520 (954) 637-5121 (954) 246-8825 mapei.com (404) 634-9100	Planitop 18 TG Crack Resistant Concrete		approved 6 /11/2020 approved
gkao@ctscement.com MAPEI Corporation Bruce Haller 1144 E. Newport Center Drive Deerfield Beach FL 33442 bhaller@mapei.com MAPEI Corporation Bruce Haller 1144 E. Newport Center Drive Deerfield Beach FL 33442 bhaller@mapei.com The QUIKRETE Companies, LLC Anthony Ferrante	Phone: Cell: Fax: www. Phone: Cell: Fax: www. Phone: Cell: Fax:	(954) 246-8520 (954) 637-5121 (954) 246-8825 mapei.com (954) 246-8520 (954) 637-5121 (954) 246-8825 mapei.com (404) 634-9100 (800) 282-5828	Planitop 18 TG Crack Resistant Concrete		approved 6 /11/2020 approved

Vendor Name / Address			Product Name	Remarks	
The QUIKRETE Companies, LLC	Phone:	(404) 634-9100	Fiber Reinforced Deck Mi	x	approved
Anthony Ferrante	Cell:	(800) 282-5828			6 /22/2021
500 Marathon Parkway	Fax:	(770) 237-2548			0 / == / = 0 = .
Lawrenceville GA 30046		,			
anthony.ferrante@quikrete.com	www.	quikrete.com			
The QUIKRETE Companies, LLC	Phone:	(404) 634-9100	Form and Pour Concrete		approved
Anthony Ferrante	Cell:	(800) 282-5828	Mix MS		6 /22/2021
500 Marathon Parkway	Fax:	(770) 237-2548			
Lawrenceville GA 30046 anthony.ferrante@quikrete.com	www.	quikrete.com			
The QUIKRETE Companies, LLC	Phone:	(404) 634-9100	QUIKRETE 1101		approved
Anthony Ferrante	Cell:	(800) 282-5828	CONCRETE MIX 80LB		6 /22/2021
500 Marathon Parkway	Fax:	(770) 237-2548			0 12212021
Lawrenceville GA 30046		() =			
anthony.ferrante@quikrete.com	www.	quikrete.com			
618.02.01 GUARDRAIL C	FFSET BLC	OCKS	- 1		
Vendor Name / Address			Product Name	Remarks	
rizona Structural Laminators	Phone:	(928) 333-5501	Glue Laminated Wood	For use on w-beam and thrie-beam guardrails	approved
Ginger Wiltbank 2000 W. Central Ave.	Cell:				3 /10/2004
Z000 W. Central Ave. Eagar AZ 85925	Fax:	(928) 333-4403			
gwiltbank@azglulam.com	www.	azglulam.com			
Mondo Polymer Technologies, Inc.	Phone:	(888) 607-4790	GB14SH1 Composite	8". For use on Midwestern Guardrail installations.	approved
Maggie Ellis	Cell:	(740) 376-9396	Guardrail Blockout		12/17/2018
27620 State Rt. 7 / P.O. Box 250	Fax:	(740) 376-9960			12/11/2010
Reno OH 45773		()			
maggie@mondopolymer.com	www.	mondopolymer.co	om		
Mondo Polymer Technologies, Inc.	Phone:	(888) 607-4790	GB14SH2 Composite	8". For use on Midwestern Guardrail installations.	approved
Maggie Ellis	Cell:	(740) 376-9396	Guardrail Block		12/17/2018
27620 State Route 7 / P.O. Box 250	Fax:	(740) 376-9960			
Reno OH 45773 maggie@mondopolymer.com	www.	mondopolymer.co	om		
Mondo Polymer Technologies, Inc.	Phone:	(888) 607-4790	MGS14SH Composite	12". For use on Midwestern Guardrail installations.	
Maggie Ellis	Cell:	(740) 376-9396	Guardrail Blockout		approved
27620 State Rt. 7 / P.O. Box 250	Fax:	(740) 376-9390			3 /27/2019
Reno OH 45773	ı ax.	(140) 310-3300			
maggie@mondopolymer.com	www.	mondopolymer.co	om		
Mondo Polymer Technologies, Inc.	Phone:	(888) 607-4790	TB21SH Composite	Usage permitted only when creating MGS transition	approved
Maggie Ellis	Cell:	(740) 376-9396	Guardrail Blockout	or repairing existing thrie-beam.	4 /1 /2020
27620 State Rt. 7 / PO Box 250 Reno OH 45773	Fax:	(740) 376-9960			,_020
maggie@mondopolymer.com	www	mondopolymer.co	om		

Trinity Highway Products, LLC Paul Kruse 15601Dallas Parkway, Suite 525	Phone:				
Addison TX 75001	Cell: Fax:	(916) 644-9102	12in King MASH16 Composite Block	12". For use on Midwestern Guardrail installations.	approved
paul.kruse@trin.net	www.	trinityhighway.cor	n		
Trinity Highway Products, LLC Chelsea Dunn 15601Dallas Parkway, Suite 525 Addison TX 75001 chelsea.dunn@trin.net	Phone: Cell: Fax:	(214) 589-8056	8in King MASH16 Composite Block	8". For use on Midwestern Guardrail installations.	approve 3 /11/2021
		tiiiityiiigiiway.coi	11		
618.02.01a GUARDRAIL T Vendor Name / Address	ERMINAL		Product Name	Remarks	
Lindsay Transportation Solutions, LLC Larry Savage 18135 Burke Street, Suite 100 Omaha NE 68022 larry.savage@lindsay.com	Phone: Cell: Fax: www.	(402) 829-6800 (916) 474-9644 (402) 829-6834 lindsay.com/infra	MAX-Tension structure	TANGENTIAL; MASH TL-3	approved 3 /27/2019
Lindsay Transportation Solutions, LLC Larry Savage 18135 Burke Street, Suite 100 Omaha NE 68022 larry.savage@lindsay.com	Phone: Cell: Fax:	(402) 829-6800 (916) 474-9644 (402) 829-6834 lindsay.com/infra	MAX-Tension	MEDIAN; MASH TL-3	approved 3 /27/2019
Road Systems Incorporated Kaddo Kothmann 3616 Old Howard County Airport Road Big Spring TX 79720 kaddo@basin-net.net	Phone: Cell: Fax:	(432) 263-2435 (432) 517-0697 (432) 267-4039 roadsystems.com	MSKT (MASH Sequentially Kinking Terminal)	TANGENTIAL; MASH, TL-3 Compliant	approved
Road Systems, Inc. Kaddo Kothmann 3616 Old Howard County Airport Road Big Spring TX 79720 kaddo@baisn-net.net	Phone: Cell: Fax: www.	(432) 263-2435 (432) 517-0697 (432) 267-4039 roadsystems.com	MFLEAT	FLARED; MASH TL-3	approved 9 /17/2019
Trinity Highway Products, LLC Paul Kruse 15601 Dallas Parkway, Suite 525 Addison TX 75001 Daul.kruse@trin.net	Phone: Cell: Fax:	(916) 644-9102		TANGENTIAL; MASH, TL-3 Compliant	approved 7 /2 /2018
		trinityhighway.cor	11		
619.02.01a GUIDEPOSTS (Vendor Name / Address	(FLEXIBLE)		Product Name	Remarks	

619.02.01a GUIDEPOSTS Vendor Name / Address	(,		Product Name	Remarks	
Carsonite Composites Cynthia Young	Phone: Cell:	(800) 648-7916 (803) 940-1190		Type 2; standard surface and soil/ground mount options available	approved
19845 US Highway 76 Newberry SC 29108 cindy.young@valmont.com	Fax:	(803) 276-8940 carsonite.com			
Energy Absorption Systems, Inc. Paul Kruse 15601 Dallas Parkway, Suite 525 Addison TX 75001 paul.kruse@trin.net	Phone: Cell: Fax:	(916) 644-9102 TrinityHighway.cc	RT 360 HD BD Tub	Type 2; minimum embedment depth: 430 mm (17 inches); standard surface and surface/soil mount options available	approved 10/5 /2008
<u> </u>				Turn Our initiative and a department of the A2O area (A7	
Energy Absorption Systems, Inc. Paul Kruse 15601 Dallas Parkway, Suite 525 Addison TX 75001	Phone: Cell: Fax:	(916) 644-9102	RT 360 HD Tub	Type 2; minimum embedment depth: 430 mm (17 inches); standard surface and surface/soil mount options available	approved 10/5 /2008
paul.kruse@trin.net	www	TrinityHighway.co	om		
Energy Absorption Systems, Inc.	Phone:	, , ,	SH Barrier Replaceable	Type 2; minimum embedment depth: 430 mm (17 inches); standard surface and surface/soil mount	approved
Paul Kruse 15601 Dallas Parkway, Suite 525 Addison TX 75001	Cell: Fax:			options available	10/5 /2008
paul.kruse@trin.net	www.	TrinityHighway.co	om		
Energy Absorption Systems, Inc.	Phone:	(916) 644-9102	SH Dura Post	Type 2; minimum embedment depth: 430 mm (17	approved
Paul Kruse	Cell:	,		inches); standard surface and surface/soil mount options available	10/5 /2008
15601 Dallas Parkway, Suite 525 Addison TX 75001	Fax:				10/0 /2000
paul.kruse@trin.net	www.	TrinityHighway.co	om		
Energy Absorption Systems, Inc.	Phone:	(916) 644-9102	SH K-Marker	Type 2; minimum embedment depth: 430 mm (17 inches); standard surface and surface/soil mount	approved
Paul Kruse 15601 Dallas Parkway, Suite 525 Addison TX 75001	Cell: Fax:			options available	10/5 /2008
paul.kruse@trin.net	www.	TrinityHighway.co	om		
Energy Absorption Systems, Inc.	Phone:	(916) 644-9102	SH Tubular	Type 2; minimum embedment depth: 430 mm (17	approved
Paul Kruse	Cell:			inches); standard surface and surface/soil mount options available	10/5 /2008
15601 Dallas Parkway, Suite 525 Addison TX 75001	Fax:				
paul.kruse@trin.net	www.	TrinityHighway.co	om		
Pexco, LLC	Phone:	(253) 284-8000	FG 300 Complete Curb	MASH TL-3; Type 2; standard surface and soil/ground mount options available	approved
Craig Schulz	Cell:	(253) 284-8005			6 /19/2009
3110 70th Avenue East Tacoma WA 98424	Fax:	(253) 284-8080			
craig.schulz@pexco.com	www.	pexco.com			

619.02.01a GU Vendor Name / Addr		(FLEXIBLE)		Product Name	Remarks	
		Dhara	(050) 004 0000			
Pexco, LLC Craig Schulz		Phone:	(253) 284-8000	FG 300 Model EFX	Type 2; standard surface and soil/ground mount options available	approved
3110 70th Avenue East		Cell:	(253) 284-8005			6 /19/2009
Tacoma WA	98424	Fax:	(253) 284-8080			
craig.schulz@pexco.com		www.	pexco.com			
Pexco, LLC		Phone:	(253) 284-8000	FG 300 Model PE	Type 2; standard surface and soil/ground mount options available	approved
Craig Schulz		Cell:	(253) 284-8005		options available	10/15/1999
3110 70th Avenue East	00404	Fax:	(253) 284-8080			
Tacoma WA	98424					
craig.schulz@pexco.com		www.	pexco.com			
Pexco, LLC		Phone:	(253) 284-8000	FG 300 Model UR	Type 2; standard surface and soil/ground mount options available	approved
Craig Schulz 3110 70th Avenue East		Cell:	(253) 284-8005			10/15/1999
Tacoma WA	98424	Fax:	(253) 284-8080			
craig.schulz@pexco.com		www.	pexco.com			
Pexco, LLC		Phone:	(253) 284-8000	Flexi-Guide FG 348	Type XI sheeting is required.	approved
Craig Schulz		Cell:		Ground Mount		9 /17/2020
3110 70th Ave. East Tacoma WA	98424	Fax:	(253) 284-8080			
craig.schulz@pexco.com		www.	pexco.com/traffic			
Pexco, LLC		Phone:	(253) 284-8000	TSM Series		approved
Craig Schulz		Cell:	(253) 284-8005			9 /3 /2014
3110 70th Avenue East Tacoma WA	98424	Fax:	(253) 284-8080			
craig.schulz@pexco.com	30424	www.	pexco.com			
SHUR-TITE Products		Phone:	(512) 218-9500	Driveable Del	Type 2; standard surface and surface/soil mount	
Gary Champ		Cell:	(012) 210 0000		options available	approved
P.O. Box 965			(512) 388-0417			4 /30/2009
Hutto TX	78634	T GA.	(012) 000 0417			
gary@shur-tite.com		www.	shur-tite.com			
SHUR-TITE Products		Phone:	(512) 218-9500	Shur-Flex Guardrail Clamp	Type 2; standard surface and surface/soil mount options available	approved
Gary Champ		Cell:			options available	4 /30/2009
P.O. Box 965		Fax:	(512) 388-0417			
Hutto TX	78634					
gary@shur-tite.com		www.	shur-tite.com			
SHUR-TITE Products		Phone:	(512) 218-9500	Shur-Tite Cable Barrier	Type 2; standard surface and soil/ground mount options available	approved
Gary Champ		Cell:				4 /30/2009
P.O. Box 965 Hutto TX	78634	Fax:	(512) 388-0417			
gary@shur-tite.com	, 000 1	www	shur-tite.com			
S, Coa. a.c		******				

SHUR-TITE Products	Vendor Name / Address			Product Name	Remarks	
Fax: (\$12) 889-0417	Gary Champ		(512) 218-9500	Socket Mt Del		approved 4 /30/2009
Gary Champ P.O. Box 965 Fax: (512) 388-0417 Hutto TX 78634 gary@shur-tite.com Www.shur-tite.com Three D Traffic Works Frank Dvoracek Qell: (323) 849-1316 Fax: (818) 841-5096 Burbank CA 91502 sales@trafficwks.com Www.trafficwks.com G19.02.01b OBJECT MARKERS (FLEXIBLE, TYPE 2) Wendor Name / Address Product Name Fenergy Absorption Systems, Inc. Phone: (916) 644-9102 Paul Kruse Cell: (916) 644-9102 Fax: Addison TX 75001 paul.kruse@trin.net Www.TrinityHighway.com Phone: (916) 644-9102 Fax: Addison TX 75001 paul.kruse@trin.net Www.TrinityHighway.com Phone: (916) 644-9102 Fax: Addison TX 75001 paul.kruse@trin.net Www.TrinityHighway.com Phone: (916) 644-9102 Fax: Addison TX 75001 paul.kruse@trin.net Www.TrinityHighway.com Phone: (916) 644-9102 Fax: Addison TX 75001 paul.kruse@trin.net Www.TrinityHighway.com Phone: (916) 644-9102 Fax: Addison TX 75001 paul.kruse@trin.net Www.TrinityHighway.com Phone: (916) 644-9102 Fax: Addison TX 75001 paul.kruse@trin.net Www.TrinityHighway.com Phone: (916) 644-9102 Fax: Addison TX 75001 paul.kruse@trin.net Www.TrinityHighway.com Phone: (916) 644-9102 Fax: Addison TX 75001 paul.kruse@trin.net Www.TrinityHighway.com Phone: (916) 644-9102 Fax: Addison TX 75001 paul.kruse@trin.net Www.TrinityHighway.com Phone: (916) 644-9102 Fax: Addison TX 75001 paul.kruse@trin.net Www.TrinityHighway.com Phone: (916) 644-9102 Fax: Addison TX 75001 paul.kruse@trin.net Www.TrinityHighway.com Phone: (916) 644-9102 Fax: Addison TX 75001 paul.kruse@trin.net Www.TrinityHighway.com Phone: (916) 644-9102 Fax: Addison TX 75001 paul.kruse@trin.net Www.TrinityHighway.com Phone: (916) 644-9102 Fax: Addison TX 75001 paul.kruse@trin.net Www.TrinityHighway.com Phone: (916) 644-9102 Fax: Addison TX 75001 Fax: Addison TX 75	Hutto TX 78634		,			
Cell: P.O. Box 965 Hutto TX 78634 gary@shur-tite.com Three D Traffic Works Phone: (877) 843-9757 TD 5500 Earthflex Del Province D Traffic Works Prank Dovancek Cell: (323) 849-1316 Fax: (818) 841-5096 Burbank CA 91502 sales@trafficwks.com TSPOOL DATE Absorption Systems, Inc. Phone: (916) 644-9102 Burbank Systems, Inc. Burbank S	SHUR-TITE Products	Phone:	(512) 218-9500	Surface Mt Del	31 '	approved
Hutto TX 78634 gary@shur-tite.com www.shur-tite.com www.shur-tite.com www.shur-tite.com www.shur-tite.com www.shur-tite.com www.shur-tite.com Three D Traffic Works Phone: (877) 843-9757 TD 5500 Earthflex Del Practice of Call: (323) 849-1316 430 North Varney Street Burbank CA 91502 sales@trafficwks.com 619.02.01b OBJECT MARKERS (FLEXIBLE, TYPE 2) Vendor Name / Address Energy Absorption Systems, Inc. Phone: (916) 644-9102 Product Name Remarks Energy Absorption Systems, Inc. Phone: (916) 644-9102 Product Name Remarks Energy Absorption Systems, Inc. Phone: (916) 644-9102 Product Name Remarks Energy Absorption Systems, Inc. Phone: (916) 644-9102 RT 360 HD Bolt Down If yie 2, standard surface and surface soil mount optons available, minimum embedment depth; 439 mm (17 inches) Type 2, standard surface and surface soil mount optons available, minimum embedment depth; 439 mm (17 inches) Fax: 15601 Dallas Parkway, Suite 625 Addison TX 75001 paul-kruse@trin.net www.trinityHighway.com Energy Absorption Systems, Inc. Phone: (916) 644-9102 Fax: Cell: Fax: Cell: Fax: Cell: Fax: Fax: Cell: Fax: Fax: Cell: Fax: Cell: Fax: Fax: Cell: Fax: Fax: SH Replaceable Barrier Type 2, standard surface and surface/soil mount optons available. Type 2, standard surface and surface/soil mount optons available. Type 2, standard surface and surface/soil mount optons available. Type 2, standard surface and surface/soil mount optons available. Type 2, standard surface and surface/soil mount optons available. Type 2, standard surface and surface/soil mount optons available. Type 2, standard surface and surface/soil mount optons available. Type 2, standard surface and surface/soil mount optons available. Type 2, standard surface and surface/soil mount optons available. Type 2, standard surface and surf	Gary Champ	Cell:	,		options and angled mounts	4 /30/2009
Three D Traffic Works	Hutto TX 78634		,			
Frank Dvoracek 430 North Varney Street Burbank CA 91502 Fax: (818) 841-5096 Burbank CA 91502 www.trafficwks.com 619.02.01b OBJECT MARKERS (FLEXIBLE, TYPE 2) Vendor Name / Address Product Name Remarks Energy Absorption Systems, Inc. Phone: (916) 644-9102 RT 360 HD Bolt Down (17 inches) Fax: Addison TX 75001 www.TrinityHighway.com Energy Absorption Systems, Inc. Phone: (916) 644-9102 RT 360 HD Tubular options available, minimum embedment deepth: 430 mm (17 inches) Fax: Addison TX 75001 paul.kruse@trin.net www.TrinityHighway.com Energy Absorption Systems, Inc. Phone: (916) 644-9102 RT 360 HD Tubular options available, minimum embedment deepth: 430 mm (17 inches) Fax: Addison TX 75001 paul.kruse@trin.net www.TrinityHighway.com Energy Absorption Systems, Inc. Phone: (916) 644-9102 SH Dura Post 36" options available, minimum embedment deepth: 430 mm (17 inches) Fax: Addison TX 75001 paul.kruse@trin.net www.TrinityHighway.com Energy Absorption Systems, Inc. Phone: (916) 644-9102 SH Dura Post 36" options available, minimum embedment deepth: 430 mm (17 inches) Fax: Addison TX 75001 paul.kruse@trin.net www.TrinityHighway.com Energy Absorption Systems, Inc. Phone: (916) 644-9102 SH K-Marker Series for the control options available, minimum embedment deepth: 430 mm (17 inches) Fax: Addison TX 75001 paul.kruse@trin.net www.TrinityHighway.com Energy Absorption Systems, Inc. Phone: (916) 644-9102 SH K-Marker Series for the control options available, minimum embedment deepth: 430 mm (17 inches) Fax: Addison TX 75001 paul.kruse@trin.net www.TrinityHighway.com Energy Absorption Systems, Inc. Phone: (916) 644-9102 SH Replaceable Barrier Type 2; standard surface and surface/acil mount options available, minimum embedment deepth: 430 mm (17 inches) Fax: Addison TX 75001 paul.kruse@trin.net www.TrinityHighway.com Energy Absorption Systems, Inc. Phone: (916) 644-9102 SH Replaceable Barrier Type 2; standard surface and surface/acil mount options available, minimum embedment deepth: 430 mm (17 inches)	gary@shur-tite.com	WWW.				
430 North Vamey Street Burbank CA 91502 sales@trafficwks.com www.trafficwks.com www.trafficwks.com www.trafficwks.com Marker S(FLEXIBLE, TYPE 2) Vendor Name / Address Energy Absorption Systems, Inc. Phone: (916) 644-9102 Energy Absorption Systems, Inc. Phone		Phone:	(877) 843-9757	TD 5500 Earthflex Del	Type 2; soil mount only	approved
Burbank CA 91502 sales@trafficwks.com www.trafficwks.com www.trafficwks.com product Name Remarks Energy Absorption Systems, Inc. Paul Kruse Energy Absorption Systems, Inc. Paul Kruse Energy Absorption Systems, Inc. Phone: (916) 644-9102 Energy Absorption Systems, Inc. Paul Kruse Cell: Sea: Addison TX 75001 paul.kruse@trin.net Energy Absorption Systems, Inc. Phone: (916) 644-9102 Cell: Energy Absorption Systems, Inc. Phone: (916) 644-9102 Cell: Energy Absorption Systems, Inc. Phone: (916) 644-9102 Cell: Fax: Addison TX 75001 paul.kruse@trin.net Energy Absorption Systems, Inc. Phone: (916) 644-9102 Cell: Fax: Addison TX 75001 paul.kruse@trin.net Energy Absorption Systems, Inc. Phone: (916) 644-9102 Cell: Fax: Addison TX 75001 Energy Absorption Systems, Inc. Phone: (916) 644-9102 Cell: Fax: Fax: Phone: (916) 644-9102 SH K-Marker Series Type 2; standard surface and surface/soil mount options available; minimum embedment depth: 430 mm (17 inches) Type 2; standard surface and sidiground mount options available; minimum embedment depth: 430 mm (17 inches) Type 2; standard surface and surface/soil mount options available; minimum embedment depth: 430 mm (17 inches) Type 2; standard surface and surface/soil mount options available; minimum embedment depth: 430 mm (17 inches) Type 2; standard surface and surface/soil mount options available; minimum embedment depth: 430 mm (17 inches) Type 2; standard surface and surface/soil mount options available; minimum embedment depth: 430 mm (17 inches) Type 2; standard surface and surface/soil mount options available; minimum embedment depth: 430 mm (17 inches) Type 2; standard surface and surface/soil mount options available; minimum embedment depth: 430 mm (17 inches)		Cell:	(323) 849-1316			12/3 /2002
Product Name Address Product Name Remarks Remarks	Burbank CA 91502		, ,			
Energy Absorption Systems, Inc. Paul Kruse Energy Absorption Systems, Inc. Paul Kruse Energy Absorption Systems, Inc. Paul Kruse@trin.net Energy Absorption Systems, Inc. Paul Kruse Cell: Fax: Addison TX 75001 paul.kruse@trin.net Energy Absorption Systems, Inc. Paul Kruse Energy Absorption Systems, Inc. Paul Kruse Energy Absorption Systems, Inc. Phone: (916) 644-9102 Energy Absorption Systems, Inc. Paul Kruse Cell: Fax: Addison TX 75001 paul.kruse@trin.net Energy Absorption Systems, Inc. Paul Kruse Cell: Fax: Addison TX 75001 paul.kruse@trin.net Phone: (916) 644-9102 SH Dura Post 36" Type 2: standard surface and surface/soil mount options available; minimum embedment depth: 430 mm (17 inches) Type 2: standard surface and surface/soil mount options available; minimum embedment depth: 430 mm (17 inches) Type 2: standard surface and surface/soil mount options available; minimum embedment depth: 430 mm (17 inches) Type 2: standard surface and surface/soil mount options available; minimum embedment depth: 430 mm (17 inches) Type 2: standard surface and surface/soil mount options available Type 2: standard surface and surface/soil mount options available Type 2: standard surface and surface/soil mount options available; minimum embedment depth: 430 mm (17 inches) Type 2: standard surface and surface/soil mount options available, minimum embedment depth: 430 mm (17 inches) Type 2: standard surface and surface/soil mount options available, minimum embedment depth: 430 mm (17 inches) Type 2: standard surface and surface/soil mount options available, minimum embedment depth: 430 mm (17 inches)						
Energy Absorption Systems, Inc. Paul Kruse Cell: Fax: Addison TX 75001 Paul-kruse@trin.net Energy Absorption Systems, Inc. Paul Kruse Cell: Fax: Addison TX 75001 Phone: (916) 644-9102 Energy Absorption Systems, Inc. Paul Kruse Cell: Fax: Addison TX 75001 Phone: (916) 644-9102 Energy Absorption Systems, Inc. Paul Kruse Cell: Fax: Addison TX 75001 Phone: (916) 644-9102 SH Dura Post 36" Cell: Fax: Addison TX 75001 Phone: (916) 644-9102 SH K-Marker Series Type 2: standard surface and surface/soil mount options available; minimum embedment depth: 430 mm (17 inches) Type 2: standard surface and surface/soil mount options available; minimum embedment depth: 430 mm (17 inches) Type 2: standard surface and surface/soil mount options available; minimum embedment depth: 430 mm (17 inches) Type 2: standard surface and surface/soil mount options available; minimum embedment depth: 430 mm (17 inches) Type 2: standard surface and surface/soil mount options available; minimum embedment depth: 430 mm (17 inches) Type 2: standard surface and surface/soil mount options available; minimum embedment depth: 430 mm (17 inches) Type 2: standard surface and surface/soil mount options available; minimum embedment depth: 430 mm (17 inches) Type 2: standard surface and surface/soil mount options available; minimum embedment depth: 430 mm (17 inches)		KERS (FLEX	IBLE, TYPE 2)	Product Name	Remarks	
Paul Kruse Cell:		Phone:	(916) 644-9102	RT 360 HD Bolt Down	Type 2; standard surface and surface/soil mount	
Addison TX 75001 paul.kruse@trin.net www.TrinityHighway.com Energy Absorption Systems, Inc. Paul Kruse Cell: Fax: Addison TX 75001 paul.kruse@trin.net Cell: Fax: Addison TX 75001 Energy Absorption Systems, Inc. Phone: (916) 644-9102 Phone: (916) 644-9102 SH K-Marker Series Options available; minimum embedment depth: 430 mm (17 inches) Type 2; standard surface and surface/soil mount options available; minimum embedment depth: 430 mm (17 inches) Type 2; standard surface and surface/soil mount options available Type 2; standard surface and soil/ground mount options available Type 2; standard surface and soil/ground mount options available Type 2; standard surface and soil/ground mount options available Type 2; standard surface and soil/ground mount options available Type 2; standard surface and soil/ground mount options available Type 2; standard surface and soil/ground mount options available Type 2; standard surface and soil/ground mount options available Type 2; standard surface and soil/ground mount options available Type 2; standard surface and surface/soil mount options available Type 2; standard surface and surface/soil mount options available Type 2; standard surface and surface/soil mount options available Type 2; standard surface and surface/soil mount options available; minimum embedment depth: 430 mm (17 inches)		Cell:	(* *) *			approved
Energy Absorption Systems, Inc. Paul Kruse Cell: Fax: Addison TX 75001 Energy Absorption Systems, Inc. Phone: (916) 644-9102 RT 360 HD Tubular Cell: Fax: Addison TX 75001 Energy Absorption Systems, Inc. Phone: (916) 644-9102 SH Dura Post 36" Cell: Fax: Addison TX 75001 Fax: Addison TX 75001 Fax: Addison TX 75001 Energy Absorption Systems, Inc. Phone: (916) 644-9102 SH Dura Post 36" Cell: Fax: Addison TX 75001 Fax: Addison TX 75001 Energy Absorption Systems, Inc. Phone: (916) 644-9102 SH K-Marker Series Cell: Fax: Addison TX 75001 Energy Absorption Systems, Inc. Phone: (916) 644-9102 SH K-Marker Series Cell: Fax: Addison TX 75001 Fax: Addison TX 75001 Fax: Addison TX 75001 Energy Absorption Systems, Inc. Phone: (916) 644-9102 SH Replaceable Barrier Cell: Fax: Addison TX 75001 Fax: Addison TX 75001 Phone: (916) 644-9102 SH Replaceable Barrier Cell: Fax: Addison TX 75001 Fax: Addison TX 75001 Fax: Addison TX 75001	•					10/3/2000
Paul Kruse 15601 Dallas Parkway, Suite 525 Addison TX 75001 paul.kruse@trin.net www.TrinityHighway.com Energy Absorption Systems, Inc. Paul Kruse 15601 Dallas Parkway, Suite 525 Addison TX 75001 paul.kruse@trin.net www.TrinityHighway.com Energy Absorption Systems, Inc. Paul Kruse 15601 Dallas Parkway, Suite 525 Addison TX 75001 paul.kruse@trin.net www.TrinityHighway.com Energy Absorption Systems, Inc. Phone: (916) 644-9102 SH K-Marker Series 15601 Dallas Parkway, Suite 525 Addison TX 75001 paul.kruse@trin.net www.TrinityHighway.com Energy Absorption Systems, Inc. Paul Kruse 15601 Dallas Parkway, Suite 525 Addison TX 75001 paul.kruse@trin.net www.TrinityHighway.com Energy Absorption Systems, Inc. Phone: (916) 644-9102 SH K-Marker Series 15601 Dallas Parkway, Suite 525 Addison TX 75001 Phone: (916) 644-9102 SH Replaceable Barrier 15601 Dallas Parkway, Suite 525 Addison TX 75001 Fax: Addison TX 75001	paul.kruse@trin.net	www.	.TrinityHighway.co	om		
Paul Kruse 15601 Dallas Parkway, Suite 525 Addison TX 75001 paul.kruse@trin.net www.TrinityHighway.com Energy Absorption Systems, Inc. Paul Kruse 15601 Dallas Parkway, Suite 525 Addison TX 75001 Energy Absorption Systems, Inc. Phone: (916) 644-9102 SH Dura Post 36" Cell: Fax: Cell: Fax: Fax: Addison TX 75001 Energy Absorption Systems, Inc. Phone: (916) 644-9102 SH K-Marker Series Cell: 15601 Dallas Parkway, Suite 525 Addison TX 75001 Fax: Cell: 15601 Dallas Parkway, Suite 525 Addison TX 75001 Fax: Cell: 15601 Dallas Parkway, Suite 525 Addison TX 75001 Phone: (916) 644-9102 SH Replaceable Barrier Phone: (916) 644-9102 SH Replaceable Barrier Type 2: standard surface and soil/ground mount options available Type 2: standard surface and soil/ground mount options available Type 2: standard surface and soil/ground mount options available Type 2: standard surface and soil/ground mount options available Type 2: standard surface and soil/ground mount options available Type 2: standard surface and soil/ground mount options available Type 2: standard surface and soil/ground mount options available Type 2: standard surface and surface/soil mount options available; minimum embedment depth: 430 mm (17 inches) Type 2: standard surface and surface/soil mount options available; minimum embedment depth: 430 mm (17 inches)	Energy Absorption Systems, Inc.	Phone:	(916) 644-9102	RT 360 HD Tubular		approved
Addison TX 75001 paul.kruse@trin.net www.TrinityHighway.com Energy Absorption Systems, Inc. Paul Kruse 15601 Dallas Parkway, Suite 525 Addison TX 75001 paul.kruse@trin.net www.TrinityHighway.com Energy Absorption Systems, Inc. Phone: (916) 644-9102 SH Dura Post 36" Cell: Fax: Fax: Www.TrinityHighway.com Phone: (916) 644-9102 SH K-Marker Series Type 2; standard surface and soil/ground mount options available; minimum embedment depth: 430 mm (17 inches) Type 2; standard surface and soil/ground mount options available Type 2; standard surface and soil/ground mount options available Type 2; standard surface and soil/ground mount options available Type 2; standard surface and surface/soil mount options available Type 2; standard surface and surface/soil mount options available; minimum embedment depth: 430 mm (17 inches) Type 2; standard surface and surface/soil mount options available; minimum embedment depth: 430 mm (17 inches)		Cell:				10/5 /2008
Energy Absorption Systems, Inc. Paul Kruse 15601 Dallas Parkway, Suite 525 Addison TX 75001 Energy Absorption Systems, Inc. Phone: (916) 644-9102 SH Dura Post 36" Cell: Fax: Fax: Cell: Fax: Type 2; standard surface and surface/soil mount options available; minimum embedment depth: 430 mm (17 inches) Type 2; standard surface and soil/ground mount options available Type 2; standard surface and soil/ground mount options available Type 2; standard surface and soil/ground mount options available Type 2; standard surface and soil/ground mount options available Type 2; standard surface and soil/ground mount options available Type 2; standard surface and soil/ground mount options available Type 2; standard surface and soil/ground mount options available Type 2; standard surface and surface/soil mount options available; minimum embedment depth: 430 mm (17 inches) Type 2; standard surface and surface/soil mount options available; minimum embedment depth: 430 mm (17 inches)	•	Fax:				
Paul Kruse 15601 Dallas Parkway, Suite 525 Addison TX 75001 Energy Absorption Systems, Inc. Paul Kruse 15601 Dallas Parkway, Suite 525 Addison TX 75001 Energy Absorption Systems, Inc. Phone: (916) 644-9102 SH K-Marker Series Cell: 15601 Dallas Parkway, Suite 525 Addison TX 75001 Energy Absorption Systems, Inc. Phone: (916) 644-9102 SH K-Marker Series Type 2; standard surface and soil/ground mount options available Fax: Fax: Type 2; standard surface and soil/ground mount options available Type 2; standard surface and soil/ground mount options available Fax: Cell: Fax: Cell: Fax: Fax: Addison TX 75001 Fax: Cell: Fax: Fax: Cell: Fax:	paul.kruse@trin.net	www.	TrinityHighway.co	om		
Paul Kruse Cell: 15601 Dallas Parkway, Suite 525 Addison TX 75001 paul.kruse@trin.net www.TrinityHighway.com Energy Absorption Systems, Inc. Paul Kruse Cell: 15601 Dallas Parkway, Suite 525 Addison TX 75001 paul.kruse@trin.net www.TrinityHighway.com Energy Absorption Systems, Inc. Phone: (916) 644-9102 SH K-Marker Series Fax: Addison TX 75001 paul.kruse@trin.net www.TrinityHighway.com Energy Absorption Systems, Inc. Phone: (916) 644-9102 SH Replaceable Barrier Paul Kruse Cell: Type 2; standard surface and soil/ground mount options available Type 2; standard surface and soil/ground mount options available Type 2; standard surface and soil/ground mount options available; minimum embedment depth: 430 mm (17 inches) Fax: Addison TX 75001	Energy Absorption Systems, Inc.	Phone:	(916) 644-9102	SH Dura Post 36"		approved
Addison TX 75001 paul.kruse@trin.net www.TrinityHighway.com Energy Absorption Systems, Inc. Paul Kruse Cell: 15601 Dallas Parkway, Suite 525 Addison TX 75001 Energy Absorption Systems, Inc. Phone: (916) 644-9102 SH K-Marker Series options available Fax: Fax: Addison TX 75001 Energy Absorption Systems, Inc. Paul Kruse Cell: 15601 Dallas Parkway, Suite 525 Addison TX 75001 Fax: Cell: Type 2; standard surface and soil/ground mount options available Type 2; standard surface and soil/ground mount options available Type 2; standard surface and soil/ground mount options available Type 2; standard surface and soil/ground mount options available Fax: Addison TX 75001 Fax:		Cell:			the state of the s	10/5 /2008
Energy Absorption Systems, Inc. Paul Kruse Cell: 15601 Dallas Parkway, Suite 525 Addison TX 75001 Energy Absorption Systems, Inc. Paul Kruse Cell: Fax: SH K-Marker Series Type 2; standard surface and soil/ground mount options available Type 2; standard surface and soil/ground mount options available Fax: Type 2; standard surface and surface/soil mount options available; minimum embedment depth: 430 mm (17 inches) Type 2; standard surface and surface/soil mount options available; minimum embedment depth: 430 mm (17 inches)	•	Fax:				
Paul Kruse 15601 Dallas Parkway, Suite 525 Addison TX 75001 Energy Absorption Systems, Inc. Paul Kruse 15601 Dallas Parkway, Suite 525 Addison TX 75001 Cell: Type 2; standard surface and surface/soil mount options available; minimum embedment depth: 430 mm (17 inches) Fax: Addison TX 75001	paul.kruse@trin.net	www.	TrinityHighway.co	om		
Paul Kruse 15601 Dallas Parkway, Suite 525 Addison TX 75001 paul.kruse@trin.net	Energy Absorption Systems, Inc.	Phone:	(916) 644-9102	SH K-Marker Series	31 ,	approved
Addison TX 75001 paul.kruse@trin.net www.TrinityHighway.com Energy Absorption Systems, Inc. Paul Kruse Cell: 15601 Dallas Parkway, Suite 525 Addison TX 75001 Pax: Addison TX 75001 Pax: Type 2; standard surface and surface/soil mount options available; minimum embedment depth: 430 mm (17 inches)		Cell:				10/5 /2008
Energy Absorption Systems, Inc. Paul Kruse Cell: 15601 Dallas Parkway, Suite 525 Addison TX 75001 Phone: (916) 644-9102 SH Replaceable Barrier Cell: Fax:	•	Fax:				
Paul Kruse Cell: options available; minimum embedment depth: 430 mm (17 inches) Addison TX 75001 Cell: mm (17 inches)	paul.kruse@trin.net	www.	.TrinityHighway.co	om		
Paul Kruse Cell: mm (17 inches) 15601 Dallas Parkway, Suite 525 Addison TX 75001 Cell: mm (17 inches)	Energy Absorption Systems, Inc.	Phone:	(916) 644-9102	SH Replaceable Barrier		approved
Addison TX 75001	Paul Kruse	Cell:			the state of the s	10/5 /2008
paul.kruse@trin.net www.TrinityHighway.com	•	Fax:				.5,0 /2000
	paul.kruse@trin.net	www.	.TrinityHighway.co	om		

		KERS (FLEX	IBLE, TYPE 2)			
Vendor Name / Addr	ess			Product Name	Remarks	
Energy Absorption System	s, Inc.	Phone:	(916) 644-9102	SH Tubular	Type 2; standard surface and soil/ground mount options available	approved
Paul Kruse		Cell:				10/5 /2008
15601 Dallas Parkway, Su Addison TX	ite 525 75001	Fax:				
Addison TX paul.kruse@trin.net	75001	www.	TrinityHighway.co	om		
Flexstake Incorporated		Phone:	(800) 348-9839	BD Marker Round	Type 2; standard surface and surface/soil mount	approved
Robert K. Hughes, Jr.		Cell:	(239) 481-3539		options available	6 /1 /1994
2150 Andrea Lane #C		Fax:	(239) 482-3539			
Ft Meyers FL	33912		,			
jim@flexstake.com		www.	flexstake.com			
Flexstake Incorporated		Phone:	(800) 348-9839	HM Marker Round	Type 2; standard surface and surface/soil mount options available	approved
Robert K. Hughes, Jr.		Cell:	(239) 481-3539			6 /1 /1994
2150 Andrea Lane #C Ft Mevers FL	22042	Fax:	(239) 482-3539			
Ft Meyers FL jim@flexstake.com	33912	NA/NA/NA/	flexstake.com			
Flexstake Incorporated		Phone:	(800) 348-9839	T1 Marker Round	Type 2; standard surface and surface/soil mount options available	approved
Robert K. Hughes, Jr. 2150 Andrea Lane #C		Cell:	(239) 481-3539			6 /1 /1994
Ft Meyers FL	33912	Fax:	(239) 482-3539			
jim@flexstake.com		www.	flexstake.com			
Flexstake Incorporated		Phone:	(800) 348-9839	T2 Marker Round	Type 2; standard surface and surface/soil mount options available	approved
Robert K. Hughes, Jr.		Cell:	(239) 481-3539		4	6 /1 /1994
2150 Andrea Lane #C Ft Meyers FL	33912	Fax:	(239) 482-3539			
jim@flexstake.com	33912	www.	flexstake.com			
		Dhanai	(000) 004 0000	EC 200 Complete Corb	MASH TL-3; Type 2; standard surface and	
Pexco, LLC Craig Schulz		Phone:	(253) 284-8000	FG 300 Complete Curb	surface/soil mount options available	approved
3110 70th Avenue East		Cell:	(253) 284-8005			6 /19/2009
Tacoma WA	98424	Fax:	(253) 284-8080			
craig.schulz@pexco.com		www.	pexco.com			
Pexco, LLC		Phone:	(253) 284-8000	FG 300 Model PE	Type 2; standard surface and surface/soil mount options available	approved
Craig Schulz		Cell:	(253) 284-8005		options available	6 /19/2009
3110 70th Avenue East		Fax:	(253) 284-8080			
Tacoma WA craig.schulz@pexco.com	98424	14/14/14/	pexco.com			
				50.000.00	To a Octobral and a set of a s	
Pexco, LLC		Phone:	,	FG 300 Model UR	Type 2; standard surface and surface/soil mount options available	approved
Craig Schulz 3110 70th Avenue East		Cell:	(253) 284-8005			6 /19/2009
Tacoma WA	98424	Fax:	(253) 284-8080			
craig.schulz@pexco.com		www.	pexco.com			

Vendor Name / Addres	ss			Product Name	Remarks	
Pexco, LLC		Phone:	(253) 284-8000	FG 300 Turn Pike Curb	MASH TL-3; Type 2; standard surface and	approve
Craig Schulz		Cell:	(253) 284-8005		surface/soil mount options available	6 /19/2009
3110 70th Avenue East	00404	Fax:	(253) 284-8080			
Tacoma WA scraig.schulz@pexco.com	98424	www.	pexco.com			
Pexco, LLC		Phone:	(253) 284-8000	Type K Island Marker	Type 2; standard surface and surface/soil mount	
Craig Schulz		Cell:	(253) 284-8005	Type R Island Market	options available	approve
3110 70th Avenue East		Fax:	(253) 284-8080			9 /13/2007
Tacoma WA	98424	ı ax.	(200) 204-0000			
craig.schulz@pexco.com		www.	pexco.com			
SHUR-TITE Products		Phone:	(512) 218-9500	Shur-Flex Driveable	Type 2; standard surface and surface/soil mount options available	approve
Gary Champ		Cell:			options available	2 /2 /2010
P.O. Box 965	70004	Fax:	(512) 388-0417			
	78634	140404/	abur tita aam			
gary@shur-tite.com			shur-tite.com			
Three D Traffic Works Frank Dvoracek		Phone:	() , , , , , , , , , , , , , , , , , ,	TD 5215 K Marker	Type 2; standard surface and surface/soil mount options available	approved
430 North Varney Street		Cell:	(323) 849-1316			12/3 /2002
•		Fax:	(818) 841-5096			
Burbank CA !	91502		, ,			
Burbank CA sales@trafficwks.com	91502	www.	trafficwks.com			
sales@trafficwks.com	91502 /ICE PEDE		trafficwks.com			
sales@trafficwks.com	/ICE PEDE		trafficwks.com	Product Name	Remarks	
sales@trafficwks.com 623.02.08 SERV	/ICE PEDE		trafficwks.com (660) 463-0827	Product Name Metered Service Pedest		approve
sales@trafficwks.com 623.02.08 SERV Vendor Name / Addres Milbank Manufacturing Comp	/ICE PEDE	STALS				approved
sales@trafficwks.com 623.02.08 SERV Vendor Name / Addres Milbank Manufacturing Comp Dave Stipe 4801 Deramus Avenue	/ICE PEDE	STALS Phone:	(660) 463-0827			• •
sales@trafficwks.com 623.02.08 SERV Vendor Name / Addres Milbank Manufacturing Comp Dave Stipe 4801 Deramus Avenue Kansas City MO	/ICE PEDE	Phone: Cell: Fax:	(660) 463-0827 (714) 743-0712			• •
623.02.08 SERV Vendor Name / Addres Milbank Manufacturing Comp Dave Stipe 4801 Deramus Avenue Kansas City MO dstipe@milbankmfg.com	/ICE PEDE	Phone: Cell: Fax: www.	(660) 463-0827 (714) 743-0712 milbankmfg.com	Metered Service Pedest	als	• •
sales@trafficwks.com 623.02.08 SERV Vendor Name / Addres Milbank Manufacturing Comp Dave Stipe 4801 Deramus Avenue Kansas City MO dstipe@milbankmfg.com Myers Power Products	/ICE PEDE	Phone: Cell: Fax: www. Phone:	(660) 463-0827 (714) 743-0712 milbankmfg.com (909) 923-1800			1 /15/2002 approved
623.02.08 SERV Vendor Name / Addres Milbank Manufacturing Comp Dave Stipe 4801 Deramus Avenue Kansas City MO dstipe@milbankmfg.com Myers Power Products Diana Grootonk	pany 64120	Phone: Cell: Fax: www. Phone: Cell:	(660) 463-0827 (714) 743-0712 milbankmfg.com (909) 923-1800 (949) 375-3399	Metered Service Pedest	als	1 /15/2002
sales@trafficwks.com 623.02.08 SERV Vendor Name / Addres Milbank Manufacturing Comp Dave Stipe 4801 Deramus Avenue Kansas City MO dstipe@milbankmfg.com Myers Power Products Diana Grootonk 2950 East Philadelphia Stree	pany 64120	Phone: Cell: Fax: www. Phone:	(660) 463-0827 (714) 743-0712 milbankmfg.com (909) 923-1800	Metered Service Pedest	als	1 /15/2002 approved
sales@trafficwks.com 623.02.08 SERV Vendor Name / Addres Milbank Manufacturing Comp Dave Stipe 4801 Deramus Avenue Kansas City MO dstipe@milbankmfg.com Myers Power Products Diana Grootonk 2950 East Philadelphia Stree	/ICE PEDE 555 pany 64120	Phone: Cell: Fax: www. Phone: Cell: Fax:	(660) 463-0827 (714) 743-0712 milbankmfg.com (909) 923-1800 (949) 375-3399	Metered Service Pedest Service Pedestals	als	1 /15/2002 approved
Sales@trafficwks.com 623.02.08 SERV Vendor Name / Addres Milbank Manufacturing Comp Dave Stipe 4801 Deramus Avenue Kansas City MO dstipe@milbankmfg.com Myers Power Products Diana Grootonk 2950 East Philadelphia Street Ontario CA	pany 64120 et 91761 com	Phone: Cell: Fax: www. Phone: Cell: Fax:	(660) 463-0827 (714) 743-0712 milbankmfg.com (909) 923-1800 (949) 375-3399 (909) 923-1806	Metered Service Pedest Service Pedestals ucts.com Tescoflex Service	als	1 /15/2002 approved
623.02.08 SERV Vendor Name / Addres Milbank Manufacturing Comp Dave Stipe 4801 Deramus Avenue Kansas City MO dstipe@milbankmfg.com Myers Power Products Diana Grootonk 2950 East Philadelphia Stree Ontario CA quotes-PEDS@myerspower.co Tesco Controls Incorporated Curt Vasey	pany 64120 et 91761 com	Phone: Cell: Fax: www. Phone: Cell: Fax: www.	(660) 463-0827 (714) 743-0712 milbankmfg.com (909) 923-1800 (949) 375-3399 (909) 923-1806 myerspowerprodu	Metered Service Pedest Service Pedestals	als	approved 9 /5 /2000
Sales@trafficwks.com 623.02.08 SERV Vendor Name / Addres Milbank Manufacturing Comp Dave Stipe 4801 Deramus Avenue Kansas City MO of dstipe@milbankmfg.com Myers Power Products Diana Grootonk 2950 East Philadelphia Stree Ontario CA of quotes-PEDS@myerspower.com Tesco Controls Incorporated Curt Vasey 8440 Florin Road	pany 64120 et 91761 com	Phone: Cell: Fax: www. Phone: Cell: Fax: www. Phone:	(660) 463-0827 (714) 743-0712 milbankmfg.com (909) 923-1800 (949) 375-3399 (909) 923-1806 myerspowerprodu (916) 395-8800	Metered Service Pedest Service Pedestals ucts.com Tescoflex Service	als	approved 9 /5 /2000
sales@trafficwks.com 623.02.08 SERV Vendor Name / Addres Milbank Manufacturing Comp Dave Stipe 4801 Deramus Avenue Kansas City MO dstipe@milbankmfg.com Myers Power Products Diana Grootonk 2950 East Philadelphia Stree Ontario CA quotes-PEDS@myerspower.c Tesco Controls Incorporated Curt Vasey 8440 Florin Road Sacramento CA	pany 64120 et 91761 com	Phone: Cell: Fax: www. Phone: Cell: Fax: www. Phone: Cell: Fax:	(660) 463-0827 (714) 743-0712 milbankmfg.com (909) 923-1800 (949) 375-3399 (909) 923-1806 myerspowerprodu (916) 395-8800 (916) 765-0523	Metered Service Pedest Service Pedestals ucts.com Tescoflex Service Pedestals	als	approved 9 /5 /2000
sales@trafficwks.com 623.02.08 SERV Vendor Name / Addres Milbank Manufacturing Comp Dave Stipe 4801 Deramus Avenue Kansas City MO dstipe@milbankmfg.com Myers Power Products Diana Grootonk 2950 East Philadelphia Stree Ontario CA quotes-PEDS@myerspower.c Tesco Controls Incorporated Curt Vasey 8440 Florin Road Sacramento CA cvasey@tescocontrols.com	Pany 64120 et 91761 com	Phone: Cell: Fax: www. Phone: Cell: Fax: www. Phone: Cell: Fax: www.	(660) 463-0827 (714) 743-0712 milbankmfg.com (909) 923-1800 (949) 375-3399 (909) 923-1806 myerspowerprodu (916) 395-8800 (916) 765-0523 (916) 403-0013	Metered Service Pedest Service Pedestals ucts.com Tescoflex Service Pedestals	als	approved 9 /5 /2000

Vendor Name / Address			Product Name	Remarks	
Carolina High Mast	Phone:	(682) 286-0046	Series 426	Ext. 2156. Bottom latching	approved
Daniel Thomas	Cell:	(817) 586-9845			12/30/2003
700 East McLeroy Boulevard Suite A	Fax:	(682) 286-0086			12/00/2000
Saginaw TX 76179		(**=, =** ****			
dthomas@chmindustries.com	www.	.chmindustries.co	m		
Holophane Corporation	Phone:	(775) 431-4390	Series Holophane LD5	Bottom latching	approved
Michele Janson	Cell:		Lighting Lowering D		1 /2 /2004
1839 Dutchman Drive	Fax:				
Sparks NV 89434					
michele.janson@acuitybrands.com	www.	holophane.com			
Stratus Products	Phone:	(828) 606-7472	Model 2060 with a	Bottom latching. Company is a division of Structural & Steel Products, Inc.	approved
Bobby Gardner	Cell:	(800) 782-5804	lowering device	& Steel Products, Inc.	12/20/2021
3900 Lubbock Avenue	Fax:	, ,			
Fort Worth TX 76110					
gbardner@s-steel.com	www.	s-steel.com			
623.02.16 DUCT SEALING	G COMPO	JND			
Vendor Name / Address			Product Name	Remarks	
Ideal Industries Incorporated	Phone:	(800) 435-0705	Duct Seal		approved
Customer Service	Cell:	, ,			10/7 /2009
Becker Place	Fax:	(800) 533-4483			10/1/2009
Sycamore IL 60178	ı ax.	(000) 000 4400			
contactus@idealindustries.com					
oontaotaseracamidustrics.com	www.	idealind.com			
623.02.30e LOOP DETECT					
			Product Name	Remarks	
623.02.30e LOOP DETECT Vendor Name / Address	OR SEALA	NT		Remarks Rubberized asphalt material	2005040
623.02.30e LOOP DETECT	OR SEALA Phone:	NT (651) 737-9833	Product Name 5000 Rubberized Loop		approved
623.02.30e LOOP DETECT Vendor Name / Address 3M Automotive Aftermarket Division	Phone:	NT			approved
623.02.30e LOOP DETECT Vendor Name / Address 3M Automotive Aftermarket Division Muhammad Aslam	OR SEALA Phone:	NT (651) 737-9833			
623.02.30e LOOP DETECT Vendor Name / Address 3M Automotive Aftermarket Division Muhammad Aslam 3M Center Bldg. 250-3E-02	Phone: Cell: Fax:	NT (651) 737-9833			
623.02.30e LOOP DETECT Vendor Name / Address 3M Automotive Aftermarket Division Muhammad Aslam 3M Center Bldg. 250-3E-02 St. Paul MN 55144 maslam2@mmm.com	Phone: Cell: Fax:	(651) 737-9833 (678) 733-6389 .3mcollision.com	5000 Rubberized Loop		6 /16/2000
623.02.30e LOOP DETECT Vendor Name / Address 3M Automotive Aftermarket Division Muhammad Aslam 3M Center Bldg. 250-3E-02 St. Paul MN 55144 maslam2@mmm.com 3M Automotive Aftermarket Division	Phone: Cell: Fax: www.	(651) 737-9833 (678) 733-6389 .3mcollision.com (651) 737-9833		Rubberized asphalt material	6 /16/2000 approved
623.02.30e LOOP DETECT Vendor Name / Address 3M Automotive Aftermarket Division Muhammad Aslam 3M Center Bldg. 250-3E-02 St. Paul MN 55144 maslam2@mmm.com 3M Automotive Aftermarket Division Muhammad Aslam	Phone: Cell: Fax: www. Phone: Cell:	(651) 737-9833 (678) 733-6389 .3mcollision.com	5000 Rubberized Loop	Rubberized asphalt material	6 /16/2000
623.02.30e LOOP DETECT Vendor Name / Address 3M Automotive Aftermarket Division Muhammad Aslam 3M Center Bldg. 250-3E-02 St. Paul MN 55144 maslam2@mmm.com 3M Automotive Aftermarket Division	Phone: Cell: Fax: www.	(651) 737-9833 (678) 733-6389 .3mcollision.com (651) 737-9833	5000 Rubberized Loop	Rubberized asphalt material	6 /16/2000 approved
623.02.30e LOOP DETECT Vendor Name / Address 3M Automotive Aftermarket Division Muhammad Aslam 3M Center Bldg. 250-3E-02 St. Paul MN 55144 maslam2@mmm.com 3M Automotive Aftermarket Division Muhammad Aslam 3M Center Bldg. 250-3E-02	Phone: Cell: Fax: www. Phone: Cell: Fax:	(651) 737-9833 (678) 733-6389 .3mcollision.com (651) 737-9833	5000 Rubberized Loop	Rubberized asphalt material	6 /16/2000 approved
623.02.30e LOOP DETECT Vendor Name / Address 3M Automotive Aftermarket Division Muhammad Aslam 3M Center Bldg. 250-3E-02 St. Paul MN 55144 maslam2@mmm.com 3M Automotive Aftermarket Division Muhammad Aslam 3M Center Bldg. 250-3E-02 St. Paul MN 55144 maslam2@mmm.com	Phone: Cell: Fax: www. Phone: Cell: Fax:	(651) 737-9833 (678) 733-6389 3mcollision.com (651) 737-9833 (678) 733-6389	5000 Rubberized Loop P/N 606 Detector Loop	Rubberized asphalt material	approved 6 /16/2000
623.02.30e LOOP DETECT Vendor Name / Address 3M Automotive Aftermarket Division Muhammad Aslam 3M Center Bldg. 250-3E-02 St. Paul MN 55144 maslam2@mmm.com 3M Automotive Aftermarket Division Muhammad Aslam 3M Center Bldg. 250-3E-02 St. Paul MN 55144 maslam2@mmm.com Crafco, Inc.	Phone: Cell: Fax: www. Phone: Cell: Fax: www. Phone:	(651) 737-9833 (678) 733-6389 3mcollision.com (651) 737-9833 (678) 733-6389 3mcollision.com (602) 276-0406	5000 Rubberized Loop	Rubberized asphalt material Rubberized asphalt material	approved 6 /16/2000 approved approved
623.02.30e LOOP DETECT Vendor Name / Address 3M Automotive Aftermarket Division Muhammad Aslam 3M Center Bldg. 250-3E-02 St. Paul MN 55144 maslam2@mmm.com 3M Automotive Aftermarket Division Muhammad Aslam 3M Center Bldg. 250-3E-02 St. Paul MN 55144 maslam2@mmm.com	Phone: Cell: Fax: www. Phone: Cell: Fax: www. Cell: Cell: Cell:	(651) 737-9833 (678) 733-6389 .3mcollision.com (651) 737-9833 (678) 733-6389 .3mcollision.com (602) 276-0406 (602) 418-9902	5000 Rubberized Loop P/N 606 Detector Loop	Rubberized asphalt material Rubberized asphalt material	approved 6 /16/2000
623.02.30e LOOP DETECT Vendor Name / Address 3M Automotive Aftermarket Division Muhammad Aslam 3M Center Bldg. 250-3E-02 St. Paul MN 55144 maslam2@mmm.com 3M Automotive Aftermarket Division Muhammad Aslam 3M Center Bldg. 250-3E-02 St. Paul MN 55144 maslam2@mmm.com Crafco, Inc. Angie Hoaglin	Phone: Cell: Fax: www. Phone: Cell: Fax: www. Phone:	(651) 737-9833 (678) 733-6389 3mcollision.com (651) 737-9833 (678) 733-6389 3mcollision.com (602) 276-0406	5000 Rubberized Loop P/N 606 Detector Loop	Rubberized asphalt material Rubberized asphalt material	approved 6 /16/2000 approved approved

Vendor Name / A	Addre	ess			Product Name	Remarks	
Crafco, Inc.			Phone:	(602) 276-0406	272 Loop Detector	Rubberized asphalt material	approve
Angie Hoaglin			Cell:	(602) 418-9902			8 /5 /1998
6165 W. Detroit Stree		05000	Fax:	(480) 961-0513			
Chandler angie.hoaglin@crafcc	AZ o.com	85226	www.	crafco.com			
Durant Performance (Phone:	(800) 420-0021	Stat-a-Flex Polyester Loop	Polyester material	approved
Al Losanno			Cell:	(781) 289-1400			11/19/1996
112 Railroad Street			Fax:	(781) 289-1405			11,10,1000
	MA	02151					
alosanno@durantcor	p.com	1	www.	durantcorp.com			
RAI Products Incorpo	rated		Phone:	(704) 525-1852	Perm Sealer 974 Nitrile	Nitrile rubber material	approved
John Rosenblatt Jr. PO Box 240772			Cell:	(704) 904-1481			12/19/1996
	NC	28224	Fax:	(704) 525-1859			
john@raiproducts.co			www.	raiproducts.com			
RAI Products Incorpo	rated		Phone:	(704) 525-1852	Pro Seal 6006 Polyester	Polyester material	approved
John Rosenblatt Jr.			Cell:	(704) 904-1481			12/19/1996
PO Box 240772 Charlotte	NC	28224	Fax:	(704) 525-1859			
john@raiproducts.co	m		www.	raiproducts.com			
Reed & Graham Com	npany		Phone:	(408) 287-1400	Overkote Loop Filler	Asphaltic emulsion material	approved
Peter Fitzpatrick			Cell:	(408) 421-2833			8 /5 /1998
690 Sunol Street San Jose	CA	95126	Fax:	(408) 294-3696			
peter@rginc.com	071	00120	www.	rginc.com			
623.02.37	DYI	NAMIC ME	SSAGE SIG	NS			
Vendor Name / A	Addre	ess			Product Name	Remarks	
Daktronics Incorporat	ted		Phone:	(605) 692-0200	Dynamic Message Signs	Type 1 and Type 2	approved
Kyle Niemeyer			Cell:	(970) 413-4978			1 /7 /2004
201 Daktronics Dr.	OD	F7000	Fax:	(605) 697-4700			
Brookings kyle.niemeyer@daktr	SD onics	57006 .com	www.	daktronics.com			
SES America, Inc.			Phone:	(781) 826-9706	Dynamic Message Signs	Type 1 and Type 2	approved
Chad Bondemann			Cell:	(781) 857-8819			6 /11/2020
720 Washington St.			Fax:	() / : : : : : : : : : : : : : : : : : :			3 / 1 1/2020
	MA	02359					
cbondemann@sunris	sesesa	atech.com	WWW.	sunrisesesatech.	com		
623.03.01		AFFIC SIGN	ALS				
Vendor Name / A	addre	255			Product Name	Remarks	

Vendor Name /	Addr	ess			Product Name	Remarks	
Current by GE			Phone:	(617) 817-1555	GTx LED Signal Modules		approved
Patrick Rossetti			Cell:				8 /7 /2019
1975 Noble Road E. Cleveland	ОН	44112	Fax:	(954) 337-0633			
patrick.rossetti@ge.		44112	www.	led.com			
Dialight Corporation			Phone:	(732) 919-3119	LED 12" Signal Heads (all)	Must be intertek ETL verified to be compliant to the	approved
John Vines			Cell:	(732) 751-5883	16"x18" Ped Signal Hea	most current ITE VTCSH-LED or PTCSI-LED specifications	3 /26/2002
1501 Route 34 South Farmingdale	h NJ	07727	Fax:	(732) 751-3183			
jvines@dialight.com			www.	dialight.com			
Excellence Opto, Inc	D.		Phone:	(909) 468-0550	LED Traffic Signal	12" TRV-R12SG-D2T Red, TRV-Y12SG-D2T Yellow,	approved
Cheryl Huang			Cell:	(626) 823-8639		and TRV-G12SG-D2T Green	6 /17/2008
21858 Garcia Lane City of Industry	CA	91789	Fax:	(909) 468-0554		Must be intertek ETL verified to be compliant to the most current ITE VTCSH-LED or PTCSI-LED specifications.	
vendor@eoius.com			www.	eoius.com			
Excellence Opto, Inc	D.		Phone:	(909) 468-0550	Pedestrian Traffic Signal	12" TRV-R12SG-D2T Red, TRV-Y12SG-D2T Yellow, and TRV-G12SG-D2T Green	approved
Cheryl Huang			Cell:	(626) 823-8639			6 /17/2008
21858 Garcia Lane City of Industry	CA	91789	Fax:	(909) 468-0554		Must be intertek ETL verified to be compliant to the most current ITE VTCSH-LED or PTCSI-LED specifications.	
vendor@eoius.com			www.	eoius.com			
Leotek Electronics U	JSA, L	LC	Phone:	(408) 380-1788	LED 12" Signal Heads (all)	Must be intertek ETL verified to be compliant to the most current ITE VTCSH-LED or PTCSI-LED	approved
Gail Lawrence			Cell:	(903) 399-8055	16"x18" Tinted Ped	specifications	4 /6 /2010
1955 Lundy Avenue San Jose	CA	95131	Fax:	(408) 518-8128			
gail.lawrence@leote	k.com		www.	leotek.com			
Leotek Electronics U	JSA, L	LC	Phone:	(903) 935-2695	TSL-12GA-IL6-A1-P3	Must be Intertek ETL verified to be compliant to the most current ITE VTCSH-LED or PTCSI-LED	approved
Gail Lawrence			Cell:	(903) 399-8055		specifications	9 /25/2017
1955 Lundy Avenue San Jose	CA	95131	Fax:	(408) 518-8128			
gail.lawrence@leote	k.com		www.	leotek.com			
Leotek Electronics U	JSA, L	LC	Phone:	(903) 935-2695	TSL-12G-LX-IL6-A1-P3	Must be Intertek ETL verified to be compliant to the most current ITE VTCSH-LED or PTCSI-LED	approved
Gail Lawrence			Cell:	(903) 399-8055		specifications	4 /2 /2015
1955 Lundy Avenue	0.4	05404	Fax:	(408) 518-8128			
San Jose	CA	95131	1404044	lootaly aam			
gail.lawrence@leote				leotek.com	TCI 42DA U.C. AC 22	Must be Intertal ETI wasted to be accomment to the	
Leotek Electronics U	JSA, L	LC	Phone:	(903) 935-2695	TSL-12RA-IL6-A1-P3	Must be Intertek ETL verified to be compliant to the most current ITE VTCSH-LED or PTCSI-LED	approved
Gail Lawrence 1955 Lundy Avenue			Cell:	(903) 399-8055		specifications	9 /25/2017
San Jose	CA	95131	Fax:	(408) 518-8128			
gail.lawrence@leote	k.com		www.	leotek.com			

Vendor Name / Address			Product Name	Remarks	
Leotek Electronics USA, LLC	Phone:	(903) 935-2695	TSL-12R-LX-IL6-A1-P3	Must be Intertek ETL verified to be compliant to the	approve
Gail Lawrence	Cell:	(903) 399-8055		most current ITE VTCSH-LED or PTCSI-LED specifications	4 /2 /2015
1955 Lundy Avenue	Fax:	(408) 518-8128			
San Jose CA 95131		,			
gail.lawrence@leotek.com	www.	leotek.com			
Leotek Electronics USA, LLC	Phone:	(903) 935-2695	TSL-12YA-IL6-A1-P3	Must be Intertek ETL verified to be compliant to the most current ITE VTCSH-LED or PTCSI-LED	approved
Gail Lawrence	Cell:	(903) 399-8055		specifications	9 /25/2017
1955 Lundy Avenue San Jose CA 95131	Fax:	(408) 518-8128			
gail.lawrence@leotek.com	www	leotek.com			
			TCI 12V I V II C A1 D2	Must be Intertek ETL verified to be compliant to the	
Leotek Electronics USA, LLC Gail Lawrence	Phone:	(903) 935-2695	TSL-12Y-LX-IL6-A1-P3	most current ITE VTCSH-LED or PTCSI-LED	approved
1955 Lundy Avenue	Cell:	(903) 399-8055		specifications	4 /2 /2015
San Jose CA 95131	Fax:	(408) 518-8128			
gail.lawrence@leotek.com	www.	leotek.com			
Leotek Electronics USA, LLC	Phone:	(408) 380-1788	TSL-PED-16-DIL 16" LED	Must be intertek ETL verified to be compliant to the most current ITE VTCSH-LED or PTCSI-LED specifications	approved
Gail Lawrence	Cell:	(903) 935-8055	FH/MP Indication		4 /6 /2010
1955 Lundy Avenue	Fax:	(408) 518-8128			47072010
San Jose CA 95131		(11)			
gail.lawrence@leotek.com	www.	leotek.com			
Leotek Electronics USA, LLC	Phone:	(408) 380-1788	TSL-PED-16-SPC-V1	Must be intertek ETL verified to be compliant to the most current ITE VTCSH-LED or PTCSI-LED	approved
Gail Lawrence	Cell:	(903) 935-8055		specifications. Replaced model TSL-PED-16-CIL-P1.	9 /30/2021
1955 Lundy Avenue San Jose CA 95131	Fax:	(408) 518-8128			
San Jose CA 95131 gail.lawrence@liteon.com	httne	://leotek.com/			
				Mark to the FT of the transfer of	
TraStar Incorporated	Phone:	(972) 480-0888	JXC-300HFT Series LED Vehicular Lamps	Must be intertek ETL verified to be compliant to the most current ITE VTCSH-LED or PTCSI-LED	approved
Jennifer Murray 860 North Dorothy Drive Suite 600	Cell:			specifications	11/6 /2012
Richardson TX 75081	Fax:	(972) 480-8884			
jenniferm@trastarusa.com	www.	trastarusa.com			
TraStar Incorporated	Phone:	(972) 480-0888	JXJ300-07T	Must be intertek ETL verified to be compliant to the	
Jennifer Murray	Cell:	(0.2) .00 0000		most current ITE VTCSH-LED or PTCSI-LED specifications	approved
860 North Dorothy Drive Suite 600	Fax:	(972) 480-8884		·	11/0/2012
Richardson TX 75081	ı ax.	(372) 400-0004			
jenniferm@trastarusa.com	www.	trastarusa.com			
TraStar Incorporated	Phone:	(972) 480-0888	JXM 400 VIE Series	Must be intertek ETL verified to be compliant to the most current ITE VTCSH-LED or PTCSI-LED	approved
Jennifer Murray	Cell:		Countdown Pedestrian Lamps	specifications	11/6 /2012
860 North Dorothy Drive Suite 600	Fax:	(972) 480-8884			
Richardson TX 75081	,	trantarios			
jenniferm@trastarusa.com	www.	trastarusa.com			
623.03.15 SIGN LIGHTII	NG FIXTURE	S			
Vendor Name / Address			Product Name	Remarks	

623.03.15	SIG	N LIGHTII	NG FIXTURE	S			
Vendor Name /	Addr	ess			Product Name	Remarks	
Lumi Trak, Inc.			Phone:	(717) 235-2863	LT2000 SL120MOD		approved
Jeff Harper			Cell:	(717) 779-8628			9 /25/2017
PO Box 158			Fax:	(717) 235-5076			
Shrewsbury	PA	17361		,			
jeff@lumitrak.com			www.	lumitrak.com			
623.03.22	LUI	MINAIRE	RETRIEVALS	SYSTEM			
Vendor Name /	Addr	ess			Product Name	Remarks	
Lumi Trak Incorpora	ted		Phone:	(717) 235-2863	Lumi Trak		approved
George Townsend			Cell:	(717) 818-8203			10/11/2000
PO Box 158			Fax:	(717) 235-5076			
Shrewsbury	PA	17361		,			
iris@lumitrak.com			www.	lumitrak.com			
623.05.26	REI	D LIGHT D	ETECTORS				
Vendor Name /	Addr	ess			Product Name	Remarks	
McCain Incorporated	d		Phone:	(760) 734-5027	Red Light Detector		approved
Carol Jarvis-Murphy			Cell:	(750) 727-8100			7 /16/2003
2365 Oak Ridge Wa			Fax:	(760) 597-7108			
Vista	CA	92081		,			
cmurphy@mccain-in	ic.com		www.	mccain-inc.com			
625.02.02	MA	ARKERS (R	REFLECTIVE (ON CONCRETE	BARRIER RAILS)		
Vendor Name /			REFLECTIVE (ON CONCRETE	BARRIER RAILS) Product Name	Remarks	
Vendor Name / Artuk			Phone:	(847) 841-7050	•	Remarks	approved
Vendor Name / Artuk Gregg Schueler					Product Name	Remarks	approved 2 /2 /1993
Artuk Gregg Schueler 1200 Abbott Drive	Addr	ess	Phone:	(847) 841-7050	Product Name	Remarks	
Artuk Gregg Schueler 1200 Abbott Drive Elgin	Addr IL		Phone: Cell: Fax:	(847) 841-7050 (847) 707-4698 (847) 488-9154	Product Name	Remarks	
Artuk Gregg Schueler 1200 Abbott Drive	Addr IL	ess	Phone: Cell: Fax:	(847) 841-7050 (847) 707-4698	Product Name	Remarks	
Artuk Gregg Schueler 1200 Abbott Drive Elgin	Addr IL	ess	Phone: Cell: Fax:	(847) 841-7050 (847) 707-4698 (847) 488-9154	FB33	Remarks	
Artuk Gregg Schueler 1200 Abbott Drive Elgin sales@artukinc.com Artuk Gregg Schueler	Addr IL	ess	Phone: Cell: Fax: https:	(847) 841-7050 (847) 707-4698 (847) 488-9154 //artukinc.com	FB33	Remarks	2 /2 /1993
Artuk Gregg Schueler 1200 Abbott Drive Elgin sales@artukinc.com Artuk Gregg Schueler 1200 Abbott Drive	IL.	60123	Phone: Cell: Fax: https:	(847) 841-7050 (847) 707-4698 (847) 488-9154 //artukinc.com (847) 841-7050	FB33	Remarks	2 /2 /1993 approved
Artuk Gregg Schueler 1200 Abbott Drive Elgin sales@artukinc.com Artuk Gregg Schueler	IL IL	ess	Phone: Cell: Fax: https: Phone: Cell: Fax:	(847) 841-7050 (847) 707-4698 (847) 488-9154 //artukinc.com (847) 841-7050 (847) 707-4698	FB33	Remarks	2 /2 /1993 approved
Artuk Gregg Schueler 1200 Abbott Drive Elgin sales@artukinc.com Artuk Gregg Schueler 1200 Abbott Drive Elgin	IL IL	60123	Phone: Cell: Fax: https: Phone: Cell: Fax:	(847) 841-7050 (847) 707-4698 (847) 488-9154 //artukinc.com (847) 841-7050 (847) 707-4698 (847) 488-9154	FB33	Remarks	2 /2 /1993 approved 12/28/2016
Artuk Gregg Schueler 1200 Abbott Drive Elgin sales@artukinc.com Artuk Gregg Schueler 1200 Abbott Drive Elgin sales@artukinc.com	IL IL	60123	Phone: Cell: Fax: https: Phone: Cell: Fax: https:	(847) 841-7050 (847) 707-4698 (847) 488-9154 //artukinc.com (847) 841-7050 (847) 707-4698 (847) 488-9154 //artukinc.com	FB33 FB34	Remarks	2 /2 /1993 approved 12/28/2016 approved
Artuk Gregg Schueler 1200 Abbott Drive Elgin sales@artukinc.com Artuk Gregg Schueler 1200 Abbott Drive Elgin sales@artukinc.com Artuk Artuk Artuk	IL IL	60123	Phone: Cell: Fax: https: Phone: Cell: Fax: https: Cell: Cell:	(847) 841-7050 (847) 707-4698 (847) 488-9154 //artukinc.com (847) 841-7050 (847) 707-4698 (847) 488-9154 //artukinc.com (847) 841-7050 (847) 707-4698	FB33 FB34	Remarks	2 /2 /1993 approved 12/28/2016
Artuk Gregg Schueler 1200 Abbott Drive Elgin sales@artukinc.com Artuk Gregg Schueler 1200 Abbott Drive Elgin sales@artukinc.com Artuk Gregg Schueler Artuk Gregg Schueler	IL IL	60123	Phone: Cell: Fax: https: Phone: Cell: Fax: https:	(847) 841-7050 (847) 707-4698 (847) 488-9154 //artukinc.com (847) 841-7050 (847) 707-4698 (847) 488-9154 //artukinc.com	FB33 FB34	Remarks	2 /2 /1993 approved 12/28/2016 approved
Artuk Gregg Schueler 1200 Abbott Drive Elgin sales@artukinc.com Artuk Gregg Schueler 1200 Abbott Drive Elgin sales@artukinc.com Artuk Gregg Schueler 1200 Abbott Drive Elgin sales@artukinc.com	IL IL	60123 60123	Phone: Cell: Fax: https: Phone: Cell: Fax: https: Cell: Fax:	(847) 841-7050 (847) 707-4698 (847) 488-9154 //artukinc.com (847) 841-7050 (847) 707-4698 (847) 488-9154 //artukinc.com (847) 841-7050 (847) 707-4698	FB33 FB34	Remarks	2 /2 /1993 approved 12/28/2016 approved
Artuk Gregg Schueler 1200 Abbott Drive Elgin sales@artukinc.com Artuk Gregg Schueler 1200 Abbott Drive Elgin sales@artukinc.com Artuk Gregg Schueler 1200 Abbott Drive Elgin Sales@artukinc.com Artuk Gregg Schueler 1200 Abbott Drive Elgin	IL IL	60123 60123	Phone: Cell: Fax: https: Phone: Cell: Fax: https: Cell: Fax:	(847) 841-7050 (847) 707-4698 (847) 488-9154 //artukinc.com (847) 841-7050 (847) 707-4698 (847) 488-9154 //artukinc.com (847) 841-7050 (847) 707-4698 (847) 707-4698 (847) 488-9154	FB33 FB34 FT - Flex Tab A-Shape Highway Traffic	Epoxy shall be used for fastening the reflective	2 /2 /1993 approved 12/28/2016 approved 12/28/2016
Artuk Gregg Schueler 1200 Abbott Drive Elgin sales@artukinc.com	IL IL	60123 60123	Phone: Cell: Fax: https: Phone: Cell: Fax: https: Phone: Cell: Fax: https:	(847) 841-7050 (847) 707-4698 (847) 488-9154 //artukinc.com (847) 841-7050 (847) 488-9154 //artukinc.com (847) 841-7050 (847) 707-4698 (847) 707-4698 (847) 488-9154	FB33 FB34 FT - Flex Tab	Epoxy shall be used for fastening the reflective marker to the top of the concrete barrier rail. Alt contacts: Mark McDonald (503) 419-4629	2 /2 /1993 approved 12/28/2016 approved 12/28/2016
Artuk Gregg Schueler 1200 Abbott Drive Elgin sales@artukinc.com Artuk Gregg Schueler 1200 Abbott Drive Elgin sales@artukinc.com Artuk Gregg Schueler 1200 Abbott Drive Elgin sales@artukinc.com Inwin Hodson Compa	IL IL	60123 60123 60123	Phone: Cell: Fax: https: Phone: Cell: Fax: https: Phone: Cell: Fax: https: Phone: Phone:	(847) 841-7050 (847) 707-4698 (847) 488-9154 //artukinc.com (847) 841-7050 (847) 707-4698 (847) 488-9154 //artukinc.com (847) 707-4698 (847) 707-4698 (847) 707-4698 (847) 488-9154 //artukinc.com (503) 419-4624 (503) 709-6608	FB33 FB34 FT - Flex Tab A-Shape Highway Traffic	Epoxy shall be used for fastening the reflective marker to the top of the concrete barrier rail. Alt	2 /2 /1993 approved 12/28/2016 approved 12/28/2016
Artuk Gregg Schueler 1200 Abbott Drive Elgin sales@artukinc.com Artuk Gregg Schueler 1200 Abbott Drive Elgin sales@artukinc.com Artuk Gregg Schueler 1200 Abbott Drive Elgin sales@artukinc.com Irwin Hodson Compa	IL IL	60123 60123	Phone: Cell: Fax: https: Phone: Cell: Fax: https: Phone: Cell: Fax: https: Cell: Cell:	(847) 841-7050 (847) 707-4698 (847) 488-9154 //artukinc.com (847) 841-7050 (847) 707-4698 (847) 488-9154 //artukinc.com (847) 841-7050 (847) 707-4698 (847) 488-9154 //artukinc.com	FB33 FB34 FT - Flex Tab A-Shape Highway Traffic	Epoxy shall be used for fastening the reflective marker to the top of the concrete barrier rail. Alt contacts: Mark McDonald (503) 419-4629 markmc@ihco.com or Nick McDonald (503) 572-	2 /2 /1993 approved 12/28/2016 approved 12/28/2016

625.02.02 MA	ARKERS (R	EFLECTIVE (ON CONCRETE	BARRIER RAILS)		
Vendor Name / Addr	ess			Product Name	Remarks	
Irwin Hodson Company		Phone:	(503) 419-4624	Barrier Traffic Reflector	Alt contacts: Mark McDonald (503) 419-4629	approved
Gary Johnson		Cell:	(503) 709-6608	Series	markmc@ihco.com or Nick McDonald (503) 572- 0012 nickmc@ihco.com.	9 /3 /2013
2838 SE 9th Ave	07000	Fax:	(503) 239-5304			
Portland OR	97202					
garyj@ihco.com			ihco.com			
Pexco, LLC		Phone:	(253) 284-8000	DAPCO Straight Guardrail Reflector Plates	Type II; standard surface and soil/ground mount options available	approved
Craig Schulz 3110 70th Avenue East		Cell:	(253) 284-8005	nenector rates		1 /9 /1995
Tacoma WA	98424	Fax:	(253) 284-8080			
craig.schulz@pexco.com		www.	pexco.com			
Pexco, LLC		Phone:	(253) 284-8000	PCBM 12H High Impact	Type II; standard surface and soil/ground mount	
Craig Schulz			,	rebivi 1211 mgn mipact	options available	approved
3110 70th Avenue East		Cell:	(253) 284-8005			11/3 /2009
Tacoma WA	98424	Fax:	(253) 284-8080			
craig.schulz@pexco.com		www.	pexco.com			
Pexco, LLC		Phone:	(253) 284-8000	PCBM T12H High Impact	Type II; standard surface and soil/ground mount	approved
Craig Schulz		Cell:	(253) 284-8005		options available	11/3 /2009
3110 70th Avenue East		Fax:	(253) 284-8080			11/0/2000
Tacoma WA	98424		,			
craig.schulz@pexco.com		www.	pexco.com			
RetroFlex, LLC		Phone:	(916) 305-8687	RF3N1 RetroFlex Reflector		approved
Terry Anest		Cell:	(916) 305-8687			6 /11/2020
6185 Element Lane Roseville CA	95747	Fax:				
tanest@retroflexllc.com	33141	www	retroflexllc.com			
				Tuefee CTR4C Comments	Do not use Type III sheeting	
SHUR-TITE Products Gary Champ		Phone:	(512) 218-9500	Trafco CTB16 Concrete Barrier Wall Flex	Do not use Type in sneeding	approved
P.O. Box 965		Cell:		Delineator		12/10/2020
Hutto TX	78634	Fax:				
gary@shur-tite.com		www.	shur-tite.com			
SHUR-TITE Products		Phone:	(512) 218-9500	Trafco CTB3 Concrete	Do not use Type III sheeting	annroyad
Gary Champ		Cell:	()	Barrier Wall Flex		approved 12/10/2020
P.O. Box 965		Fax:		Delineator		12/10/2020
Hutto TX	78634	Tax				
gary@shur-tite.com		www.	shur-tite.com			
Three D Traffic Works		Phone:	(877) 843-9757	TD 9300 Roadguide		approved
Frank Dvoracek		Cell:	(323) 849-1316			12/3 /2002
430 North Varney Street	01500	Fax:	(818) 841-5096			
Burbank CA	91502		trofficulto			
sales@trafficwks.com		www.	trafficwks.com			

Vendor Name / Address Product Name Remarks

Fax: (818) 841-5096

Three D Traffic Works Phone: (877) 843-9757 TD 9400 Roadguide approved Frank Dvoracek Cell: (323) 849-1316 12/3 /2002 430 North Varney Street

Burbank CA 91502

sales@trafficwks.com www.trafficwks.com

625.02.03 **CHANGEABLE MESSAGE SIGNS**

Vendor Name / Address		Product Name	Remarks	
No Vendors at this time	Phone:	***	MASH-16 crash testing standards are in effect for this category on 12/31/19. Awaiting submission of	approved
***	Cell:		qualifying products from Industry to repopulate category.	12/31/2019
***	Fax:			

625.02.04 **IMPACT ATTENUATOR (TEMPORARY)**

Vendor Name / Address		Product Name	Remarks	
Hill & Smith, Inc. Cecil Brown 987 Buckeye Park Road	Phone: (614) 340-6294 Cell: Fax:	SCI100GM	MASH TL-3. Install per manufacture recommendations.	approved 2 /23/2007
Columbus OH 43207 cecil.brown@hillandsmith.com	www.hillandsmith.con	n		
Lindsay Transportation Solutions, LLC Larry Savage 180 River Road Rio Vista CA 94571 larry.savage@lindsay.com	Phone: (707) 374-6800 Cell: (916) 474-9644 Fax: (707) 374-6801 www.barriersystemsir	Redirective Crash Cushion	MASH TL-3; water fiilled. Install per manufacture recommendations.	approved 9 /17/2019
Lindsay Transportation Solutions, LLC Larry Savage 180 River Road Rio Vista CA 94571 larry.savage@lindsay.com	Phone: (707) 374-6800 Cell: (916) 474-9644 Fax: (707) 374-6801 www.lindsay.com/tran		MASH TL-3. Install per manufacture recommendations.	approved 7 /22/2019
TrafFix Devices, Inc. Howard Tolliver 160 Avenida La Plata San Clemente CA 92673 htolliver@traffixdevices.com	Phone: (949) 361-5663 Cell: (859) 469-0364 Fax: see remarks		MASH TL-3; https://www.traffixdevices.com/products/attenuators/d elta	approved 12/20/2021
TrafFix Devices, Inc. Cary LeMonds 160 Avenida La Pata San Clemente CA 92673 CLeMonds@TrafFixDevices.com	Phone: (801) 979-7099 Cell: Fax: (949) 573-9290 www.TrafFixDevices.c	Energy Dissipater (SLED)	MASH TL-3; water-filled. Install per manufacture recommendations.	approved 4 /9 /2020

Vendor Name / Address			Product Name	Remarks	
Trinity Highway Products, LLC	Phone:	(916) 644-9102	QuadGuard Elite M10	MASH TL-3; 24 and 69 inch widths approved; Install	approve
Paul Kruse	Cell:			per manufacturer's recommendations.	3 /11/2021
15601 Dallas Parkway, Suite 525 Addison TX 75001	Fax:				
paul.kruse@trin.net	www.	trinityhighway.cor	m		
Trinity Highway Products, LLC	Phone:	(916) 644-9102	QuadGuard M Wide	MASH TL-3; Install per manufacture recommendations.	approve
Paul Kruse	Cell:			recommendations.	3 /11/2021
15601 Dallas Parkway, Suite 525 Addison TX 75001	Fax:				
paul.kruse@trin.net	www.	TrinityHighway.co	m		
Trinity Highway Products, LLC	Phone:	(916) 644-9102	QuadGuard M10	MASH TL-3. Install per manufacture recommendations.	approved
Paul Kruse	Cell:			recommendations.	3 /27/2019
15601 Dallas Parkway, Suite 525	Fax:				
Addison TX 75001 paul.kruse@trin.net	140404/	trinityhighway.cor	n		
	NUATOR (TRUCK MOUN	•	Dame and a	
Vendor Name / Address			Product Name	Remarks	
Gregory Industries, Inc.	Phone:	(330) 477-4800	TTMA-200 Trailer Truck Mounted Attenuator MASH TL-3. Trailer Mounted - Min. support vehicle weight of 10,000lbs (4,535.9kg), Max. support vehicle weight: unlimited. Unit selected must have a manufacturer recommended installation for the	approved	
Eric Smith 4100 13th Street SW	Cell:			manufacturer recommended installation for the	9 /17/2019
Canton OH 44710	Fax:	(330) 477-0626		design speed specified in the bid item.	
esmith@gregoryhighway.com	www.	gregoryhighway.c	om		
TrafFix Devices, Inc.	Phone:	(801) 979-7099	Scorpion II TA	MASH TL-3, trailer-mounted	approved
Cary W. LeMonds	Cell:	(949) 361-5663			4 /1 /2020
2267 East Crimson Ridge Drive	Fax:	(949) 573-9290			
Saint George UT 84790		troffind on iooo oon	_		
CLeMonds@TrafFixDevices.com	www.	traffixdevices.con			
TrafFix Devices, Inc.	Phone:	(801) 979-7099	Scorpion II TMA	MASH TL-3	approved
Cary W. LeMonds 2267 East Crimson Ridge Drive	Cell:	(949) 361-5663			1 /27/2019
Saint George UT 84790	Fax:	(949) 573-9290			
CLeMonds@TrafFixDevices.com	www.	traffixdevices.con	n		
Trinity Highway Products, LLC	Phone:	(916) 644-9102	SMT	MASH TL-3, trailer mounted	approved
Paul Kruse	Cell:				9 /17/2020
15601 Dallas Parkway, Suite 525 Addison NV 75001	Fax:				
paul.kruse@trin.net	www.	trinityhighway.cor	n		
Trinity Highway Products, LLC	Phone:	(916) 644-9102	SS180M	MASH TL-3	approved
Paul Kruse	Cell:				9 /17/2020
15601 Dallas Parkway, Suite 525 Addison NV 75001	Fax:				

Vendor Name / Address			Product Name	Remarks	
Verdegro USA, LLC	Phone:	(786) 408-5709	BLADE TMA	MASH TL-3. Alt# is +31615839389.	approved
Herman Harderwijk	Cell:	, ,			7 /22/2019
1700 W. Irving Park Road, Suite 302	Fax:	(786) 431-3097			1 12212013
Chicago IL 60613	T GA.	(100) 401 0001			
sales@verdegro.com	www.	BLADE-TMA.com	and www.verdegro.		
625.02.06 ALTERNATIVE	PORTABL	E BARRIER RAI	L		
Vendor Name / Address			Product Name	Remarks	
Easi-Set Worldwide	Phone:	(484) 256-0001	J-J Hooks Portable	MASH TL-3; Freestanding, Pinned, or Bolted.	approved
Moffette Tharpe	Cell:	(540) 439-8911	Concrete Barrier Rail		4 /1 /2020
P.O. Box 400	Fax:	(540) 439-2541			17172020
Midland VA 22728		(0.0) =			
mtharpe@easiset.com	www.	easiset.com and	www.jjhooks.com		
Hill & Smith, Inc.	Phone:	(614) 340-6294	ZoneBloc +	MASH TL-3 compliant. Install freestanding or pinned	approved
Cecil Brown	Cell:			per manufactures requirements.	1 /11/2022
987 Buckeye Park Road	Fax:				
Columbus OH 43207					
cecil.brown@hillandsmith.com	www.	hillandsmith.com			
Hill and Smith, Inc.	Phone:	(614) 340-6294	Zoneguard Steel Barrier	MASH TL-3; install per manufacturer's requirements.	approved
Cecil Brown	Cell:				12/31/2019
987 Buckeye Park Road	Fax:				
Columbus OH 43207					
cecil.brown@hillandsmith.com	www.	hillandsmith.com			
Trinity Highway Products, LLC	Phone:	(312) 705-8424	HighwayGuard	MASH TL-3; install per manufacturer's recommendations.	approved
Jim Thonn	Cell:				9 /20/2021
15601 Dallas Parkway, Suite 525	Fax:				
Addison TX 75001					
jim.thonn@trin.net	www.	trinityhighway.cor	n		
625.02.07 PORTABLE BE	ACON LIGI	HT SYSTEM			
Vendor Name / Address			Product Name	Remarks	
K&K Systems Incorporated	Phone:	(888) 414-3003	Safety Beacon Light		approved
Alice Bingham	Cell:	(662) 566-2025			1 /6 /1998
687 Palmetto Road	Fax:	(662) 566-7123			
Tupelo MS 38801					
ali@k-ksystems.com	www.	k-ksystems.com			
625.03.03 SIGN SUPPOR	T SYSTEM				
Vendor Name / Address			Product Name	Remarks	
Marketing Displays International	Phone:	(800) 521-6776	50SM-NS	MASH TL-3. Roll-up signs only.	approved
Eric Larson	Cell:				9 /17/2020
38271 W. 12 Mile Road	Fax:	(248) 488-5700			
Farmington Hills MI 48331		,			
tcpsales@mdiworldwide.com	www.	mditrafficcontrol.	com		

625.03.03 SI Vendor Name / Add	GN SUPPOI Iress	KI STSTEIVI		Product Name	Remarks	
Pacific Safety dba Dicke		Phone:	(206) 818-9277	UF2000w	MASH TL-3. Roll-up signs only.	
Michael Burke	Odloty	Cell:	(800) 333-5641	0.2000		approved
1845 Anunsen St. NE			,			12/10/2020
Salem OR	97301	Fax:	(800) 695-6054			
mike@dicketool.com		www.	dicketool.com			
Plasticade		Phone:	(800) 772-0355	Plasticade SS300 Compact	MASH TL-3. Roll-up signs only.	approved
Henry Ross		Cell:	(773) 294-4942	Sign Stand		9 /17/2020
100 Howard Avenue	00040	Fax:				
Des Plaines IL	60018					
hross@plasticade.com			plasticade.com			
Plasticade		Phone:	(800) 772-0355	Plasticade SS300A Compact Sign Stand	MASH TL-3. Roll-up signs only.	approved
Henry Ross		Cell:	(773) 294-4942	Compact Sign Stand		9 /17/2020
100 Howard Avenue Des Plaines IL	60018	Fax:				
hross@plasticade.com	00010	www.	plasticade.com			
Plasticade		Phone:	(800) 772-0355	Plasticade SS310 Sign	MASH TL-3. Roll-up signs only.	
Henry Ross		Cell:	(773) 294-4942	Stand		approved
100 Howard Avenue		Fax:	(110) 234-4342			9 /17/2020
Des Plaines IL	60018	rax.				
hross@plasticade.com		www.	plasticade.com			
Plasticade		Phone:	(800) 772-0355	Plasticade SS340A Double	MASH TL-3. Roll-up signs only.	approved
Henry Ross		Cell:	(773) 294-4942	Spring Sign Stand		9 /17/2020
100 Howard Avenue	00040	Fax:				
Des Plaines IL	60018		nlasticada sam			
hross@plasticade.com			plasticade.com			
Plasticade		Phone:	(800) 772-0355	Plasticade SS410A Springless Sign Stand	MASH TL-3. Roll-up signs only.	approved
Henry Ross 100 Howard Avenue		Cell:	(773) 294-4942	opg. co. co. g. co. co.		9 /17/2020
Des Plaines IL	60018	Fax:				
hross@plasticade.com		www.	plasticade.com			
Plasticade		Phone:	(800) 772-0355	Plasticade SS420A Double	MASH TL-3	approved
Henry Ross		Cell:	(773) 294-4942	Spring Sign Stand		9 /17/2020
100 Howard Avenue		Fax:	` '			571172520
Des Plaines IL	60018					
hross@plasticade.com		www.	plasticade.com			
Plasticade		Phone:	(800) 772-0355	Plasticade SS520 "Big	MASH TL-3. Roll-up signs only.	approved
Henry Ross		Cell:	(773) 294-4942	Dog" Sign Stand		9 /17/2020
100 Howard Avenue	00040	Fax:				
Des Plaines IL	60018					
hross@plasticade.com		WWW.	plasticade.com			

625.03.03 SIGN SUPPOR	I SYSTEM				
Vendor Name / Address			Product Name	Remarks	
TrafFix Devices, Inc.	Phone:	(801) 979-7099	Zephyr Portable Stand	MASH TL-3. Must conform to section 716. Dibond substrate is allowed only with stands specified by	approved
Cary LeMonds	Cell:			FHWA letters of acceptance.	3 /22/2000
160 Avenida La Pata	Fax:	(949) 573-9290			
San Clemente CA 92673			_		
clemonds@traffixdevices.com	www.	traffixdevices.con	1		
625.03.04 BARRICADES				_	
Vendor Name / Address			Product Name	Remarks	_
Pexco, LLC	Phone:	(253) 284-8000	Barricade	Type 3B; with or without lights	approved
Craig Schulz	Cell:	(253) 284-8005			11/5 /2009
3110 70th Avenue East Tacoma WA 98424	Fax:	(253) 284-8080			
craig.schulz@pexco.com	14/14/14/	nevco com			
		pexco.com			
Plasticade	Phone:	(800) 772-0355	Plasticade Angle Iron Type III Barricade	Type 3	approved
Henry Ross 100 Howard Avenue	Cell:	(773) 294-4942			12/31/2012
Des Plaines IL 60018	Fax:	(847) 966-8074			
hross@plasticade.com	www.	plasticade.com			
Plasticade	Phone:	(800) 772-0355	Plasticade Telespar Type	Type 3	
Henry Ross	Cell:	(773) 294-4942	III Barricade		approved
100 Howard Avenue		(847) 966-8074			12/31/2012
Des Plaines IL 60018	Fax:	(047) 900-0074			
hross@plasticade.com	www.	plasticade.com			
Plasticade	Phone:	(800) 772-0355	Sentinel	Type 3	approved
Henry Ross	Cell:	(773) 294-4942			2 /21/2007
100 Howard Avenue	Fax:	(847) 966-8074			
Des Plaines IL 60018		,			
hross@plasticade.com	www.	plasticade.com			
PSS	Phone:	(800) 662-6338	Anchor Mast Barricade	Type 3; with or without lights	approved
Benjamin Gascoigne	Cell:	(216) 658-7556			5 /5 /2010
2444 Baldwin Road	Fax:	(216) 231-2702			
Cleveland OH 44104 bwg1@PSS-Innovations.com	\A/\A/\A/	PSS-Innovations.o	com		
				MAQUITI O T	
PSS	Phone:	(800) 662-6338	LaneGard 3	MASH TL-3; Type 3	approved
Benjamin Gascoigne 2444 Baldwin Road	Cell:	(216) 658-7556			6 /11/2020
Cleveland OH 44104	Fax:	(216) 231-2702			
bwg1@pss-innovations.com	pss-ir	nnovations.com			
Three D Traffic Works	Phone:	(877) 843-9757	TD 2300M	MASH TL-3; Type I and Type II, with or without lights	2005045
Frank Dvoracek	Cell:	(323) 849-1316		and/or sign.	approved
430 North Varney Street	Fax:	(818) 841-5097			12/10/2020
Burbank CA 91502	rax.	(010) 041-0031			
sales@trafficwks.com	www.	trafficwks.com			

627.02.01	THERMOPLA	STIC SIGN PANELS			
Vendor Name / Address			Product Name	Remarks	
No Vendors at this Time	e	Phone:	***		approved
***		Cell:			11/4 /2008
***	***	Fax:			

Vendor Name / Address			Product Name	Remarks	
Carsonite Composites Int'l	Phone:	(800) 648-7916	Modular Guidance Syste	m	approved
Cynthia Young	Cell:	(803) 940-1190			10/1 /2008
19845 US Highway 76 Newberry SC 29108	Fax:	(803) 276-8940			
cindy.young@valmont.com	www.	carsonite.com			
Energy Absorption Systems, Inc.	Phone:	(916) 644-9102	Glare Screen System		approved
Paul Kruse 15601 Dallas Parkway, Suite 525	Cell:				7 /31/1996
Addison TX 75001	Fax:				
paul.kruse@trin.net	www.	TrinityHighway.co	m		
Flexstake Incorporated	Phone:	(800) 348-9839	Glare Screen System		approved
Robert K. Hughes, Jr.	Cell:	(239) 481-3539			7 /31/1996
2150 Andrea Lane #C Ft Meyers FL 33912	Fax:	(239) 482-3539			
jim@flexstake.com	www.	flexstake.com			
Plasticade	Phone:	(800) 772-0355	Plasticade Modular Glare	e	approved
Henry Ross	Cell:	(773) 294-4942	Screen		6 /11/2020
100 Howard Avenue Des Plaines IL 60018	Fax:				
hross@plasticade.com	www.	plasticade.com			

Vendor Name / Address		Product Name	Remarks	
Ennis-Flint, Inc.	Phone: (800) 331-8	118 LTL-2000 discontinuing	10/08 LTL 2000 Geometry Retroreflectometer was discontinued but still qualifies	approved
QPL Administrator	Cell: (336) 477-8	363	discontinued but still qualifies	6 /1 /1999
4161 Piedmont Pkwy, Ste. 370 Greensboro NC 27410	Fax: (336) 475-7	900		
qpladmin@ennisflint.com https://www.ennisflin		flintamericas.com/		
Ennis-Flint, Inc.	Phone: (800) 331-8	118 LTL-X 30 Meter Geome	etry	approved
QPL Administrator	Cell: (336) 477-8	363		6 /1 /1999
4161 Piedmont Pkwy, Ste. 370	Fax: (336) 475-7	900		
Greensboro NC 27410				
qpladmin@ennisflint.com	https://www.ennis	flintamericas.com/		

632.03.05 RETROREFLECT	OIVIETER	3	Dun door Nover	Domonulos	
Vendor Name / Address			Product Name	Remarks	
Ennis-Flint, Inc.	Phone:	(800) 331-8118	LTL-X Mark II		approved
QPL Administrator	Cell:	(336) 477-8363			9 /25/2017
4161 Piedmont Pkwy, Ste. 370 Greensboro NC 27410	Fax:	(336) 475-7900			
qpladmin@ennisflint.com	https	https://www.ennisflintamericas.com/			
Mirolux Products Incorporated	Phone:	(801) 718-7089	Mirolux Ultra 30		approved
William Kaiser	Cell:				12/26/1999
12571 S. Deer Canyon Lane Draper UT 84020-3105	Fax:	(801) 571-3394			
sales@miroluxproducts.com	www.	miroluxproducts.	com		
RoadVista	Phone:	(858) 279-6044	LaserLux CEN 30	10/08 MX 30 Retroreflectometer was discontinued but still qualifies; 12/16 CEN 30 both the mobile and	approved
Eric Nelson	Cell:	(800) 637-2758	LaserLux CEN 30 Mobile	portable units have been discontinued but still qualify.	12/5 /2016
9925 Carroll Canyon Road San Diego CA 92131	Fax:	(858) 576-9286			
San Diego CA 92131 enelson@roadvista.com	www.	roadvista.com			
RoadVista	Phone:	(858) 279-6044	LaserLux G7 Mobile		approved
Eric Nelson	Cell:	(800) 637-2758			9 /25/2017
9925 Carroll Canyon Road	Fax:	(858) 576-9286			3 120/2011
San Diego CA 92131		(111)			
enelson@roadvista.com	www.	roadvista.com			
RoadVista	Phone:	(858) 279-6044	StripeMaster Series I		approved
Eric Nelson	Cell:	(800) 637-2758			5 /27/2010
9925 Carroll Canyon Road San Diego CA 92131	Fax:	(858) 576-9286			
enelson@roadvista.com	www.	roadvista.com			
RoadVista	Phone:	(858) 279-6044	StripeMaster Series II		approved
Eric Nelson	Cell:	(800) 637-2758			5 /27/2010
9925 Carroll Canyon Road San Diego CA 92131	Fax:	(858) 576-9286			
enelson@roadvista.com	www.	roadvista.com			
633.02.01 PAVEMENT MA			VF PERMANENT)		
633.02.01 PAVEMENT MARKERS (NON-REFLECTIV Vendor Name / Address			Product Name	Remarks	
Alpine Products	Phone:	(253) 351-9828	DDOT ABS	100 mm (4") round	approved
Bart Farrar	Cell:				6 /2 /1999
550 3rd Street SW, Building C	Fax:	(253) 735-6303			0727.000
Auburn WA 98001 bart@alpinemarkings.com	www.	alpinemarkings.c	om		
Apex Universal Incorporated	Phone:	(562) 944-8878		100 mm (4") round	
Janet Yang		, ,	J2J N D3		approved
11033 Forest Place	Cell:	(562) 879-6888			6 /1 /1999
Santa Fe Springs CA 90670	Fax:	(562) 944-2298			
sales@apexmarker.com	www.	apexmarker.com			

633.02.01 PAVEMENT Vendor Name / Address			VE, PERMANENT) Product Name	Remarks	
Apex Universal Incorporated	Phone:	(562) 944-8878	929 PP	100 mm (4") round	approved
Janet Yang 11033 Forest Place	Cell:	(562) 879-6888			6 /1 /1999
Santa Fe Springs CA 90670	Fax:	(562) 944-2298			
sales@apexmarker.com	WWW	.apexmarker.com			
Apex Universal Incorporated	Phone:	(562) 944-8878	Ceramic	100 mm (4") round	approved
Janet Yang	Cell:	(562) 879-6888			6 /1 /1999
11033 Forest Place Santa Fe Springs CA 90670	Fax:	(562) 944-2298			
sales@apexmarker.com	WWW	.apexmarker.com			
Ennis-Flint, Inc.	Phone:	(800) 331-8118	B10	100 mm (4") round	approved
QPL Administrator	Cell:	(336) 477-8363			12/20/2017
4161 Piedmont Pkwy, Ste. 370	Fax:	(336) 475-7900			12/20/2011
Greensboro NC 27410		(000)			
qpladmin@ennisflint.com	https	://www.ennisflint	americas.com/		
Interstate Sales	Phone:	(800) 237-7245	Diamond Back (ABS &	100 mm (4") round (ABS & Polyproplene)	approved
Mike Trentman	Cell:	(530) 823-6070	Polyproplene)		8 /5 /2002
12600 Locksley Lane, Suite 200 Auburn CA 95602	Fax:	(530) 823-0994			
mike@interstatesales.com	www	interstatesales.co	om		
Three D Traffic Works	Phone:	(877) 843-9757	TD 10000 Series	100 mm (4") round	approved
Frank Dvoracek	Cell:	(323) 849-1316			12/4 /2002
430 North Varney Street Burbank CA 91502	Fax:	(818) 841-5096			, . , _ 0
sales@trafficwks.com	www	trafficwks.com			
633.02.02 PAVEMENT	MARKERS (REFLECTIVE, PE	FRMANENT)		
Vendor Name / Address	TOPARTE (Product Name	Remarks	
3M Transportation Safety Division	Phone:	(800) 553-1380	290 Durable Raised	89 mm x 100 mm (3.6"X4")	
Eric Dornak	Cell:	, ,	250 Darable Raisea	00 mm x 100 mm (0.0 7.1)	approved
PO Box 231393		(702) 743-0012			6 /1 /1999
Las Vegas NV 89105	Fax:	(651) 732-8435			
ejdornak@mmm.com	www.3M.com/tcm				
Apex Universal Incorporated	Phone:	(562) 944-8878	921 AR		approved
Janet Yang	Cell:	(562) 879-6888			6 /1 /1999
11033 Forest Place	Fax:	(562) 944-2298			
Santa Fe Springs CA 90670					
sales@apexmarker.com	WWW	.apexmarker.com			
Ennis-Flint, Inc.	Phone:	(800) 331-8118	C80-FH Raised Pavement Marker		approved
QPL Administrator	Cell:	(336) 477-8363	ai nei		2 /6 /2002
4161 Piedmont Pkwy, Ste. 370 Greensboro NC 27410	Fax:	(336) 475-7900			
qpladmin@ennisflint.com	https	://www.ennisflint	americas.com		

633.02.02 PAVEMENT MA	ARKERS (I	REFLECTIVE, PE	RMANENT)		
Vendor Name / Address			Product Name	Remarks	
Ray-O-Lite A Division of Pac-Tec Inc	Phone:	(800) 848-7025	AA	100 mm x 100 mm (4"X4")	approve
Mary Haddad	Cell:	(281) 617-2240			6 /1 /1999
5825 N. Sam Houston Parkway W, Ste. 220	Fax:	(281) 583-1506			
Houston TX 77086					
customerservice@rayolite.com	www.	.rayolite.com			
Ray-O-Lite A Division of Pac-Tec Inc	Phone:	(800) 848-7025	ARC	100 mm x 100 mm (4"X4")	approved
Mary Haddad	Cell:	(281) 617-2240			6 /1 /1999
5825 N. Sam Houston Parkway W, Ste. 220	Fax:	(281) 583-1506			
Houston TX 77086					
customerservice@rayolite.com	www.	.rayolite.com			
Ray-O-Lite A Division of Pac-Tec Inc	Phone:	(800) 848-7025	Round Shoulder ARC	100 mm x 100 mm (4"X4")	approved
Mary Haddad	Cell:	(281) 617-2240			6 /1 /1999
5825 N. Sam Houston Parkway W, Ste. 220	Fax:	(281) 583-1506			
Houston TX 77086					
customerservice@rayolite.com	www.	.rayolite.com			
633.02.03 PAVEMENT MA	ARKERS (I	REFLECTIVE. RI	CESSED)		
Vendor Name / Address		,	Product Name	Remarks	
Ray-O-Lite A Division of Pac-Tec Inc	Phone:	(800) 848-7025	2002	58 mm x 19 mm (2.3"x4.6")	approved
Mary Haddad	Cell:	(281) 617-2240			6 /1 /1999
5825 N. Sam Houston Parkway W, Ste. 220	Fax:	(281) 583-1506			07171000
Houston TX 77086					
customerservice@rayolite.com	www.	.rayolite.com			
Ray-O-Lite A Division of Pac-Tec Inc	Phone:	(800) 848-7025	2004	58 mm x 19 mm (2.3"x4.6")	approved
Mary Haddad	Cell:	(281) 617-2240			6 /1 /1999
5825 N. Sam Houston Parkway W, Ste. 220	Fax:	(281) 583-1506			
Houston TX 77086					
customerservice@rayolite.com	www.	.rayolite.com			
633.02.04 PAVEMENT MA	ARKERS A	DHESIVE			
Vendor Name / Address			Product Name	Remarks	
Crafco, Inc.	Phone:	(602) 276-0406	34270 Hot Applied Flexi	ible	approved
Angie Hoaglin	Cell:	(602) 418-9902			6 /16/1998
6165 W. Detroit Street	Fax:	(480) 961-0513			0710/1000
Chandler AZ 85226		()			
angie.hoaglin@crafco.com	www.crafco.com				
Ennis-Flint, Inc.	Phone:	(800) 331-8118	Bundy 12 cm X 12 cm Pa	ad; White color on plantmix and black color on PCCP	approved
QPL Administrator	Cell:	(336) 477-8363	(5" X 5") Pad		5 /4 /1998
		(226) 475 7000			
4161 Piedmont Pkwy, Ste. 370 Greensboro NC 27410	Fax:	(336) 475-7900			

633.02.04 PAN		//ARKERS A		Product Name	Remarks	
	233				Kemurs	
Martin Asphalt Company		Phone:	(713) 943-5210	172542 Evergrip Bituminous		approved
Juan Hermosillo 300 Christy Place		Cell:	(713) 941-4410	Bituilillous		6 /15/1998
South Houston TX	77587	Fax:	(713) 947-4908			
juan.hermosillo@martinml	p.com	www.	martinasphalt.co	m		
Martin Asphalt Company		Phone:	(713) 943-5210	Evergrip Flexible GTR BM	1A	
Juan Hermosillo		Cell:	(713) 941-4410			approved 6 /15/2016
300 Christy Place		Fax:	(713) 947-4908			0 / 10/20 10
South Houston TX	77587	Tax	(110) 011 1000			
juan.hermosillo@martinml	p.com	www.	martinasphalt.co	m		
Seal Bond		Phone:	(800) 252-4144			approved
Kelly Iverson		Cell:		Adhesive		9 /25/2017
14851 Michael Lane	10.150	Fax:	(616) 850-0530			
Spring Lake MI kiverson@seal-bond.com	49456	140404/	seal-bond.com			
kiverson@sear-bond.com		www.	seal-bolla.com			
		ARKERS (R	EFLECTIVE, TEN	-		
Vendor Name / Addre	ess			Product Name	Remarks	
Apex Universal Incorporate	ed	Phone:	(562) 944-8878	Apex Chip Seal / Overlay		approved
Janet Yang		Cell:	(562) 879-6888	Marker		1 /8 /2013
11033 Forest Place Santa Fe Springs CA	90670	Fax:	(562) 944-2298			
sales@apexmarker.com	000.0	www.	apexmarker.com			
Pexco, LLC		Phone:	(253) 284-8000	Halftrack Model 25	Work zone pavement markers	
Craig Schulz		Cell:	(253) 284-8005	Hallitack Wodel 25		approved
3110 70th Avenue East		Fax:	(253) 284-8080			11/29/2000
Tacoma WA	98424	ı ax.	(200) 204-0000			
craig.schulz@pexco.com		www.	pexco.com			
Pexco, LLC		Phone:	(253) 284-8000	Halftrack Model 26	Work zone pavement markers	approved
Craig Schulz		Cell:	(253) 284-8005			11/29/2000
3110 70th Avenue East	00404	Fax:	(253) 284-8080			
Tacoma WA 98424 craig.schulz@pexco.com		www.pexco.com				
			-		W. I.	
Pexco, LLC		Phone:	(253) 284-8000	ТОМ	Work zone pavement markers	approved
Craig Schulz 3110 70th Avenue East		Cell:	(253) 284-8005			11/29/2000
Tacoma WA	98424	Fax:	(253) 284-8080			
craig.schulz@pexco.com		www.	pexco.com			
Pexco, LLC		Phone:	(253) 284-8000	TRPM (Temporary	Work zone pavement markers	annrova
Craig Schulz		Cell:	(253) 284-8005	Overlay)		approved 11/29/2000
3110 70th Avenue East		Fax:	(253) 284-8080			1 1/29/2000
Tacoma WA	98424	i ux.	(_00) 201 0000			
craig.schulz@pexco.com		www.	pexco.com			

Vendor Name / Address			Product Name	Remarks	
3M Transportation Safety Division	Phone:	(800) 553-1380	710 WRR	WRR = Wet Reflective Removable	
Eric Dornak	Cell:	(702) 743-0012	710 0000	white/yellow available	approved
PO Box 231393	Fax:	(651) 732-8435		,	8 /16/2006
Las Vegas NV 8910		(031) 732-0433			
ejdornak@mmm.com	WWW.	.3M.com/tcm			
Advance Traffic Markings	Phone:	(252) 536-2574	200 Construction R	R = Removable	approved
Raeleen Lucas	Cell:	(714) 397-4428		white/yellow available	9 /24/2003
100 Patch Rubber Road Weldon NC 2789	Fax:	(252) 536-4940			
lucasco@ralucasco.com		trafficmarkings.co	om		
Brite Line Technologies	Phone:	(303) 375-1293	Series 100R	R = Removeable	
Shea Durkin	Cell:	(720) 217-1747		white/yellow available	approved 6 /15/1999
10660 E. 51st Ave	Fax:	(303) 375-8557			0/13/1999
Denver CO 8023	9	(000) 010 0001			
sdurkin@brite-line.com	WWW.	brite-line.com			
Brite Line Technologies	Phone:	(303) 375-1293	Series 200R	R = Removeable	approved
Shea Durkin	Cell:	(720) 217-1747		white/yellow available	6 /15/1999
10660 E. 51st Ave	Fax:	(303) 375-8557			
Denver CO 80239 sdurkin@brite-line.com		.brite-line.com			
				TAID T WILD II	
Brite Line Technologies Shea Durkin	Phone:	, ,	Series Deltaline TWR	TWR = Temporary Wet Removeable	approved
10660 E. 51st Ave	Cell:	(720) 217-1747		white/yellow available	6 /15/1999
Denver CO 8023	Fax:	(303) 375-8557			
sdurkin@brite-line.com	WWW.	brite-line.com			
Swarco Industries / Traffic Mgt	Phone:	(503) 421-5227	Director 2 - (DG)	DG = Detour Grade WR = Wet Reflective	approved
Johnathan Knutson	Cell:	(503) 421-5227	Director 2 (DG-WR)		4 /26/1999
270 Rutherford Lane / PO Box 89	Fax:	(503) 208-2785		white/yellow available	
Columbia TN 3840		owaraa aam			
jonathan.knutson@swarco.com		swarco.com	A	D = Dansarahla	
Tape4 LLC Greg Gibson	Phone:	(314) 968-2569	Aztec III R	R = Removeable white/yellow	approved
P.O. Box 300575	Cell:	(314) 504-0742		available alt. contact is David Littleton (e:)	6 /7 /2013
St Louis MO 6313	Fax:	(314) 968-0494		david@tape4.com	
greg@tape4.com	www.	tape-4.com			
641.02.01 IMPACT	ATTENUATORS				
Vendor Name / Address			Product Name	Remarks	
Hill & Smith, Inc.	Phone:	(614) 340-6294	SCI100GM	MASH approved, TL-3 Compliant; Approved at all speeds.	approved
Cecil Brown	Cell:			•	2 /23/2007
987 Buckeye Park Road	Fax:				
Columbus OH 4320					

641.02.01 IMPACT ATTER Vendor Name / Address	NUATURS		Product Name	Remarks	
	Phone:	(707) 274 6900	Universal TAU-M	MASH TL-3	
Lindsay Transportation Solutions, LLC Larry Savage		(707) 374-6800	Offiversal TAO-IVI	WAGITTE-0	approve
180 River Road	Cell:	(916) 474-9644			7 /22/2019
Rio Vista CA 94571	Fax:	(707) 374-6801			
larry.savage@lindsay.com	www.	lindsay.com/tran	sportation-solutions		
TrafFix Devices, Inc.	Phone:	(949) 361-5663	Delta Crash Cushion	MASH TL-3;	approved
Howard Tolliver	Cell:	(859) 469-0364		https://www.traffixdevices.com/products/attenuators/delta	12/20/2021
160 Avenida La Plata	Fax:				
San Clemente CA 92673					
htolliver@traffixdevices.com	see re	emarks			
Trinity Highway Products, LLC	Phone:	(916) 644-9102	QuadGuard Elite M10	MASH TL-3; 24 and 69 inch widths approved	approved
Paul Kruse	Cell:				3 /11/2021
15601 Dallas Parkway, Suite 525	Fax:				
Addison TX 75001		twin its shirdhaan			
paul.kruse@trin.net		trinityhighway.co			
Trinity Highway Products, LLC	Phone:	(916) 644-9102	QuadGuard M Wide	MASH TL-3	approved
Paul Kruse 15601 Dallas Parkway, Suite 525	Cell:				3 /11/2021
Addison TX 75001	Fax:				
paul.kruse@trin.net	www.	TrinityHighway.co	m		
Trinity Highway Products, LLC	Phone:	(016) 644 0102	QuadGuard M10	MASH TL-3	
Paul Kruse	Cell:	(310) 044-3102	Quadduaru M10		approved
15601 Dallas Parkway, Suite 525					3 /27/2019
Addison TX 75001	Fax:				
paul.kruse@trin.net	www.	trinityhighway.co	n		
Trinity Highway Products, LLC	Phone:	(916) 644-9102	REACT M	MASH TL-3	approved
Paul Kruse	Cell:				12/20/2021
15601 Dallas Parkway, Suite 525	Fax:				,_,,_,
Addison TX 75001					
paul.kruse@trin.net	www.	trinityhighway.coi	n		
642.02.02 CONCRETE PA	NEL WALL	SYSTEMS			
Vendor Name / Address			Product Name	Remarks	
Big R Bridge: Vist-A-Wall Systems	Phone:	(817) 225-0852	Stabilized Earth Walls	NV sales contact Pete Niemann (ph) 970-584-2382 (e) pniemann@bigrbridge.com.	approved
Jeffrey Stone	Cell:	(770) 871-9782		(o) pinomani(gargarata)	8 /28/2013
650 Justice Lane	Fax:	(817) 507-0197			
Mansfield TX 76063 jstone@bigrbridge.com	hiarh	ridge.com			
Hilfiker Retaining Wall	Phone:	(800) 762-8962	Reinforced Soil Embankment Wall		approved
Dave Woods	Cell:	(707) 443-5093			9 /8 /1998
1902 Hilfiker Lane Eureka CA 95503	Fax:	(707) 443-2891			
dave@hilfiker.com	www	hilfiker.com			
advo Cililino III	VV VV VV .				

642.02.02 CONCRETE PA	ANEL WALL	. SYSTEMS			
Vendor Name / Address			Product Name	Remarks	
Reinforced Earth Company Jack Mackie 45610 Woodland Rd, Suite 200 Sterling VA 20166	Phone: Cell: Fax:	(703) 547-8797	GeoMega MSE Wall System	MANDATORY consultation with NDOT Structures and Geotechnical BEFORE submitting on a bid-contact coordinator to get contact info for this well in advance. Approved with Omega connection ONLY. Height restricted to 50 ft maximum.	approve 3 /27/2019
jmackie@reinforcedearth.com	www.	reinforcedearth.c	om		
Reinforced Earth Company	Phone:	(949) 689-9023	Reinforced Earth Lrg Wal	1	approved
Jacques Bloomfield	Cell:	(949) 247-3601			2 /7 /2001
25910 Acero, Suite 200 Mission Viejo CA 92691	Fax:				
jbloomfield@reinforcedearth.com	www.	reinforcedearth.c	om		
Reinforced Earth Company	Phone:	(949) 689-9023	Retained Earth		approved
Jacques Bloomfield	Cell:	(949) 247-3601			2 /7 /2001
25910 Acero, Suite 200 Mission Viejo CA 92691	Fax:				
jbloomfield@reinforcedearth.com	www.	reinforcedearth.c	om		
SSL, LLC	Phone:	(831) 430-9300	MSE Earth	Modified panels required; W24 longitudinal wire not permitted	approved
Andrew Thompson	Cell:	(831) 331-6199		permitted	5 /6 /2002
4740 Scotts Valley Drive Suite E Scotts Valley CA 95066	Fax:	(831) 430-9340			
andrewt@mseplus.com	www.	mseplus.com			
SSL, LLC	Phone:	(831) 430-9300	MSE Large Wall Panel	Modified panels required; W24 longitudinal wire not permitted	approved
Andrew Thompson	Cell:	(831) 331-6199		po	5 /6 /2002
4740 Scotts Valley Drive Suite E Scotts Valley CA 95066	Fax:	(831) 430-9340			
andrewt@mseplus.com	www.	mseplus.com			
SSL, LLC	Phone:	(831) 430-9300	MSE Plus	Modified panels required; W24 longitudinal wire not permitted	approved
Andrew Thompson	Cell:	(831) 331-6199			5 /6 /2002
4740 Scotts Valley Drive Suite E Scotts Valley CA 95066	Fax:	(831) 430-9340			
andrewt@mseplus.com	www.	mseplus.com			
Tensar International Corporation	Phone:	(770) 344-2090	Ares Retaining Precast		approved
Robert Johnson	Cell:	(770) 557-5015	Wall		6 /11/1998
2500 Northwinds Parkway, Suite 500 Alpharetta GA 30009	Fax:	(770) 344-2084			
rjohnson@tensarcorp.com	www.	tensarcorp.com			
642.02.03 SEGMENTAL	BLOCK WA	LL SYSTEMS			
Vendor Name / Address			Product Name	Remarks	
Jensen Precast	Phone:	(775) 352-2700	Redi-Rock	Permitted on a project-by-project basis with approvals from NDOT bridge and NDOT geotechnical	approved
Steven Jensen	Cell:	(775) 352-6307		and in accordance with 640.02.03 NDOT	7 /23/2009
9895 Double R Blvd.	Fax:	(775) 359-6364		specifications	
Reno NV 89521					
sjensen@jensenprecast.com	www.	jensenprecast.co	m		

Vendor Name / Address			Product Name	Remarks	
Reinforced Earth Company	Phone:	(949) 689-9023	Pyramid	Permitted on a project-by-project basis with	approve
Jacques Bloomfield	Cell:	(949) 427-3601		approvals from NDOT bridge and NDOT geotechnical and in accordance with 640.02.03 NDOT	9 /30/1994
25910 Acero, Suite 200	Fax:	,		specifications	0 7007 100 1
Mission Viejo CA 92691					
jbloomfield@reinforcedearth.com	www.	reinforcedearth.c	om		
Super Lite Block	Phone:	(866) 758-3427	KeySteel SQFT MSE Panel	Permitted on a project-by-project basis with approvals from NDOT bridge and NDOT geotechnical	approve
Estrella Cotto	Cell:	(702) 255-6364		and in accordance with 640.02.03 NDOT specifications	5 /15/2002
3565 East Bost Road Suite 108	Fax:			oposinoadono	
Las Vegas NV 89021 estrella.cotto@oldcastleapg.com	www	.keystonewalls.co	m		
Tensar International Corporation	Phone:	(770) 344-2090		Permitted only when specified in the contract	
Robert Johnson		, ,	WESA	documents as an acceptable product	approve
2500 Northwinds Parkway, Suite 500	Cell:	(770) 557-5015			1 /1 /2012
Alpharetta GA 30009	Fax:	(770) 344-2084			
rjohnson@tensarcorp.com	www.	tensarcorp.com			
646.02.02 CRACK SEAL	ANTS				
Vendor Name / Address			Product Name	Remarks	
Adhesives Technology Corporation	Phone:	(800) 892-1880	CRACKBOND V65 HI-MOD	Type I, II, IV and V; Grade 1; Class B and C.	approved
Renee Thomas	Cell:	(954) 782-2221			12/17/2018
450 East Copans Rd.	Fax:	(954) 782-2499			
Pompano Beach FL 33064-55		ata an avu a ann			
atcinfo@atcepoxy.com		atcepoxy.com			
E-Chem, LLC	Phone:	(505) 217-2121	EP100-SEAL HM	ASTM C881 Type I, II, IV, and V; Grade 1; Class B and C	approved
Renee Thomas 4102 El Rey Road SE	Cell:	(954) 789-4764			7 /22/2019
Albuquerque NM 87105	Fax:				
rthomas@atcepoxy.com	www.	.e-chem.net			
E-Chem, LLC	Phone:	(505) 217-2121	FD_SLV	ASTM C881 Type I, II, IV, and V; Grade 1; Class B	
Renee Thomas		, ,	EF-3EV	and C	approved
4102 El Rey Road SE	Cell:	(954) 789-4764			7 /22/2019
Albuquerque NM 87105	Fax:				
rthomas@atcepoxy.com	www.	.e-chem.net			
Euclid Chemical Company	Phone:	(800) 321-7628	Dural 335	ASTM C881 Type I and IV; Grade 1; Class C	approve
Brian Lewis	Cell:	(216) 692-8305			6 /22/2021
19215 Redwood Road	Fax:	(216) 531-9399			
Cleveland OH 44110 blewis@euclidchemical.com	14/14/14/	.euclidchemical.co	om.		
				Type I and II; Grade 1; Class C	
Sika Corporation Brandon McNamara	Phone:	, ,	Sikadur 55 SLV	rype ranu ii, Graue i, Class C	approved
201 Polito Avenue	Cell:	(201) 508-6865			6 /15/2016
Lyndhurst NY 07071	Fax:				
-					

646.02.05 LIQUID MEM Vendor Name / Address	BRANE		Product Name	Remarks	
				Kemarks	
PPG	Phone:	(913) 321-9000	Bridge Deck Membrane (BDM)		approved
Jonathan Haydu	Cell:		(DDIVI)		9 /25/2017
686 S. Adams Street Kansas City KS 66105	Fax:				
•	NADADA/	bridgepreservation	un aam		
info@bridgepreservation.com	www.	bridgepreservatio	on.com		
702.03.01c CURING COM	1POUND (L	IQUID MEMBR	ANE FORMING FOR CUR	RING CONCRETE)	
Vendor Name / Address			Product Name	Remarks	
Atlas Tech Products	Phone:	(702) 227-6800	Atlas Res-Cure	ASTM C309 Type 1D	approved
Ryan Quinn	Cell:	(858) 277-2100			9 /2 /2008
680 West Lake Mead Parkway	Fax:	(702) 222-0488			
Henderson NV 89015		, ,			
ryanquinn@atlasform.com	www.	atlasform.com			
ChemMasters, Inc.	Phone:	(800) 486-7866	Safe-Cure 1000 Clear	ASTM C309 Type 1D Variant On ly	approved
John Kirk	Cell:	(440) 428-2105	w/Dye		3 /11/2021
300 Edwards St.	Fax:	(440) 428-7091			
Madison OH 44057		, ,			
johnkirk@chemmasters.net	www.	chemmasters.net	t		
Dayton Superior Corporation	Phone:	(937) 866-0711	Resin Cure w/Dye J11WD	ASTM C309 Type 1D	approved
Holly Jergens	Cell:				1 /8 /2010
1125 Byers Rd.	Fax:				
Miamisburg OH 45342					
hollyjergens@daytonsuperior.com	www.	daytonsuperior.co	om		
SpecChem, LLC	Phone:	(816) 968-5600	SpecRez	Type 1D	approved
Michael Lemark	Cell:	(562) 489-9607			3 /26/2018
1511 Baltimore Ave.	Fax:				
Kansas City MO 64108					
mlemark@specchemllc.com	www.	specchem.com			
US Mix Company	Phone:	(303) 778-7227	US SPEC MaxCure Resin	ASTM C309 Type 1D	approved
Andrew Beaty	Cell:	(303) 489-1083	Clear		2 /6 /2006
112 South Santa Fe Drive	Fax:	(303) 722-8426			
Denver CO 80223					
andrew.beaty@oldcastle.com	www.	usspec.com			
W.R. Meadows	Phone:	(224) 325-1080	1100 Clear	ASTM C309 Type 1D Variant Only	approved
Chris Mader	Cell:				8 /21/2019
300 Industrial Dr.	Fax:				
Hampshire IL 60140					
dot@wrmeadows.com	www.	wrmeadows.com			
W.R. Meadows	Phone:	(224) 325-1080	1300 Clear	ASTM C309 Type 1D Variant Only	approved
Chris Mader	Cell:				8 /21/2019
300 Industrial Dr.	Fax:				
Hampshire IL 60140					
dot@wrmeadows.com	www.	wrmeadows.com			

Vendor Name / Address			TED, WAX BASE) Product Name	Remarks
Atlas Tech Products	Phone:	(702) 227-6800	Atlas Pro-Cure White	
Ryan Quinn	Cell:	(858) 277-2100		approve
680 West Lake Mead Parkway	Fax:	(702) 222-0488		9 /2 /2006
Henderson NV 89015	ı ax.	(102) 222-0400		
ryanquinn@atlasform.com	www.	atlasform.com		
ChemMasters, Inc.	Phone:	(800) 486-7866	Safe-Cure 800	approve
John Kirk	Cell:	(440) 428-2105		3 /11/2021
300 Edwards St.	Fax:	(440) 428-7091		
Madison OH 44057				
johnkirk@chemmasters.net	www.	chemmasters.net		
Crafco, Inc.	Phone:	(602) 276-0406	White Water Wax 309	approve
Kelsey Naumann	Cell:			3 /14/2022
6165 W. Detroit Street Chandler AZ 85226	Fax:			
kelsey.naumann@crafco.com	httne	://crafco.com		
Dayton Superior Corporation	Phone:	(937) 866-0711	White Wax Cure J9A	approve
Holly Jergens 1125 Byers Rd.	Cell:			8 /29/2008
Miamisburg OH 45342	Fax:			
hollyjergens@daytonsuperior.com	www.	daytonsuperior.co	om	
Euclid Chemical Company	Phone:	(800) 321-7628	Kurez Vox White	approve
Brian Lewis	Cell:	(216) 692-8305	Pigmented	8 /21/1997
19215 Redwood Road	Fax:	(216) 531-9399		
Cleveland OH 44110		,		
blewis@euclidchemical.com	www.	euclidchemical.co	om	
SpecChem, LLC	Phone:	(816) 968-5600	Atlas Pro-Cure White	approve
Michael Lemark	Cell:	(562) 489-9607		1 /22/2014
1511 Baltimore Ave Ste 600 Kansas City MO 64108	Fax:			
mlemark@specchemllc.com	www.	specchemllc.com		
SpecChem, LLC	Phone:			
Michael Lemark		` ,	PaveCure WW	approve
1511 Baltimore Ave., Suite 600	Cell:	(562) 489-9607		2 /18/2008
Kansas City KS 64108	Fax:			
mlemark@specchemllc.com	www.	specchemllc.com		
US Mix Company	Phone:	(303) 778-7227	US SPEC MaxCure Wax	approve
Andrew Beaty	Cell:	(303) 489-1083	White	7 /2 /2008
112 South Santa Fe Drive	Fax:	(303) 722-8426		1 12 12000
Denver CO 80223	, an	(000) 122 0120		
andrew.beaty@oldcastle.com	www.	usspec.com		

702.03.01d CURING COMP	OUND (V	VHITE PIGMEN	TED, WAX BASE)		
Vendor Name / Address			Product Name	Remarks	
W.R. Meadows	Phone:	(224) 325-1080	1600 White		approved
Chris Mader	Cell:				5 /2 /2019
300 Industrial Dr.	Fax:				
Hampshire IL 60140					
dot@wrmeadows.com	WWW.	wrmeadows.com			
702.03.04 CURING COMP	OUND (B	RIDGE DECK)			
Vendor Name / Address			Product Name	Remarks	
Atlas Tech Products	Phone:	(702) 227-6800	Atlas Pro-Cure AMS	Bridge Decks ASTM C309, Type 2, Class B	approved
Ryan Quinn	Cell:	(858) 277-2100			9 /2 /2008
680 West Lake Mead Parkway	Fax:	(702) 222-0488			
Henderson NV 89015		,			
ryanquinn@atlasform.com	www.	atlasform.com			
ChemMasters, Inc.	Phone:	(800) 486-7866	Certi-Vex Envio Cure		approved
John Kirk	Cell:	(440) 428-2105	White 1315		12/31/2019
300 Edwards St.	Fax:	(440) 428-7091			
Madison OH 44057		,			
johnkirk@chemmasters.net	www.	chemmasters.net	t		
SpecChem, LLC	Phone:	(816) 968-5600	Atlas Pro-Cure AMS		approved
Michael Lemark	Cell:	(562) 489-9607			1 /22/2014
1511 Baltimore Ave., Suite 600	Fax:				
Kansas City MO 64108					
mlemark@specchemllc.com	www.	specchemllc.com			
SpecChem, LLC	Phone:	(816) 968-5600	Pave Cure AMS		approved
Michael Lemark	Cell:	(562) 489-9607			5 /7 /2013
1511 Baltimore Ave., Suite 600	Fax:				
Kansas City MO 64108					
mlemark@specchemllc.com	www.	specchemllc.com			
US Mix Company	Phone:	(303) 778-7227	US SPEC AMS 3754 White	Bridge Decks ASTM C309, Type 2, Class B	approved
Andrew Beaty	Cell:	(303) 489-1083			6 /17/2008
112 South Santa Fe Drive	Fax:	(303) 722-8426			
Denver CO 80223		, ,			
andrew.beaty@oldcastle.com	www.	usspec.com			
702.03.05 POZZOLANS		_			<u> </u>
Vendor Name / Address			Product Name	Remarks	
3M	Phone:	(951) 520-4639	NP200C	Class N	approved
Gokul Venkitachalam	Cell:	(405) 245-3643			9 /17/2020
18750 Minnesota Road	Fax:	, , , =			011112020
Corona CA 92881-4313					

gvenkitachalam@mmm.com

702.03.05 POZZOLANS Vendor Name / Address			Product Name	Remarks	
Boral Resources, LLC	Phone:	(239) 565-2338	Carbon II Class F Fly Ash	Class F	
Craig Wallace	Cell:	(===)	•		approved 12/31/2019
1217 Cape Coral Pkwy E PMB 190	Fax:	(866) 449-8108			12/31/2019
Cape Coral FL 33904	ı ax.	(000) 443-0100			
cwallace@boral.com	www.	flyash.com			
Boral Resources, LLC	Phone:	(702) 547-6941	Class F Fly Ash	Class F Fly Ash Sources:	approved
Larry Bronson	Cell:	(702) 498-4797		Plant: Delta Plant, UT Plant: Bridger Plant, WY	2 /17/2010
P.O. Box 50192	Fax:	(702) 547-6941		Flant. Bridger Flant, WT	
Henderson NV 89016					
lbronson@boral.com	www.	boralflyash.com			
Boral Resources, LLC	Phone:	(239) 565-2338	Coal Creek Class F Fly Ash	Class F	approved
Craig Wallace	Cell:				4 /1 /2020
1217 Cape Coral Pkwy E PMB 190 Cape Coral FL 33904	Fax:	(866) 449-8108			
cwallace@boral.com	www.	flyash.com			
Boral Resources, LLC	Phone:	(239) 565-2338	Craig Class F Fly Ash	Class F	approved
Craig Wallace	Cell:				4 /1 /2020
1217 Cape Coral Pkwy E PMB-190 Cape Coral FL 33904	Fax:	(866) 449-8108			.,.,_0_0
cwallace@boral.com	www.	flyash.com			
Boral Resources, LLC	Phone:	(239) 565-2338	Kirkland Natural Pozzola	n Class N	approved
Craig Wallace	Cell:				9 /20/2021
1217 Cape Coral Pkwy E PMB 190	Fax:				
Cape Coral FL 33904					
cwallace@boral.com	https	://flyash.com			
Boral Resources, LLC	Phone:	(239) 565-2338	Prairie State	Class F	approved
Craig Wallace	Cell:				6 /22/2021
1217 Cape Coral Pkwy E PMB 190 Cape Coral FL 33904	Fax:	(866) 449-8108			
cwallace@boral.com	https	://flyash.com			
Charah Solutions	Phone:	(502) 631-0043	Miami Fort	Class F	
Timothy Cole	Cell:	(**=) *** ***			approved 6 /22/2021
12601 Plantside Drive	Fax:				0 /22/2021
Louisville KY 40299	ı ax.				
tcole@charah.com	www.	charah.com			
Geofortis Pozzolans, LLC	Phone:	(925) 878-1459	Geo NP Faust UT	Class N	approved
Mike Donovan	Cell:				9 /17/2020
320 Western Road, Suite #1	Fax:				
Reno NV 89506					
mdonovan@geofortis.com	www.	Geofortis.com			

702.03.05 POZZOLANS Vendor Name / Address			Product Name	Remarks	
Golden State Pozzolan	Phone:	(916) 381-4100	GSP Class N	Class N	
Ben Inkster		, ,			approve
5980 Outfall Circle	Cell:	(209) 552-5550			3 /14/2022
Sacramento CA 95828	Fax:				
ben@goldenstatecrushing.com	www.	goldenstatecrush	ing.com		
Nevada Cement Company, LLC	Phone:	(775) 575-2281	Pozzolan Class "N"	Class N	approved
Scott Murphy	Cell:	(775) 232-4508			4 /8 /2011
1290 West Main Street	Fax:	(775) 575-4387			17072011
Fernley NV 89408	1 0/1	(110) 010 1001			
smurphy@nevadacement.com	www.	nevadacement.co	om		
Salt River Materials Group - Phoenix Cement Co	Phone:	(480) 850-5757	Apache Class F Fly Ash		approved
Jeff Hearne	Cell:	(602) 321-6040			4 /16/2020
8800 East Chaparral Road, Suite 155	Fax:	(480) 850-5758			
Scottsdale AZ 85250-2606		, ,			
jhearne@srmaterials.com	www.	srmaterials.com			
Salt River Materials Group - Phoenix Cement Co	Phone:	(480) 850-5757	Bonanza Class F Fly Ash		approved
Jeff Hearne	Cell:	(602) 321-6040			9 /25/2017
8800 East Chaparral Road, Suite 155	Fax:	(480) 850-5758			
Scottsdale AZ 85250-2606		,			
jhearne@srmaterials.com	www.	srmaterials.com			
Salt River Materials Group - Phoenix Cement Co	Phone:	(480) 850-5757	Huntington Class F Fly Ash	Class F	approved
Jeff Hearne	Cell:	(602) 321-6040			3 /14/2022
8800 East Chaparral Road, Suite 155	Fax:	(480) 850-5758			
Scottsdale AZ 85250-2606		,			
jhearne@srmaterials.com	www.	srmaterials.com			
Salt River Materials Group - Phoenix Cement Co	Phone:	(480) 850-5757	Pozzolan Class F	Plant: Cholla Plant, Joseph City, AZ Plant: Four Corners Plant, Fruitland, NM Plant: Gallup Plant, Gallup, NM	approved
Jeff Hearne	Cell:	(602) 321-6040		Plant: San Juan Plant, Waterflow, NM	2 /4 /2011
8800 East Chaparral Road, Suite 155	Fax:	(480) 850-5758			
Scottsdale AZ 85250-2606 jhearne@srmaterials.com	www.	srmaterials.com			
Whitemud Resources Incorporated	Phone:	(403) 281-2215	Metakaolin	Class N. Mobile# (403) 801-4125.	
Thomas O'Neill		, ,		, ,	approved
6713 Fairmont Drive SE	Cell:	(403) 801-4125			2 /4 /2011
Calgary, Alberta, T2H 0X6 Canada	Fax:				
info@whitemudresources.com	www.	whitemudresourc	ces.com		
707.03.04 JOINT SEALER (FOR WEA	AKENED PLANE	JOINTS IN PCCP)		
Vendor Name / Address			-	Remarks	

707.03.04 JOINT SEALE	R (FOR WE	AKENED PLANE	JOINTS IN PCCP)		
Vendor Name / Address			Product Name	Remarks	
Crafco, Inc.	Phone:	(602) 276-0406	Roadsaver Silcone SL		approved
Angie Hoaglin	Cell:	(602) 418-9902			6 /20/2006
6165 W. Detroit Street	Fax:	(480) 961-0513			
Chandler AZ 85226 angie.hoaglin@crafco.com	NA/NA/NA/	.crafco.com			
DS Brown Company	Phone:	(800) 848-1730	DSB 900 SL Silicone	SL = Self Leveling	approved
Ryan Sypherd 300 East Cherry Street	Cell:	(651) 262-6308			4 /5 /2005
North Baltimore OH 45872	Fax:	(419) 257-2200			
rsypherd@dsbrown.com	WWW	.dsbrown.com			
Pecora Corporation	Phone:	(214) 723-6051	Pecora 300		approved
Glen Murphy	Cell:	(818) 519-7658			9 /15/2001
165 Wambold Road	Fax:	(215) 721-0286			3710/2001
Harleysville PA 19438		('')			
murphyg@pecora.com	WWW.	pecora.com			
Sika Corporation	Phone:	(201) 508-6865	Sikasil 728 SL		approved
Brandon McNamara 201 Polito Avenue	Cell:	(201) 508-6865			8 /5 /2005
Lyndhurst NJ 07071	Fax:				
brandon.mcnamara@us.sika.com	usa.s	ika.com			
The Dow Chemical Company	Phone:	(989) 496-3833	DOWSIL 890-SL Silicone		
Jason Sika	Cell:	(303) 880-9614	Sealant		approved
12081 West Alameda Parkway #421	Fax:	(303) 000-3014			3 /20/1997
Lakewood CO 80228	ı ax.				
jason.sika@dow.com	WWW	.dow.com			
Tremco CPG, Inc.	Phone:	(866) 209-2404	Spectrem 900 SL Formula		approved
Technical Services	Cell:	(216) 292-5000	974831 w/ 333 Cartridge	S	5 /31/2002
3735 Green Road Beachwood OH 44122	Fax:	(216) 766-5535			
techresources@tremcoinc.com	14/14/14/	tremcosealants.c	rom		
			JOHN		
714.03.01b COATING SY Vendor Name / Address	STEMS FOR	BRIDGES	Product Name	Remarks	
		(2.1.) 2.1.1.12			
Carboline Company	Phone:	(314) 644-1000	Use the System in Remarks	Shop Coat: Carbozinc 11, Part A: Base Part B: Zinc Filler.1st Field Coat: Carboguard 893 Cycloaliphatic	approved
Agatha McFarland 2150 Schuetz Road	Cell:	(770) 846-1318		Amine Epoxy-Part A: Resin Part B: Catalyst. Top Coat: Carbothane 134 HS Aliphatic Acrylic	12/30/1998
Maryland Heights MO 63146	Fax:	(314) 587-2693		Polyurethane-Part A: Resin Part B: Urethane Converter 811	
amcfarland@carboline.com	www	.carboline.com			
PPG Protective & Marine Coatings	Phone:	(714) 337-1953	Use the System in	Shop Coat: Dimetcote 9 Inorganic Zinc, Part A: Base	approved
Tod Savage	Cell:	(619) 633-8406	Remarks	Part B: Zinc Dust 1st Field Coat: Amercoat® 385 Multi-Purpose	5 /21/2008
6359 Rancho Mission Rd #2	Fax:	, , , , , , , ,		Epoxy - PartA: Resin Part B: Cure Top Coat: Amercoat 450 H Aliphatic Polyurethane -	0 /2 1/2000
San Diego CA 92108				Part A: Resin Part B: Cure	
nyemiller@msn.com	WWW	.ppgpmc.com			

714.03.01b COATING SYS	STEMS FOR	BRIDGES			
Vendor Name / Address			Product Name	Remarks	
Sherwin Williams Company	Phone:	(216) 566-1733	Use the System in	Shop Coat: Zinc Clad II, Part E: B69V3 Part F: B69D11	approve
Paul Trautman	Cell:	(210) 861-2286	Remarks	1st Field Coat: Recoatable Epoxy Primer - Part G: B67R5 Part H: B67V5	12/30/1998
101 Prospect Avenue NW	Fax:	(216) 830-7721		Top Coat: Sherthane® 2K Urethane - Part A: B65- 150 Series Part B: B65V150	
Cleveland OH 44115	140404/	sherwin-williams.	oom	100 Genes 1 art b. DOOV 100	
paul.trautmann@sherwin.com			COIII		
716.03.01a REFLECTIVE S	SHEETING (TYPE IV)			
Vendor Name / Address			Product Name	Remarks	
3M Transportation Safety Division	Phone:	(800) 553-1380	3910 FL DG	Type IV	approved
Eric Dornak	Cell:	(702) 743-0012		for work zone drums and delineators	8 /16/2000
PO Box 231393 Las Vegas NV 89105	Fax:	(651) 732-8435			
ejdornak@mmm.com	\A/\A/\A/	3M.com/tcm			
		·	2044 FL V DC	Tune N/	
3M Transportation Safety Division Eric Dornak	Phone:	(800) 553-1380	3911 FL Y DG	Type IV	approved
PO Box 231393	Cell:	(702) 743-0012		for work zone drums and delineators	8 /16/2000
Las Vegas NV 89105	Fax:	(651) 732-8435			
ejdornak@mmm.com	www.	3M.com/tcm			
3M Transportation Safety Division	Phone:	(800) 553-1380	3914 FL DG	Type IV	approved
Eric Dornak	Cell:	(702) 743-0012		for work zone drums and delineators	8 /16/2000
PO Box 231393	Fax:	(651) 732-8435			0710/2000
Las Vegas NV 89105		(***) **= ****			
ejdornak@mmm.com	www.	3M.com/tcm			
3M Transportation Safety Division	Phone:	(800) 553-1380	3924S	Type IV	approved
Eric Dornak	Cell:	(702) 743-0012		for Barricades ONLY and Permanent Traffic	12/1 /2004
PO Box 231393 Las Vegas NV 89105	Fax:	(651) 732-8435			
ejdornak@mmm.com	\\/\\/\\/	3M.com/tcm			
			2020	Tune N/	
3M Transportation Safety Division Eric Dornak	Phone:	(800) 553-1380	3930	Type IV	approved
PO Box 231393	Cell:	(702) 743-0012		for Barricades ONLY and Permanent Traffic	12/1 /2004
Las Vegas NV 89105	Fax:	(651) 732-8435			
ejdornak@mmm.com	www.	3M.com/tcm			
Avery Dennison Corporation	Phone:	(847) 627-3111	T6500 P HI	Type IV	
Nipa Joshi	Cell:	(773) 255-3739		for temporary traffic control devices, delineators and	7 /10/2001
7542 North Natchez Avenue	Fax:	(847) 588-7925		permanent signs ONLY	7 / 10/2001
Niles IL 60714	ı un.	(011) 000-1020			
nipa.joshi@averydennison.com	www.	reflectives.averyd	lennison.com		
Avery Dennison Corporation	Phone:	(847) 627-3111	W6000 P	Type IV	approved
Nipa Joshi	Cell:	(773) 255-3739		for temporary traffic control devices, delineators, and work zone barricade ONLY	7 /10/2001
7542 North Natchez Avenue	Fax:	(847) 588-7925		WOLK ZOITE DATTICAGE ONLT	
Niles IL 60714			launiaan .		
nipa.joshi@averydennison.com	www.	reflectives.averyd	iennison.com		

Vendor Name / Address			Product Name	Remarks	
Avery Dennison Corporation	Phone:	(847) 627-3111	W7514 F	Type IV	approve
Nipa Joshi	Cell:	(773) 255-3739		for temporary traffic control devices, delineators, and	7 /10/2001
7542 North Natchez Avenue	Fax:	(847) 588-7925		work zone signs ONLY	. ,
Niles IL 60714		(0.1.) 000 1020			
nipa.joshi@averydennison.com	www.	reflectives.averyd	lennison.com		
Avery Dennison Corporation	Phone:	(847) 627-3111	WR-7100 White R	Type IV	approved
Nipa Joshi	Cell:	(773) 255-3739		F= Fluorescent; R= Reboundable	3 /31/2011
7542 North Natchez Avenue	Fax:	(847) 588-7925			
Niles IL 60714		,			
nipa.joshi@averydennison.com	www.	reflectives.averyd	lennison.com		
Avery Dennison Corporation	Phone:	(847) 627-3111	WR-7114 Orange FR	Type IV	approved
Nipa Joshi	Cell:	(773) 255-3739		F= Fluorescent; R= Reboundable	3 /31/2011
7542 North Natchez Avenue	Fax:	(847) 588-7925			
Niles IL 60714					
nipa.joshi@averydennison.com	WWW.	reflectives.averyd	lennison.com		
Avery Dennison Reflective Solutions	Phone:	(847) 627-3111	Avery Dennison WC-4100		approved
Nipa Joshi	Cell:	(773) 255-3739	Cone Collar Sheeting		6 /11/2020
7542 North Natchez Ave. Niles IL 60174	Fax:	(847) 588-7925			
nipa.joshi@averydennison.com	www.	reflectives.averyd	lennison.com		
Nippon Carbide Industries (USA), Inc.	Phone:	(800) 821-4264	Nikkalite CRG 94000		approved
Andy Kato	Cell:	(562) 777-1810			6 /11/2020
13856 Bettencourt St.	Fax:	(562) 777-1811			
Cerritos CA 90703					
akato@nikkalite.com	www.	nikkalite.com			
ORAFOL Americas, Inc.	Phone:	(860) 676-7181	ORALITE 5900 High	Type IV	approved
Chris Gaudette	Cell:		Intensity Prismatic All Colors		2 /5 /2013
120 Darling Drive	Fax:	(860) 676-7199			
Avon CT 06001 chris.gaudette@orafol.com	www.	orafol.com			
ORAFOL Americas, Inc.	Phone:	(860) 676-7181	ORALITE 5900 White and	Type IV	
Chris Gaudette	Cell:	(000) 010-1101	Yellow Intensity Prismatic	**	approved
120 Darling Drive		(000) 070 7400			2 /5 /2013
Avon CT 06001	Fax:	(860) 676-7199			
chris.gaudette@orafol.com	www.	orafol.com			
ORAFOL Americas, Inc.	Phone:	(860) 676-7181	ORALITE 5934 Super		approved
Chris Gaudette	Cell:	. ,	Bright Reboundable		9 /17/2020
120 Darling Drive	Fax:	(860) 676-7199	Sheeting		511112020
Avon CT 06001	ı ax.	(000) 010-1109			

716.03.01a REFLEC	TIVE SHEETING (TYPE IV)			
Vendor Name / Address			Product Name	Remarks	
ORAFOL Americas, Inc.	Phone:	(860) 676-7181	ORALITE Resilience	Type IV	approved
Chris Gaudette	Cell:		Channelizer Tape	for use in construction work zones on drums, cones, tubes, posts, and vertical panels	4 /6 /2011
120 Darling Drive Avon CT 060	Fax:	(860) 676-7199		tubes, posts, and ventical panels	
chris.gaudette@orafol.com	www.	orafol.com			
716.03.01b REFLEC	TIVE SHEETING (ΓΥΡΕ V)			
Vendor Name / Address			Product Name	Remarks	
ORAFOL Americas, Inc.	Phone:	(860) 676-7181	ORALITE AP 1000	Type V	approved
Chris Gaudette	Cell:			For use in work zones on barrier and guardrail	4 /8 /1999
120 Darling Drive Avon CT 060	Fax:	(860) 676-7199		delineation and roadside delineation posts.	
chris.gaudette@orafol.com	www.	orafol.com			
ORAFOL Americas, Inc.	Phone:	(860) 676-7181	ORALITE AR 1000	Type V	approved
Chris Gaudette	Cell:			For use in work zones on barrier and guardrail	4 /8 /1999
120 Darling Drive	Fax:	(860) 676-7199		delineation and roadside delineation posts.	
Avon CT 060		,			
chris.gaudette@orafol.com	www.	orafol.com			
	TIVE SHEETING (ΓΥΡΕ VI)			
Vendor Name / Address			Product Name	Remarks	
3M Transportation Safety Division	on Phone:	(800) 553-1380	3340 Cone	Type VI	approved
		(700) 740 0040		for traffic PVC cones ONLY	0.14010000
Eric Dornak	Cell:	(702) 743-0012		for traffic PVC cories ONLY	8 /16/2000
PO Box 231393	Fax:	(702) 743-0012 (651) 732-8435		for traffic PVC cories ONL f	8 /16/2000
PO Box 231393 Las Vegas NV 89	Fax:	(651) 732-8435		for traffic PVC cones ONL f	8 /16/2000
PO Box 231393 Las Vegas NV 89 ² ejdornak@mmm.com	Fax: www.	(651) 732-8435 3M.com/tcm	DC 24* Dall Un		8 / 16/2000
PO Box 231393 Las Vegas NV 892 ejdornak@mmm.com 3M Transportation Safety Division	Fax: www. on Phone:	(651) 732-8435 3M.com/tcm (800) 553-1380	RS-24* Roll-Up	Type VI	approved
PO Box 231393 Las Vegas NV 897 ejdornak@mmm.com 3M Transportation Safety Division Eric Dornak	Fax: www. on Phone: Cell:	(651) 732-8435 3M.com/tcm (800) 553-1380 (702) 743-0012	RS-24* Roll-Up	Type VI	
PO Box 231393 Las Vegas NV 892 ejdornak@mmm.com 3M Transportation Safety Division	Fax: www. on Phone: Cell: Fax:	(651) 732-8435 3M.com/tcm (800) 553-1380	RS-24* Roll-Up	Type VI for Barricades ONLY and Permanent Traffic; *Roll-up	approved
PO Box 231393 Las Vegas NV 897 ejdornak@mmm.com 3M Transportation Safety Division Eric Dornak PO Box 231393	Fax: www. on Phone: Cell: Fax:	(651) 732-8435 3M.com/tcm (800) 553-1380 (702) 743-0012	RS-24* Roll-Up	Type VI for Barricades ONLY and Permanent Traffic; *Roll-up	approved
PO Box 231393 Las Vegas NV 897 ejdornak@mmm.com 3M Transportation Safety Division Eric Dornak PO Box 231393 Las Vegas NV 897	on Phone: Cell: Fax: www.	(651) 732-8435 3M.com/tcm (800) 553-1380 (702) 743-0012 (651) 732-8435	RS-24* Roll-Up Avery Dennison	Type VI for Barricades ONLY and Permanent Traffic; *Roll-up	approved 8 /16/2000
PO Box 231393 Las Vegas NV 892 ejdornak@mmm.com 3M Transportation Safety Division Eric Dornak PO Box 231393 Las Vegas NV 892 ejdornak@mmm.com	on Phone: Cell: Fax: www.	(651) 732-8435 3M.com/tcm (800) 553-1380 (702) 743-0012 (651) 732-8435 3M.com/tcm	Avery Dennison OmniBrite WU-7000 Roll-	Type VI for Barricades ONLY and Permanent Traffic; *Roll-up	approved
PO Box 231393 Las Vegas NV 897 ejdornak@mmm.com 3M Transportation Safety Division Eric Dornak PO Box 231393 Las Vegas NV 897 ejdornak@mmm.com Avery Dennison Reflective Solut Nipa Joshi 7542 North Natchez Ave.	rax: www. Phone: Cell: Fax: www. 105 Cell: Fax: Cell: Fax:	(651) 732-8435 3M.com/tcm (800) 553-1380 (702) 743-0012 (651) 732-8435 3M.com/tcm (847) 627-3111 (773) 255-3739	Avery Dennison	Type VI for Barricades ONLY and Permanent Traffic; *Roll-up	approved 8 /16/2000
PO Box 231393 Las Vegas NV 893 ejdornak@mmm.com 3M Transportation Safety Division Eric Dornak PO Box 231393 Las Vegas NV 893 ejdornak@mmm.com Avery Dennison Reflective Solut Nipa Joshi 7542 North Natchez Ave. Niles IL 607	Fax: www. on Phone: Cell: Fax: www. tions Phone: Cell: Fax:	(651) 732-8435 3M.com/tcm (800) 553-1380 (702) 743-0012 (651) 732-8435 3M.com/tcm (847) 627-3111 (773) 255-3739 (847) 588-7925	Avery Dennison OmniBrite WU-7000 Roll- Up Series	Type VI for Barricades ONLY and Permanent Traffic; *Roll-up	approved
PO Box 231393 Las Vegas NV 897 ejdornak@mmm.com 3M Transportation Safety Division Eric Dornak PO Box 231393 Las Vegas NV 897 ejdornak@mmm.com Avery Dennison Reflective Solut Nipa Joshi 7542 North Natchez Ave.	Fax: www. on Phone: Cell: Fax: www. tions Phone: Cell: Fax:	(651) 732-8435 3M.com/tcm (800) 553-1380 (702) 743-0012 (651) 732-8435 3M.com/tcm (847) 627-3111 (773) 255-3739	Avery Dennison OmniBrite WU-7000 Roll- Up Series	Type VI for Barricades ONLY and Permanent Traffic; *Roll-up	approved
PO Box 231393 Las Vegas NV 893 ejdornak@mmm.com 3M Transportation Safety Division Eric Dornak PO Box 231393 Las Vegas NV 893 ejdornak@mmm.com Avery Dennison Reflective Solut Nipa Joshi 7542 North Natchez Ave. Niles IL 607 nipa.joshi@averydennison.com ORAFOL Americas, Inc.	Fax: www. on Phone: Cell: Fax: www. tions Phone: Cell: Fax:	(651) 732-8435 3M.com/tcm (800) 553-1380 (702) 743-0012 (651) 732-8435 3M.com/tcm (847) 627-3111 (773) 255-3739 (847) 588-7925	Avery Dennison OmniBrite WU-7000 Roll- Up Series Jennison.com ORALITE 5934 Super	Type VI for Barricades ONLY and Permanent Traffic; *Roll-up	approved
PO Box 231393 Las Vegas NV 894 ejdornak@mmm.com 3M Transportation Safety Division Eric Dornak PO Box 231393 Las Vegas NV 894 ejdornak@mmm.com Avery Dennison Reflective Solut Nipa Joshi 7542 North Natchez Ave. Niles IL 607 nipa.joshi@averydennison.com ORAFOL Americas, Inc. Chris Gaudette	Fax: www. on Phone: Cell: Fax: www. tions Phone: Cell: Fax: www.	(651) 732-8435 3M.com/tcm (800) 553-1380 (702) 743-0012 (651) 732-8435 3M.com/tcm (847) 627-3111 (773) 255-3739 (847) 588-7925 reflectives.averyd	Avery Dennison OmniBrite WU-7000 Roll- Up Series	Type VI for Barricades ONLY and Permanent Traffic; *Roll-up	approved 8 /16/2000 approved 6 /11/2020
PO Box 231393 Las Vegas NV 893 ejdornak@mmm.com 3M Transportation Safety Division Eric Dornak PO Box 231393 Las Vegas NV 893 ejdornak@mmm.com Avery Dennison Reflective Solut Nipa Joshi 7542 North Natchez Ave. Niles IL 607 nipa.joshi@averydennison.com ORAFOL Americas, Inc. Chris Gaudette 120 Darling Drive	Fax: www. on Phone: Cell: Fax: tions Phone: Cell: Fax: www. Phone: Cell: Fax: Fax:	(651) 732-8435 3M.com/tcm (800) 553-1380 (702) 743-0012 (651) 732-8435 3M.com/tcm (847) 627-3111 (773) 255-3739 (847) 588-7925 reflectives.averyd	Avery Dennison OmniBrite WU-7000 Roll- Up Series lennison.com ORALITE 5934 Super Bright Reboundable	Type VI for Barricades ONLY and Permanent Traffic; *Roll-up	approved 8 /16/2000 approved 6 /11/2020
PO Box 231393 Las Vegas NV 894 ejdornak@mmm.com 3M Transportation Safety Division Eric Dornak PO Box 231393 Las Vegas NV 894 ejdornak@mmm.com Avery Dennison Reflective Solut Nipa Joshi 7542 North Natchez Ave. Niles IL 607 nipa.joshi@averydennison.com ORAFOL Americas, Inc. Chris Gaudette	Fax: www. on Phone: Cell: Fax: tions Phone: Cell: Fax: www. Phone: Cell: Fax: www.	(651) 732-8435 3M.com/tcm (800) 553-1380 (702) 743-0012 (651) 732-8435 3M.com/tcm (847) 627-3111 (773) 255-3739 (847) 588-7925 reflectives.averyd	Avery Dennison OmniBrite WU-7000 Roll- Up Series lennison.com ORALITE 5934 Super Bright Reboundable	Type VI for Barricades ONLY and Permanent Traffic; *Roll-up	approved 8 /16/2000 approved 6 /11/2020

Vendor Name / Address			Product Name	Remarks	
ORAFOL Americas, Inc.	Phone:	(860) 676-7181	ORALITE Marathon Roll-	Type VI	approve
Chris Gaudette	Cell:		Up	for use in emergency traffic control construction work	4 /8 /1999
120 Darling Drive	Fax:	(860) 676-7199		zones and utility work areas	.,.,.
Avon CT 06001		, ,			
chris.gaudette@orafol.com	www.	orafol.com			
ORAFOL Americas, Inc.	Phone:	(860) 676-7181	ORALITE Super Bright Roll	- Type VI	approved
Chris Gaudette	Cell:		Up	for use in emergency traffic control construction work zones and utility work areas	4 /8 /1999
120 Darling Drive Avon CT 06001	Fax:	(860) 676-7199			
Avon CT 06001 chris.gaudette@orafol.com	www.	orafol.com			
ORAFOL Americas, Inc.	Phone:	(860) 676-7181	Reflective Flag*	Type VI	approved
Chris Gaudette	Cell:			*for flagger poles ONLY	4 /6 /2011
120 Darling Drive	Fax:	(860) 676-7199			
Avon CT 06001 chris.gaudette@orafol.com	www.	orafol.com			
716.03.01d REFLECTIVE S	HEETING (TYPE IX)			
Vendor Name / Address	(,	Product Name	Remarks	
3M Transportation Safety Division	Phone:	(800) 553-1380	3990 VIP DG	Type IX	approved
Eric Dornak	Cell:	(702) 743-0012		DG=Diamond Grade	9 /10/2010
PO Box 231393	Fax:	(651) 732-8435			
Las Vegas NV 89105	110101	3M.com/tcm			
ejdornak@mmm.com			01/70700	Tune IV	
Avery Dennison Corporation	Phone:	(847) 627-3111	OV T9500	Type IX	approved
Nipa Joshi 7542 North Natchez Avenue	Cell:	(773) 255-3739		OV=OmniView	7 /10/2001
Niles IL 60714	Fax:	(847) 288-7925			
nipa.joshi@averydennison.com	www.	reflectives.averyd	lennison.com		
Avery Dennison Corporation	Phone:	(847) 627-3111	OV T9511	Type IX	approved
Nipa Joshi	Cell:	(773) 255-3739		OV=OmniView, Fluorescent Yellow	7 /10/2001
7542 North Natchez Avenue	Fax:	(847) 588-7925			7 / 10/2001
Niles IL 60714		(***)******			
nipa.joshi@averydennison.com	www.	reflectives.averyd	lennison.com		
Avery Dennison Corporation	Phone:	(847) 627-3111	OV T9513	Type IX	approved
Nipa Joshi	Cell:	(773) 255-3739		OV=OmniView, Fluorescent Yellow Green	7 /10/2001
7542 North Natchez Avenue Niles IL 60714	Fax:	(847) 588-7925			
nipa.joshi@averydennison.com	www.	reflectives.averyo	lennison.com		
Avery Dennison Corporation	Phone:	(847) 627-3111		Type IX	approved
Nipa Joshi	Cell:	(773) 255-3739		OV=OmniView, Fluorescent Orange	7 /10/2001
7542 North Natchez Avenue	Fax:	(847) 588-7925			1 11012001
Niles IL 60714	i diti	(3) 500 1020			
nipa.joshi@averydennison.com	www.	reflectives.averyd	lennison.com		

716.03.01d REFLECTIVE S	HEETING (ГҮРЕ ІХ)			
Vendor Name / Address			Product Name	Remarks	
ORAFOL Americas, Inc.	Phone:	(860) 676-7181	ORALITE 5930 Fluorescen	t Type IX	approve
Chris Gaudette	Cell:		Orange Work Zone Rigid		2 /5 /2013
120 Darling Drive	Fax:	(860) 676-7199			
Avon CT 06001					
chris.gaudette@orafol.com	www.	orafol.com			
716.03.01e REFLECTIVE S	HEETING (1	TYPE XI)			
Vendor Name / Address			Product Name	Remarks	
3M Transportation Safety Division	Phone:	(800) 553-1380	4000 DG3	Type XI	approved
Eric Dornak	Cell:	(702) 743-0012		B=Barricade; WZ=Work Zones	8 /16/2000
PO Box 231393	Fax:	(651) 732-8435			
Las Vegas NV 89105		0.14			
ejdornak@mmm.com	www.	3M.com/tcm			
3M Transportation Safety Division	Phone:	(800) 553-1380	4080 DG3 WZ	Type XI	approved
Eric Dornak	Cell:	(702) 743-0012		B=Barricade; WZ=Work Zones	8 /16/2000
PO Box 231393 Las Vegas NV 89105	Fax:	(651) 732-8435			
ejdornak@mmm.com	\W\\\\\	3M.com/tcm			
			444.000.0	Tune VI	
3M Transportation Safety Division Eric Dornak	Phone:	(800) 553-1380	444 DG3 B	Type XI	approved
PO Box 231393	Cell:	(702) 743-0012		B=Barricade; WZ=Work Zones	8 /16/2000
Las Vegas NV 89105	Fax:	(651) 732-8435			
ejdornak@mmm.com	www.	3M.com/tcm			
Avery Dennison Corporation	Phone:	(847) 627-3111	OC T11500	Type XI	approved
Nipa Joshi	Cell:	(773) 255-3739		OC=OmniCube	7 /29/2010
7542 North Natchez Avenue	Fax:	(847) 588-7925			1 72072010
Niles IL 60714		() ,			
nipa.joshi@averydennison.com	www.	reflectives.averyd	lennison.com		
Avery Dennison Corporation	Phone:	(847) 627-3111	OC T11511	Type XI	approved
Nipa Joshi	Cell:	(773) 255-3739		OC=OmniCube, Fluorescent Yellow	7 /29/2010
7542 North Natchez Avenue	Fax:	(847) 588-7925			
Niles IL 60714 nipa.joshi@averydennison.com	M0404/	reflectives.averyd	donnisan aam		
Avery Dennison Corporation	Phone:	(847) 627-3111	OC T11513	Type XI	approved
Nipa Joshi	Cell:	(773) 255-3739		OC=OmniCube, Fluorescent Yellow Green	7 /29/2010
7542 North Natchez Avenue Niles IL 60714	Fax:	(847) 588-7925			
nipa.joshi@averydennison.com	www.	reflectives.averyd	lennison.com		
Avery Dennison Corporation	Phone:	(847) 627-3111	OC T11514	Type XI	approved
Nipa Joshi	Cell:	(773) 255-3739		OC=OmniCube, Fluorescent Orange	7 /29/2010
7542 North Natchez Avenue	Fax:	(847) 588-7925		-	1 12312010
Niles IL 60714	ı ax.	(071) 000-1320			
nipa.joshi@averydennison.com	www.	reflectives.averyd	lennison.com		

		Product Name	Pomarks	
		Product Name		
Phone:	(800) 892-1880	CRACKBOND 2100 MV	Type II; Grade 2; Class B and C	approved
Cell:	(954) 782-2221			6 /11/2020
Fax:	(954) 782-2499			
www	atcepoxy.com			
Phone:	(800) 892-1880	CRACKBOND LR-321LPL	Type I, II, IV and V; Grade I; Class C	approved
Cell:	(954) 782-2221			6 /11/2020
Fax:	(954) 782-2499			
www	atcepoxy.com			
Phone:	(754) 399-1684	ULTRABOND 1	Type I, II, IV and V; Grade 3; Class A, B and C	approved
Cell:	(954) 782-2221			11/21/2005
Fax:	(800) 362-3320			
www	atcepoxy.com			
Phone:	(800) 892-1880	ULTRABOND 1300	Type I, II, IV and V; Grade 3; Class B and C	approved
Cell:	(954) 782-2221			11/21/2005
Fax:	(954) 782-2499			1 1/2 1/2000
www	atcepoxy.com			
Phone:	(800) 892-1880	ULTRABOND HS-1CC	Type II, IV and V; Grade 3; Class A, B and C	approved
Cell:	(954) 782-2221			3 /26/2018
Fax:	(954) 782-2499			
www	atcepoxy.com			
Phone:	(800) 892-1880	ULTRABOND HS-200	Type I, II, IV and V; Grade 3; Class A, B and C	approved
Cell:	(954) 782-2221			11/21/2005
Fax:	(954) 782-2499			
www	atcepoxy.com			
Phone:	(937) 866-0711	ProAnchor Elite	Type I, II, IV and V; Grade 3: Class A and B	approved
Cell:				3 /11/2021
Fax:				
www.	daytonsuperior.co	om		
Phone:	(937) 866-0711	Sure Anchor I J-51	Type I, II, IV and V; Grade 3; Class B and C	approved
Cell:				1 /14/2003
Fax:				
	Cell: Fax: www. Phone: Cell: Fax: www. Cell:	Cell: (954) 782-2221 Fax: (954) 782-2499 www.atcepoxy.com Phone: (800) 892-1880 Cell: (954) 782-2221 Fax: (954) 782-2499 www.atcepoxy.com Phone: (754) 399-1684 Cell: (954) 782-2221 Fax: (800) 362-3320 www.atcepoxy.com Phone: (800) 892-1880 Cell: (954) 782-2221 Fax: (954) 782-2221 Fax: (954) 782-2221 Fax: (954) 782-2499 www.atcepoxy.com Phone: (800) 892-1880 Cell: (954) 782-2221 Fax: (954) 782-2221 Fax: (954) 782-2221 Fax: (954) 782-2499 www.atcepoxy.com Phone: (800) 892-1880 Cell: (954) 782-2499 www.atcepoxy.com Phone: (954) 782-2499 www.atcepoxy.com Phone: (954) 782-2499 www.atcepoxy.com Phone: (954) 782-211 Fax: (954) 782-2499 www.atcepoxy.com Phone: (937) 866-0711 Cell: Fax: www.daytonsuperior.com	Cell: (954) 782-2221 Fax: (954) 782-2299 www.atcepoxy.com Phone: (800) 892-1880	Phone: (800) 892-1880

728.03.02			ADHESIVE	FOR BONDING			
Vendor Name / A	Addre	255			Product Name	Remarks	
Dayton Superior Corp	ooratio	n	Phone:	(937) 866-0711	Sure Bond J58	Type II; Grade 2; Class B and C	approved
Holly Jergens			Cell:				6 /22/2021
1125 Byers Road Miamisburg	ОН	45342	Fax:				
hollyjergens@daytons			www.	daytonsuperior.co	om		
DEWALT			Phone:	(800) 524-3244	DEWALT PE1000+	Type I, II, IV and V; Grade 3; Class B and C	approved
Robert Antoinette			Cell:				12/1 /2016
2 Powers Lane		10-00	Fax:	(914) 576-6483			
	NY 	10509					
robert.antoinette@sb	odinc.	com	ancho	ors.dewalt.com			
DEWALT			Phone:	(800) 524-3244	DEWALT Pure 110+	Type I, II, IV and V; Grade 3; Class B and C	approved
Robert Antoinette 2 Powers Lane			Cell:				12/1 /2016
	NY	10509	Fax:	(914) 576-6483			
robert.antoinette@sb	odinc.	com	ancho	ors.dewalt.com			
DEWALT			Phone:	(800) 524-3244	DEWALT Pure50+	Type I, II, IV and V; Grade 3; Class B and C	approved
Robert Antoinette			Cell:				12/1 /2016
2 Powers Lane Brewster	NY	10509	Fax:	(914) 576-6483			
robert.antoinette@sb	odinc.	com	ancho	ors.dewalt.com			
E-Chem, LLC			Phone:	(505) 217-2121	EP-GEL FAST	Type I, II, IV and V; Grade 3; Class B and C	approved
Renee Thomas	_		Cell:	(954) 789-4764			8 /30/2017
4102 El Rey Road SE Albuquerque	= NM	87105	Fax:	(505) 217-3721			
rthomas@atcepoxy.c		07103	www.	e-chem.net			
E-Chem, LLC			Phone:	(505) 217-2121	EP-MV	ASTM C881 Type I and II; Grade 2; Class B and C	
Renee Thomas			Cell:	(954) 789-4764		,	approved
4102 El Rey Road SE	Ξ		Fax:	(334) 103-4104			7 /22/2019
Albuquerque	NM	87105	T GA.				
rthomas@atcepoxy.c	om		www.	e-chem.net			
Euclid Chemical Com	npany		Phone:	(800) 321-7628	Dural 452 Gel	Type I, II, IV and V; Grade 3; Class C.	approved
Brian Lewis			Cell:	(216) 692-8305			9 /20/2021
19215 Redwood Road		44440	Fax:	(216) 531-9399			
Cleveland blewis@euclidchemic	OH	44110	14/14/14/	euclidchemical.co	am.		
						Type I and IV; Grade 1; Class C.	
Euclid Chemical Com Brian Lewis	ıpany		Phone:	(800) 321-7628	Dural 452 LV	rype ranu iv, Grade i, Glass C.	approved
19215 Redwood Roa	d		Cell:	(216) 692-8305			9 /20/2021
	ОН	44110	Fax:	(216) 531-9399			
blewis@euclidchemic		~	14/14/14/	euclidchemical.co	nm		

Vendor Name / Address			Product Name	Remarks	
Euclid Chemical Company	Phone:	(800) 321-7628	Dural 452 MV	Type I, II, IV and V; Grade 2; Class C	approved
Brian Lewis	Cell:	(216) 692-8305			11/29/2012
19215 Redwood Road	Fax:	(216) 531-9399			,_0,_0
Cleveland OH 44110		,			
blewis@euclidchemical.com	www.	euclidchemical.co	om		
Euclid Chemical Company	Phone:	(800) 321-7628	Dural Fast Set Gel	Type I and IV; Grade 3; Class C.	approved
Brian Lewis	Cell:	(216) 692-8305			9 /20/2021
19215 Redwood Road	Fax:	(216) 531-9399			
Cleveland OH 44110 blewis@euclidchemical.com	\\\\\\\\\\\\\\\\\\\\\\\\\\\\\\\\\\\\\\	euclidchemical.co	am.		
				T	
Hilti, Inc.	Phone:	(877) 749-6337	HIT-RE 10	Type I, II, IV and V; Grade 3; Class A, B and C	approved
Lisa Barkand 7250 Dallas Parkway, Suite 1000	Cell:				9 /24/2018
Plano TX 75024	Fax:				
lisa.barkand@hilti.com	www.	hilti.com			
Hilti, Inc.	Phone:	(972) 403-5948	HIT-RE 100	Type I, II, IV and V; Grade 3; Class A, B and C	200000
Peter Anderson	Cell:	(0.2) .00 00 .0			approved
7250 Dallas Parkway, Suite 1000	Fax:	(800) 879-7000			12/1//2010
Plano TX 75024	ı ax.	(000) 013-1000			
us-sales@hilti.com	www.	us.hilti.com			
Hilti, Inc.	Phone:	(972) 403-5948	HIT-RE 500v3	Type I, II, IV, and V; Grade 3; Class A, B, and C	approved
Peter Anderson	Cell:				9 /25/2017
7250 Dallas Parkway, Suite 1000	Fax:				
Plano TX 75024					
peter.anderson@hilti.com	www.	us.hilti.com			
ITW Commercial Construction North America	Phone:	(224) 307-9287	Red Head C6+	Type I, II, IV and V; Grade 3; Class B and C. Alt. company email is Adhesive-Anchors@itwccna.com	approved
Christopher Nelli	Colle				
155 Harlem Ave.	Cell:				9 /24/2018
Glenview IL 60025	Fax:				
Adhesive-Anchors@itwccna.com	www.	itwredhead.com			
ITW Commercial Construction North America	Phone:	(224) 307-9287	Red Head G5+	Type I, II, IV and V; Grade 3; Class B and C. Alt. company email is Adhesive-Anchors@itwccna.com	approved
Christopher Nelli	Cell:				9 /25/2017
155 Harlem Ave.	Fax:				
Glenview IL 60025					
Adhesive-Anchors@itwccna.com	www.	itwredhead.com			
MAPEI Corporation	Phone:	(954) 246-8520	Planibond AE	Type I, II, IV and V; Grade 3; Class B and C	approved
	Cell:	(954) 637-5121			8 /3 /2011
Bruce Haller	Cell.	(001) 001 0121			
Bruce Haller 1144 East Newport Center Drive Deerfield Beach FL 33442	Fax:	(954) 246-8825			

728.03.02 EPOXY RESI Vendor Name / Address	IN ADIILSIVE	FOR BONDING		Remarks	
MasterSpec Materials, LLC	Phone:	(702) 997-8838	RiteBond	Type I, II, IV and V; Grade 2; Class B and C	annrovo
Luisa Flores	Cell:	(505) 974-0421			approved 9 /24/2018
806 Buchanan Blvd, Ste 115-294	Fax:	(000) 07 1 0 121			3 /24/2010
Boulder City NV 89005	ı ax.				
info@masterspecmaterials.com	www.	masterspecmate	rials.com		
MiTek USA, Inc.	Phone:	(952) 898-8630	CIA-GEL 6000-GP	Type I, II, IV and V; Grade 3; Class A, B and C	approved
Tom Curry	Cell:				3 /25/2016
14305 Southcross Drive, Suite 200 Burnsville MN 55306	Fax:	(952) 898-8605			
tcurry@mii.com	mitek	(-us.com			
MiTek USA, Inc.	Phone:	(952) 898-8630	CIA-GEL 7000 Adhesive	Type I and IV; Grade 3; Class B, C and D	approved
Tom Curry	Cell:				8 /9 /2000
14305 Southcross Drive Suite 200 Burnsville MN 55306	Fax:	(952) 898-8605			
tcurry@mii.com	mitek	(-us.com			
MKT Fastening, LLC	Phone:	(501) 676-2222	Liquid Roc 500+	Type IV; Grade 3; Class B and C	approved
Louis Peyron	Cell:	, ,			9 /25/2017
1 Gunnebo Drive Lonoke AR 72086	Fax:	(501) 676-7266			3 123/2011
louis@mktfastening.com	www.	mktfastening.con	n		
Pecora Corporation	Phone:	(214) 723-6051	Dynapoxy Low Mod Epoxy	Type III; Grade 2; Class B and C	approved
Glen Murphy	Cell:	(818) 519-7658			6 /7 /2010
165 Wambold Road	Fax:	(215) 721-0286			
Harleysville PA 19438		,			
murphyg@pecora.com	www.	pecora.com			
Sika Corporation	Phone:	(201) 508-6865	Sika AnchorFix 3001	ASTM C881 Type IV; Grade 3; Class C. Automatic proportioning, mixing, and dispensing equipment	approved
Brandon McNamara	Cell:	(201) 508-6865		must be used.	7 /22/2019
201 Polito Avenue Lyndhurst NJ 07071	Fax:				
Lyndhurst NJ 07071 brandon.mcnamara@us.sika.com	usa.s	ika.com			
Sika Corporation	Phone:	(201) 508-6865	Sikadur 35 Hi Mod	Type I, II and IV; Grade 1; Class C	
Brandon McNamara	Cell:	, ,			approved
201 Polito Avenue		(201) 508-6865			4 /10/2006
Lyndhurst NJ 07071	Fax:				
brandon.mcnamara@us.sika.com	usa.s	ika.com			
Simpson Strong Tie	Phone:	(800) 999-5099	ET-HP Epoxy Adhesive	Type I, II, IV and V; Grade 3; Class B and C	approved
Wendy Allen	Cell:	(415) 559-9038			1 /15/2009
5151 South Airport Way Stockton CA 95206	Fax:	(209) 234-3868			
wallen@strongtie.com	www.	stongtie.com/pro	ducts/anchorsyste		

Vendor Name / Address	ADHESIVE	FOR BONDING	Product Name	Remarks	
SpecChem, LLC	Phone:	(816) 968-5600	SpecPoxy 3000	Type I, II, IV and V; Grade 3; Class B and C	
Michael LeMark	Cell:	(562) 489-9607			approved 3 /27/2019
1511 Baltimore Ave.	Fax:	(002) 100 0001			3/2//2019
Kansas City MO 64108					
mlemark@specchemllc.com	www.	specchemllc.com			
Unitex Chemicals / Dayton Superior	Phone:	(937) 866-0711	Pro-Poxy 200	Type II; Grade 2; Class B and C	approved
Holly Jergens	Cell:				6 /22/2021
1125 Byers Road Miamisburg OH 45342	Fax:				
hollyjergens@daytonsuperior.com	www.	daytonsuperior.co	om		
Unitex Chemicals / Dayton Superior	Phone:	(937) 866-0711	Pro-Poxy 300	Type I, II, IV and V; Grade 3; Class B and C	approved
Holly Jergens	Cell:				1 /14/2003
1125 Byers Rd. Miamisburg OH 45342	Fax:				
Miamisburg OH 45342 hollyjergens@daytonsuperior.com	www.	daytonsuperior.co	om		
Unitex Chemicals / Dayton Superior	Phone:	(937) 866-0711	Pro-Poxy 300 FAST	Type I, II, IV and V; Grade 3; Class B and C	approved
Holly Jergens	Cell:				1 /14/2003
1125 Byers Rd.	Fax:				
Miamisburg OH 45342	1404044	doutonounorior or	am.		
hollyjergens@daytonsuperior.com		daytonsuperior.co)III		
729.03.03 PAINT MARK	ING MATE	RIAL - EPOXY	5 1 11	D /	
Vendor Name / Address			Product Name	Remarks	
Colorado Paint Company/Swarco	Phone:	(303) 388-9265	1180	White: 1180 Part A Yellow: 1186 Part A	approved
Marilou Bruce 2851 N. Walden Street	Cell:	(303) 332-9216		Hardener: 1185 Part B	3 /23/2000
Aurora CO 80011	Fax:	(303) 388-0881		"Lead Free Yellow" contains organic yellow pigment.	
marilou.bruce@swarco.com					
	www.	swarco.com/cpc			
Ennis-Flint, Inc.	Phone:		HPS-3	White: HPS-3 Part A	annrover
Ennis-Flint, Inc. QPL Administrator		(800) 331-8118	HPS-3	Yellow: HPS-3 Part A Black: HPS-3 Part A	approved
QPL Administrator 4161 Piedmont Pkwy, Ste. 370	Phone:		HPS-3	Yellow: HPS-3 Part A Black: HPS-3 Part A Hardener: HPS-3 Part B	approved 7 /25/2002
QPL Administrator 4161 Piedmont Pkwy, Ste. 370 Greensboro NC 27410	Phone: Cell: Fax:	(800) 331-8118 (336) 477-8363 (336) 475-7900		Yellow: HPS-3 Part A Black: HPS-3 Part A	
QPL Administrator 4161 Piedmont Pkwy, Ste. 370 Greensboro NC 27410 qpladmin@ennisflint.com	Phone: Cell: Fax: https	(800) 331-8118 (336) 477-8363 (336) 475-7900 //www.ennisflint	americas.com	Yellow: HPS-3 Part A Black: HPS-3 Part A Hardener: HPS-3 Part B "Lead Free Yellow" contains organic yellow pigment.	
QPL Administrator 4161 Piedmont Pkwy, Ste. 370 Greensboro NC 27410 qpladmin@ennisflint.com Epoplex	Phone: Cell: Fax: https Phone:	(800) 331-8118 (336) 477-8363 (336) 475-7900 //www.ennisflint (800) 822-6920	americas.com	Yellow: HPS-3 Part A Black: HPS-3 Part A Hardener: HPS-3 Part B "Lead Free Yellow" contains organic yellow pigment. White: LS50 Part A Yellow: LS50 Part A	7 /25/2002 approved
QPL Administrator 4161 Piedmont Pkwy, Ste. 370 Greensboro NC 27410 qpladmin@ennisflint.com	Phone: Cell: Fax: https Phone: Cell:	(800) 331-8118 (336) 477-8363 (336) 475-7900 //www.ennisflint (800) 822-6920 (302) 893-0009	americas.com	Yellow: HPS-3 Part A Black: HPS-3 Part A Hardener: HPS-3 Part B "Lead Free Yellow" contains organic yellow pigment. White: LS50 Part A Yellow: LS50 Part A Hardener: LS50 Part B	7 /25/2002
QPL Administrator 4161 Piedmont Pkwy, Ste. 370 Greensboro NC 27410 qpladmin@ennisflint.com Epoplex Chris Beadle	Phone: Cell: Fax: https Phone:	(800) 331-8118 (336) 477-8363 (336) 475-7900 //www.ennisflint (800) 822-6920	americas.com	Yellow: HPS-3 Part A Black: HPS-3 Part A Hardener: HPS-3 Part B "Lead Free Yellow" contains organic yellow pigment. White: LS50 Part A Yellow: LS50 Part A	7 /25/2002 approved
QPL Administrator 4161 Piedmont Pkwy, Ste. 370 Greensboro NC 27410 qpladmin@ennisflint.com Epoplex Chris Beadle 1000 East Park Avenue	Phone: Cell: Fax: https Phone: Cell: Fax:	(800) 331-8118 (336) 477-8363 (336) 475-7900 //www.ennisflint (800) 822-6920 (302) 893-0009	americas.com	Yellow: HPS-3 Part A Black: HPS-3 Part A Hardener: HPS-3 Part B "Lead Free Yellow" contains organic yellow pigment. White: LS50 Part A Yellow: LS50 Part A Hardener: LS50 Part B	7 /25/2002 approved
QPL Administrator 4161 Piedmont Pkwy, Ste. 370 Greensboro NC 27410 qpladmin@ennisflint.com Epoplex Chris Beadle 1000 East Park Avenue Maple Shade NJ 08052	Phone: Cell: Fax: https Phone: Cell: Fax:	(800) 331-8118 (336) 477-8363 (336) 475-7900 //www.ennisflint (800) 822-6920 (302) 893-0009 (856) 779-2963	americas.com	Yellow: HPS-3 Part A Black: HPS-3 Part A Hardener: HPS-3 Part B "Lead Free Yellow" contains organic yellow pigment. White: LS50 Part A Yellow: LS50 Part A Hardener: LS50 Part B "Lead Free Yellow" contains organic yellow pigment. White: LS60 Part A	7 /25/2002 approved
QPL Administrator 4161 Piedmont Pkwy, Ste. 370 Greensboro NC 27410 qpladmin@ennisflint.com Epoplex Chris Beadle 1000 East Park Avenue Maple Shade NJ 08052 cbeadle@epoplex.com Epoplex Chris Beadle	Phone: Cell: Fax: https Phone: Cell: Fax: www.	(800) 331-8118 (336) 477-8363 (336) 475-7900 //www.ennisflint (800) 822-6920 (302) 893-0009 (856) 779-2963 epoplex.com	americas.com Epoplex LS50	Yellow: HPS-3 Part A Black: HPS-3 Part A Hardener: HPS-3 Part B "Lead Free Yellow" contains organic yellow pigment. White: LS50 Part A Yellow: LS50 Part A Hardener: LS50 Part B "Lead Free Yellow" contains organic yellow pigment.	7 /25/2002 approved 2 /6 /2003
QPL Administrator 4161 Piedmont Pkwy, Ste. 370 Greensboro NC 27410 qpladmin@ennisflint.com Epoplex Chris Beadle 1000 East Park Avenue Maple Shade NJ 08052 cbeadle@epoplex.com	Phone: Cell: Fax: https Phone: Cell: Fax: www.	(800) 331-8118 (336) 477-8363 (336) 475-7900 //www.ennisflint (800) 822-6920 (302) 893-0009 (856) 779-2963 epoplex.com (800) 822-6920	americas.com Epoplex LS50	Yellow: HPS-3 Part A Black: HPS-3 Part A Hardener: HPS-3 Part B "Lead Free Yellow" contains organic yellow pigment. White: LS50 Part A Yellow: LS50 Part A Hardener: LS50 Part B "Lead Free Yellow" contains organic yellow pigment. White: LS60 Part A Yellow: LS60 Part A	7 /25/2002 approved 2 /6 /2003

		Product Name	Remarks	
Phone:	(330) 748-6407	Mark 55.2	White: Mark 55.2 Part A	approve
Cell:	(979) 480-4607		Yellow: Mark 55.2 Part A Hardener: Mark 55.2 Part B	5 /11/2004
	(0.0) .00		"Lead Free Yellow" contains organic vellow pigment.	3/11/2004
ı ax.				
https	://olinpolycarb.co	om/		
Phone:	(330) 748-6407	Mark 55.3	White: Mark 55.3 Part A	approved
Cell:	(979) 480-4607		Yellow: Mark 55.3 Part A Hardener: Mark 55.3 Part B	5/11/2004
	(0.0) .00		"I ead Free Yellow" contains organic vellow pigment	3/11/2004
rax.			zoda i roc ronom comanno organio yonom pigmoni	
https	://olinpolycarb.co	om/		
Phone:	(330) 748-6407	Mark 55.4	White: Mark 55.4 Part A	approved
Cell:	(979) 480-4607		Yellow: Mark 55.4 Part A Hardener: Mark 55.4 Part B	10/24/1997
	(070) 100 1007		"I ead Free Yellow" contains organic vellow nigment	10/24/1997
rdx.			2000 1 Too Tollow Contains Organic yollow pignions.	
https	://olinpolycarb.co	om/		
Phone:	(303) 388-9265	MFUA-10	modified polyacrylate two-	approved
Cell:	(919) 208-3360		3180 White, 3186 Yellow, 3187 Black, 3185	9 /17/2020
	,		catalyst	3/11/2020
rax.	(303) 300-000 1			
www.	swarco.com/cpc			
ING MATE	RIAL - RAPID D	RY WATERBORNE (A	CRYLIC EMULSION)	
ING MATEI	RIAL - RAPID D	RY WATERBORNE (A Product Name	CRYLIC EMULSION) Remarks	
Phone:	RIAL - RAPID D	•	•	approved
Phone:	RIAL - RAPID D	Product Name	Remarks	approved
Phone: Cell:	RIAL - RAPID D	Product Name	Remarks	approved 7 /19/2002
Phone:	RIAL - RAPID D	Product Name	Remarks	
Phone: Cell:	RIAL - RAPID D	Product Name	Remarks	
Phone: Cell:	RIAL - RAPID D	Product Name	Remarks	7 /19/2002
Phone: Cell: Fax:	RIAL - RAPID D	Product Name ENCOR DT 250	Remarks Type I	7 /19/2002 approved
Phone: Cell: Fax: Phone: Cell:	RIAL - RAPID D	Product Name ENCOR DT 250	Remarks Type I	7 /19/2002
Phone: Cell: Fax:	RIAL - RAPID D	Product Name ENCOR DT 250	Remarks Type I	7 /19/2002 approved
Phone: Cell: Fax: Phone: Cell: Fax:	RIAL - RAPID D	Product Name ENCOR DT 250	Remarks Type I	7 /19/2002 approved
Phone: Cell: Fax: Phone: Cell:	RIAL - RAPID D	Product Name ENCOR DT 250	Remarks Type I	7 /19/2002 approved
Phone: Cell: Fax: Phone: Cell: Fax:	RIAL - RAPID D	ENCOR DT 250 ENCOR DT 400	Type I Type I; prev Rhoplex Fastrack 3427; Bulk	7 /19/2002 approved 7 /19/2002
Phone: Cell: Fax: Phone: Cell: Fax:	RIAL - RAPID D	ENCOR DT 250 ENCOR DT 400	Type I Type I; prev Rhoplex Fastrack 3427; Bulk	7 /19/2002 approved 7 /19/2002
Phone: Cell: Fax: Phone: Cell: Fax:	RIAL - RAPID D	ENCOR DT 250 ENCOR DT 400	Type I Type I; prev Rhoplex Fastrack 3427; Bulk	7 /19/2002 approved 7 /19/2002
Phone: Cell: Fax: Phone: Cell: Fax:	RIAL - RAPID D	ENCOR DT 250 ENCOR DT 400 Fastrack 3427	Type II Type I; prev Rhoplex Fastrack 3427; Bulk #10081323; Substance #101051012	7 /19/2002 approved 7 /19/2002 approved 5 /20/1999
Phone: Cell: Fax: Phone: Cell: Fax: Phone: Cell: Fax:	RIAL - RAPID D	ENCOR DT 250 ENCOR DT 400	Type I Type I; prev Rhoplex Fastrack 3427; Bulk	7 /19/2002 approved 7 /19/2002
Phone: Cell: Fax: Phone: Cell: Fax:	RIAL - RAPID D	ENCOR DT 250 ENCOR DT 400 Fastrack 3427	Type II Type II Type I; prev Rhoplex Fastrack 3427; Bulk #10081323; Substance #101051012 Type II; prev Rhoplex Fastrack HD21A; Bulk	7 /19/2002 approved 7 /19/2002 approved 5 /20/1999
Phone: Cell: Fax: Phone: Cell: Fax: Phone: Cell: Fax:	RIAL - RAPID D	ENCOR DT 250 ENCOR DT 400 Fastrack 3427	Type II Type II Type I; prev Rhoplex Fastrack 3427; Bulk #10081323; Substance #101051012 Type II; prev Rhoplex Fastrack HD21A; Bulk	approved 7 /19/2002 approved 5 /20/1999
	Cell: Fax: https Phone: Cell: Fax: https Phone: Cell: Fax: https Phone: Cell: Fax: https	Cell: (979) 480-4607 Fax: https://olinpolycarb.co Phone: (330) 748-6407 Cell: (979) 480-4607 Fax: https://olinpolycarb.co Phone: (330) 748-6407 Cell: (979) 480-4607 Fax: https://olinpolycarb.co Phone: (303) 388-9265 Cell: (919) 208-3360	Phone: (330) 748-6407 Mark 55.2 Cell: (979) 480-4607 Fax: https://olinpolycarb.com/ Phone: (330) 748-6407 Mark 55.3 Cell: (979) 480-4607 Fax: https://olinpolycarb.com/ Phone: (330) 748-6407 Mark 55.4 Cell: (979) 480-4607 Fax: https://olinpolycarb.com/ Phone: (303) 388-9265 MFUA-10 Cell: (919) 208-3360 Fax: (303) 388-0881	Phone: (330) 748-6407 Mark 55.2 Mark 55.2 Part A Yellow: Mark 55.2 Part A Hardener: Mark 55.2 Part B Fax: "Lead Free Yellow" contains organic yellow pigment. https://olinpolycarb.com/ White: Mark 55.3 Part A Yellow: Mark 55.3 Part A Yellow: Mark 55.3 Part A Hardener: Mark 55.3 Part B Cell: (979) 480-4607 "Lead Free Yellow" contains organic yellow pigment. https://olinpolycarb.com/ White: Mark 55.4 Part A Yellow: Mark 55.4 Part A Yellow: Mark 55.4 Part A Hardener: Mark 55.4 Part B Fax: "Lead Free Yellow" contains organic yellow pigment. https://olinpolycarb.com/ "Lead Free Yellow" contains organic yellow pigment. Phone: (330) 388-9265 MFUA-10 modified polyacrylate two-component 3180 White, 3186 Yellow, 3187 Black, 3185 catalyst Fax: (303) 388-0881 MFUA-10 and Free Yellow and Free Yellow and Free Yellow, 3187 Black, 3185 catalyst

Vendor Name / Address			Product Name	Remarks	
	Dhanai	(202) 200 0005		Fastrack 3427	
Colorado Paint Company/Swarco Marilou Bruce	Phone:	(303) 388-9265	W: 1160-NV Waterborne Y: 1166-NV Waterborne	W = White; Y = Yellow	approved
2851 N Walden Street	Cell:	(303) 332-9216		VV = VVIIILE, Y = YEIIOW	12/16/2011
Aurora CO 80011	Fax:	(303) 388-0881			
marilou.bruce@swarco.com	www.	.swarco.com/cpc			
Ennis-Flint, Inc.	Phone:	(800) 331-8118	W: Pervo Plastics 6000	Fastrack 3427	approved
QPL Administrator	Cell:	(336) 477-8363	Y: Pervo Plastics 6003	W = White; Y = Yellow	7 /30/2002
4161 Piedmont Pkwy, Ste. 370 Greensboro NC 27410	Fax:	(336) 475-7900			
qpladmin@ennisflint.com	https	://www.ennisflint	americas.com/		
International Coatings Company, Inc.	Phone:	(562) 926-1010	W: Line-Pro 5630	Fastrack HD-21A	approved
Amelia Nucup	Cell:		Y: Line-Pro 5640	W = White; Y = Yellow	7 /24/2013
13929 East 166th Street	Fax:	(562) 926-9486			
Cerritos CA 90703					
anucup@iccink.com	www.	iccink.com			
Ozark Materials, LLC	Phone:	(334) 213-2995	Waterborne Standard Paint (white and yellow)	Fastrack 3427	approved
Derron Henderson	Cell:		railit (white and yellow)		3 /27/2019
591 Glendale Ave. Greenville AL 36037	Fax:	(334) 371-2302			
derron@ozarkmaterials.net	www.	.ozarkmaterials.ne	et		
Svevia USA, Inc.	Phone:	(909) 559-4134	Roadmax Fastdry NDOT	Fastrack	
Jason Martyn	Cell:	(909) 957-4204	Series	3427 White = RMP-1000NV-1;	approved
14567 Rancho Vista Dr.	Fax:	(909) 931-4204		Yellow = RMP-1000NV-2	6 /22/2021
Fontana CA 92335	rax.				
jason@roadmaxproducts.com	https	://www.roadmaxp	products.com/		
Vista Paint Corporation	Phone:	(702) 539-8973	On-Line Fast Dry 6900	Fastrack 3427	approved
Steve Tetreault	Cell:	(714) 680-3800	Series: white/yellow/black		7 /22/2019
2020 East Orangethorpe Ave.	Fax:	(702) 359-6320			
Fullerton CA 92831					
stetreault@vistapaint.com		vistapaint.com			
	NG MATE	RIAL - RAPID D	•	I, PERMANENT STRIPING FORMUI	ATION)
Vendor Name / Address				Remarks	
Colorado Paint Company/Swarco	Phone:	(303) 388-9265	W: 1110-NV Ultra High Y: 1116-NV Ultra High	Fastrack HD-21A	approved
Marilou Bruce	Cell:	(303) 332-9216	1. 1110-NV Oldia High	W = White; Y = Yellow	12/16/2011
2851 N. Walden Street Aurora CO 80011	Fax:	(303) 388-0881			
marilou.bruce@swarco.com	www.	.swarco.com/cpc			
Ennis-Flint, Inc.	Phone:	(800) 331-8118	W: 982831 NVW-HD-M-1	Fastrack HD-21A	
	Cell:	,	Y: 982832 NVY-HD-M-1	W = White; Y = Yellow	approved
QPL Administrator					コンバエエバンロロン
		(336) 477-8363			12/11/2002
QPL Administrator 4161 Piedmont Pkwy, Ste. 370 Greensboro NC 27410	Fax:	(336) 477-8303			12/11/2002

Vendor Name / Address			Product Name	Remarks	
Ennis-Flint, Inc.	Phone:	(800) 331-8118	W: 982851	Fastrack HD-21A	approved
QPL Administrator	Cell:	(336) 477-8363	Y: 982852	W = White; Y = Yellow	7 /30/2002
4161 Piedmont Pkwy, Ste. 370	Fax:	(336) 475-7900		Product previously known as W: Pervo Plastics 6050 & Y: Pervo Plastics 6053	
Greensboro NC 27410			. ,	reivo riastics 0000 & 1. reivo riastics 0000	
qpladmin@ennisflint.com	https:	://www.ennisflinta	americas.com/		
International Coatings Company, Inc.	Phone:	(562) 926-1010	Line-Pro 5610 White Line-Pro 5620 Yellow	Fastrack HD-21A	approved
Amelia Nucup	Cell:		Line-Pro 3620 fellow	Company contact: (562) 926-1010 ext 343	11/19/2013
13929 East 166th Street	Fax:	(562) 926-9486			
Cerritos CA 90703		innink nam			
anucup@iccink.com	www.	iccink.com			
Ozark Materials, LLC	Phone:	(334) 213-2995	Waterborne Durable Paint (white and yellow)	Fastrack HD-21A	approved
Derron Henderson	Cell:		railit (white and yellow)		12/17/2018
591 Glendale Ave. Greenville AL 36037	Fax:	(334) 371-2302			
derron@ozarkmaterials.net	14/14/14/	ozarkmaterials.ne	at .		
				Factor de UD 044	
Sherwin Williams Company	Phone:	(216) 566-1733	W: TM2398 Y: TM2399	Fastrack HD-21A	approved
Paul Trautman 101 Prospect Avenue NW	Cell:	(210) 861-2286		W = White; Y = Yellow	7 /9 /2003
Cleveland OH 44115	Fax:	(216) 830-7721			
paul.trautmann@sherwin.com	www.	sherwin-williams.	com		
	Phone:		Roadmax HI-BUILD	Fastrack HD-	
Svevia USA, Inc. Jason Martyn		(909) 559-4134	Fastdry NDOT Series	21A	approved
14567 Rancho Vista Dr.	Cell:	(909) 957-4204	•	White = RMP-1100NV-1; Yellow = RMP-1100NV-2	9 /17/2020
Fontana CA 92335	Fax:				
jason@roadmaxproducts.com	https:	://www.roadmaxp	products.com/		
729.03.05 PAINT MARKI	NG MATE		EΛ		
		PIAL - DOLVIR			
		RIAL - POLYURI		Remarks	
Vendor Name / Address			Product Name		
Vendor Name / Address 3M Transportation Safety Division	Phone:	(651) 733-1110	Product Name 3M All Weather Liquid	Reflective media applied by Double Drop w/Reflective Element Method. Usage is restricted to	approved
Vendor Name / Address 3M Transportation Safety Division Thanh-Huong Do	Phone: Cell:		Product Name	Reflective media applied by Double Drop	approved 3 /25/2016
Vendor Name / Address 3M Transportation Safety Division	Phone:	(651) 733-1110	Product Name 3M All Weather Liquid Pavement Marking Series	Reflective media applied by Double Drop w/Reflective Element Method. Usage is restricted to	
Vendor Name / Address 3M Transportation Safety Division Thanh-Huong Do 3M Center, 235-3W-052	Phone: Cell: Fax:	(651) 733-1110	Product Name 3M All Weather Liquid Pavement Marking Series	Reflective media applied by Double Drop w/Reflective Element Method. Usage is restricted to	
Wendor Name / Address 3M Transportation Safety Division Thanh-Huong Do 3M Center, 235-3W-052 St Paul MN 55144 ttdo@mmm.com	Phone: Cell: Fax: www.	(651) 733-1110 (702) 743-0012 3m.com	Product Name 3M All Weather Liquid Pavement Marking Series 5000	Reflective media applied by Double Drop w/Reflective Element Method. Usage is restricted to Clark Co w/elevation ≤ 4,000 feet.	3 /25/2016
Vendor Name / Address 3M Transportation Safety Division Thanh-Huong Do 3M Center, 235-3W-052 St Paul MN 55144 ttdo@mmm.com Ennis-Flint, Inc.	Phone: Cell: Fax: www. Phone:	(651) 733-1110 (702) 743-0012 3m.com (800) 331-8118	Product Name 3M All Weather Liquid Pavement Marking Series 5000	Reflective media applied by Double Drop w/Reflective Element Method. Usage is restricted to Clark Co w/elevation ≤ 4,000 feet. White: Part A Yellow: Part A	3 /25/2016 approved
Wendor Name / Address 3M Transportation Safety Division Thanh-Huong Do 3M Center, 235-3W-052 St Paul MN 55144 ttdo@mmm.com Ennis-Flint, Inc. QPL Administrator	Phone: Cell: Fax: www. Phone: Cell:	(651) 733-1110 (702) 743-0012 3m.com (800) 331-8118 (336) 477-8363	Product Name 3M All Weather Liquid Pavement Marking Series 5000	Reflective media applied by Double Drop w/Reflective Element Method. Usage is restricted to Clark Co w/elevation ≤ 4,000 feet. White: Part A Yellow: Part A Cross Linker: Part B Double Drop w/Glass Spheres Method can be used	3 /25/2016
Vendor Name / Address 3M Transportation Safety Division Thanh-Huong Do 3M Center, 235-3W-052 St Paul MN 55144 ttdo@mmm.com Ennis-Flint, Inc.	Phone: Cell: Fax: www. Phone:	(651) 733-1110 (702) 743-0012 3m.com (800) 331-8118	Product Name 3M All Weather Liquid Pavement Marking Series 5000	Reflective media applied by Double Drop w/Reflective Element Method. Usage is restricted to Clark Co w/elevation ≤ 4,000 feet. White: Part A Yellow: Part A Cross Linker: Part B Double Drop w/Glass Spheres Method can be used statewide without restrictions. Double Drop w/Reflective Element Method is	3 /25/2016 approved
Wendor Name / Address 3M Transportation Safety Division Thanh-Huong Do 3M Center, 235-3W-052 St Paul MN 55144 ttdo@mmm.com Ennis-Flint, Inc. QPL Administrator 4161 Piedmont Pkwy, Ste. 370	Phone: Cell: Fax: www. Phone: Cell: Fax:	(651) 733-1110 (702) 743-0012 3m.com (800) 331-8118 (336) 477-8363	Product Name 3M All Weather Liquid Pavement Marking Series 5000 HPS-5	Reflective media applied by Double Drop w/Reflective Element Method. Usage is restricted to Clark Co w/elevation ≤ 4,000 feet. White: Part A Yellow: Part A Cross Linker: Part B Double Drop w/Glass Spheres Method can be used statewide without restrictions.	3 /25/2016 approved
Wendor Name / Address 3M Transportation Safety Division Thanh-Huong Do 3M Center, 235-3W-052 St Paul MN 55144 ttdo@mmm.com Ennis-Flint, Inc. QPL Administrator 4161 Piedmont Pkwy, Ste. 370 Greensboro NC 27410 qpladmin@ennisflint.com	Phone: Cell: Fax: www. Phone: Cell: Fax:	(651) 733-1110 (702) 743-0012 3m.com (800) 331-8118 (336) 477-8363 (336) 475-7900	Product Name 3M All Weather Liquid Pavement Marking Series 5000 HPS-5	Reflective media applied by Double Drop w/Reflective Element Method. Usage is restricted to Clark Co w/elevation ≤ 4,000 feet. White: Part A Yellow: Part A Cross Linker: Part B Double Drop w/Glass Spheres Method can be used statewide without restrictions. Double Drop w/Reflective Element Method is	3 /25/2016 approved 7 /25/2002
Wendor Name / Address 3M Transportation Safety Division Thanh-Huong Do 3M Center, 235-3W-052 St Paul MN 55144 ttdo@mmm.com Ennis-Flint, Inc. QPL Administrator 4161 Piedmont Pkwy, Ste. 370 Greensboro NC 27410	Phone: Cell: Fax: www. Phone: Cell: Fax: https:	(651) 733-1110 (702) 743-0012 3m.com (800) 331-8118 (336) 477-8363 (336) 475-7900 c://www.ennisflinta	Product Name 3M All Weather Liquid Pavement Marking Series 5000 HPS-5	Reflective media applied by Double Drop w/Reflective Element Method. Usage is restricted to Clark Co w/elevation ≤ 4,000 feet. White: Part A Yellow: Part A Cross Linker: Part B Double Drop w/Glass Spheres Method can be used statewide without restrictions. Double Drop w/Reflective Element Method is restricted to Clark County w/elevations ≤ 4,000 feet.	3 /25/2016 approved 7 /25/2002
3M Transportation Safety Division Thanh-Huong Do 3M Center, 235-3W-052 St Paul MN 55144 ttdo@mmm.com Ennis-Flint, Inc. QPL Administrator 4161 Piedmont Pkwy, Ste. 370 Greensboro NC 27410 qpladmin@ennisflint.com Epoplex	Phone: Cell: Fax: www. Phone: Cell: Fax: https: Cell:	(651) 733-1110 (702) 743-0012 3m.com (800) 331-8118 (336) 477-8363 (336) 475-7900 c://www.ennisflints (800) 822-6920 (302) 893-0009	Product Name 3M All Weather Liquid Pavement Marking Series 5000 HPS-5	Reflective media applied by Double Drop w/Reflective Element Method. Usage is restricted to Clark Co w/elevation ≤ 4,000 feet. White: Part A Yellow: Part B Double Drop w/Glass Spheres Method can be used statewide without restrictions. Double Drop w/Reflective Element Method is restricted to Clark County w/elevations ≤ 4,000 feet. White: Part A Yellow: Part A Cross Linker: Part B Reflective media applied by Double Drop	3 /25/2016 approved 7 /25/2002
3M Transportation Safety Division Thanh-Huong Do 3M Center, 235-3W-052 St Paul MN 55144 ttdo@mmm.com Ennis-Flint, Inc. QPL Administrator 4161 Piedmont Pkwy, Ste. 370 Greensboro NC 27410 qpladmin@ennisflint.com Epoplex Chris Beadle	Phone: Cell: Fax: www. Phone: Cell: Fax: https:	(651) 733-1110 (702) 743-0012 3m.com (800) 331-8118 (336) 477-8363 (336) 475-7900 c://www.ennisflinta	Product Name 3M All Weather Liquid Pavement Marking Series 5000 HPS-5	Reflective media applied by Double Drop w/Reflective Element Method. Usage is restricted to Clark Co w/elevation ≤ 4,000 feet. White: Part A Yellow: Part A Cross Linker: Part B Double Drop w/Glass Spheres Method can be used statewide without restrictions. Double Drop w/Reflective Element Method is restricted to Clark County w/elevations ≤ 4,000 feet. White: Part A Yellow: Part A Cross Linker: Part B	3 /25/2016 approved 7 /25/2002

729.03.05 PAINT Vendor Name / Address	T MARKING MATER	RIAL - POLYURI	EA Product Name	Remarks	
		(202) 202 2025		6180 White: Part A	
Swarco Colorado Paint Compa		(303) 388-9265	MFUA 12	6185 Crosslinker: Part B	approved
Ling Tan 2851 N. Walden Street	Cell:	(919) 208-3360		6186 Yellow: Part A 6187 Black: Part A	6 /7 /2013
	Fax:	(303) 388-0881		Reflective media applied by Double Drop w/Reflective Element Method is restricted to Clark	
ling.tan@swarco.com		swarco.com/cpc		County w/elevation ≤ 4,000 feet. Double Drop applied w/Glass Sphere statewide	
	MENT MARKING T	APE (TYPE I)	Dun dunt Name	Remarks	
Vendor Name / Address			Product Name	Remarks	
3M Transportation Safety Divi	ision Phone:	(800) 553-1380	Series 270	Type I	approved
Eric Dornak	Cell:	(702) 743-0012		white/yellow available	5 /6 /2011
PO Box 231393	Fax:	(651) 732-8435			
3	9105	214 0000 /tono			
ejdornak@mmm.com	www.	3M.com/tcm			
Advance Traffic Markings	Phone:	(252) 536-2574	Series 300	Туре І	approved
Raeleen Lucas	Cell:	(714) 397-4428		white/yellow available	4 /29/2008
100 Patch Rubber Road Weldon NC 2	Fax:	(252) 536-4940			
	7890	traffiana arkinga ar	2.00		
lucasco@ralucasco.com	www.	trafficmarkings.co)III		
Advance Traffic Markings	Phone:	(252) 536-2574	Series 400	Туре І	approved
Raeleen Lucas	Cell:	(714) 397-4428		white/yellow available	4 /29/2008
100 Patch Rubber Road Weldon NC 2	Fax:	(252) 536-4940			
lucasco@ralucasco.com		trafficmarkings.co	om		
Brite Line Technologies	Phone:	(303) 375-1293		Type I	
Shea Durkin		` '	Series 100	white/yellow available	approved
10660 E. 51st Ave.	Cell:	(720) 217-1747		write/yellow available	10/10/2007
	Fax: 0239	(303) 375-8557			
sdurkin@brite-line.com	www.	brite-line.com			
Brite Line Technologies	Phone:	(303) 375-1293	Series 200	Type I	
Shea Durkin	Cell:	(720) 217-1747		white/yellow available	approved
10660 E. 51st Ave.		,		,	10/10/2007
Denver CO 8	Fax: 0239	(303) 375-8557			
sdurkin@brite-line.com	www.	brite-line.com			
Brite Line Technologies	Phone:	(303) 375-1293	Series Deltaline TWR	Туре І	approved
Shea Durkin	Cell:	(720) 217-1747		white/yellow available	10/10/2007
10660 E. 51st Ave.	Fax:	(303) 375-8557			10/10/2007
Denver CO 8	0239	(000) 010 0001			
sdurkin@brite-line.com	www.	brite-line.com			
Swarco Industries, LLC	Phone:	(503) 421-5227	Series Director 60	Type I	approved
Jonathan Knutson	Cell:	(503) 421-5227		white/yellow available	2/17/2004
270 Rutherford Lane / PO Box	x 89 Fax:	(503) 208-2785			_,,_001
Columbia TN 3	8401	(,			
jonathan.knutson@swarco.co	om www.	swarco.com			

Vendor Name / Addres			APE (TYPE II)	Product Name	Remarks	
Advance Traffic Markings		Phone:	(252) 536-2574	Series 300	Type II	approve
Raeleen Lucas		Cell:	(714) 397-4428		white/yellow available	5 /2 /2008
100 Patch Rubber Road		Fax:	(252) 536-4940			37272000
Weldon NC 2	27890		,			
lucasco@ralucasco.com		www.	trafficmarkings.co	om		
Advance Traffic Markings		Phone:	(252) 536-2574	Series 400	Type II	approved
Raeleen Lucas		Cell:	(714) 397-4428		white/yellow available	4 /29/2008
100 Patch Rubber Road Weldon NC 2	27890	Fax:	(252) 536-4940			
lucasco@ralucasco.com		www.	trafficmarkings.co	om		
Brite Line Technologies		Phone:	(303) 375-1293	Series 900	Type II	approved
Shea Durkin		Cell:	(720) 217-1747		white/yellow available	2 /2 /2010
10660 E. 51st Ave.	00000	Fax:	(303) 375-8557			
Denver CO 8 sdurkin@brite-line.com	80239	\A/\A/\A/	brite-line.com			
		Phone:		Series Deltaline XRP	Type II	
Brite Line Technologies Shea Durkin			(303) 375-1293	Series Deitaille ARP	white/yellow available	approved
10660 E. 51st Ave.		Cell:	(720) 217-1747		William available	2 /2 /2010
Denver CO 8	80239	Fax:	(303) 375-8557			
sdurkin@brite-line.com		www.	brite-line.com			
732.03.03 PAVE	EMENT	MARKING T	APE (TYPE IV)			
Vendor Name / Addres						
siller manie / manies	ss			Product Name	Remarks	
3M Transportation Safety Div		Phone:	(800) 553-1380	Product Name Series 270	Remarks Type IV	approved
3M Transportation Safety Div Eric Dornak		Phone: Cell:	(800) 553-1380 (702) 743-0012		Type IV IES is a standard high performance optic	approved
3M Transportation Safety Div Eric Dornak PO Box 231393	vision		,		Type IV	
3M Transportation Safety Div Eric Dornak PO Box 231393 Las Vegas NV 8		Cell: Fax:	(702) 743-0012 (651) 732-8435		Type IV IES is a standard high performance optic WR ES is a standard high performance, wet reflective	
3M Transportation Safety Div Eric Domak PO Box 231393 Las Vegas NV 8 ejdornak@mmm.com	vision 89105	Cell: Fax: www.	(702) 743-0012 (651) 732-8435 3M.com/tcm	Series 270	Type IV IES is a standard high performance optic WR ES is a standard high performance, wet reflective optics	5 /6 /2011
3M Transportation Safety Div Eric Domak PO Box 231393 Las Vegas NV 8 ejdornak@mmm.com	vision 89105	Cell: Fax: www.	(702) 743-0012 (651) 732-8435 3M.com/tcm (800) 553-1380		Type IV IES is a standard high performance optic WR ES is a standard high performance, wet reflective optics Type IV	5 /6 /2011 approved
3M Transportation Safety Div Eric Domak PO Box 231393 Las Vegas NV 8 ejdornak@mmm.com 3M Transportation Safety Div Eric Dornak	vision 89105	Cell: Fax: www. Phone: Cell:	(702) 743-0012 (651) 732-8435 3M.com/tcm (800) 553-1380 (702) 743-0012	Series 270 Series 380AW and Series	Type IV IES is a standard high performance optic WR ES is a standard high performance, wet reflective optics Type IV IES is a standard high performance optic WR ES is a standard high performance, wet reflective wR ES is a standard high performance, wet reflective	5 /6 /2011
3M Transportation Safety Div Eric Domak PO Box 231393 Las Vegas NV 8 ejdornak@mmm.com 3M Transportation Safety Div Eric Domak PO Box 231393	vision 89105	Cell: Fax: www.	(702) 743-0012 (651) 732-8435 3M.com/tcm (800) 553-1380	Series 270 Series 380AW and Series	Type IV IES is a standard high performance optic WR ES is a standard high performance, wet reflective optics Type IV IES is a standard high performance optic	5 /6 /2011 approved
3M Transportation Safety Div Eric Dornak PO Box 231393 Las Vegas NV 8 ejdornak@mmm.com 3M Transportation Safety Div Eric Dornak PO Box 231393	vision 89105 vision	Cell: Fax: www. Phone: Cell: Fax:	(702) 743-0012 (651) 732-8435 3M.com/tcm (800) 553-1380 (702) 743-0012	Series 270 Series 380AW and Series	Type IV IES is a standard high performance optic WR ES is a standard high performance, wet reflective optics Type IV IES is a standard high performance optic WR ES is a standard high performance, wet reflective wR ES is a standard high performance, wet reflective	5 /6 /2011 approved
3M Transportation Safety Div Eric Dornak PO Box 231393 Las Vegas NV 8 ejdornak@mmm.com 3M Transportation Safety Div Eric Dornak PO Box 231393 Las Vegas NV 8	vision 89105 vision	Cell: Fax: www. Phone: Cell: Fax:	(702) 743-0012 (651) 732-8435 3M.com/tcm (800) 553-1380 (702) 743-0012 (651) 732-8435	Series 270 Series 380AW and Series 380IES	Type IV IES is a standard high performance optic WR ES is a standard high performance, wet reflective optics Type IV IES is a standard high performance optic WR ES is a standard high performance, wet reflective wR ES is a standard high performance, wet reflective	5 /6 /2011 approved 5 /6 /2011
3M Transportation Safety Div Eric Domak PO Box 231393 Las Vegas NV 8 ejdornak@mmm.com 3M Transportation Safety Div Eric Domak PO Box 231393 Las Vegas NV 8 ejdornak@mmm.com	vision 89105 vision	Cell: Fax: www. Phone: Cell: Fax: www.	(702) 743-0012 (651) 732-8435 3M.com/tcm (800) 553-1380 (702) 743-0012 (651) 732-8435 3M.com/tcm	Series 270 Series 380AW and Series 380IES	Type IV IES is a standard high performance optic WR ES is a standard high performance, wet reflective optics Type IV IES is a standard high performance optic WR ES is a standard high performance, wet reflective optics	5 /6 /2011 approved
3M Transportation Safety Div Eric Domak PO Box 231393 Las Vegas NV 8 ejdornak@mmm.com 3M Transportation Safety Div Eric Domak PO Box 231393 Las Vegas NV 8 ejdornak@mmm.com Advance Traffic Markings Raeleen Lucas 100 Patch Rubber Road	vision 89105 vision 89105	Cell: Fax: www. Phone: Cell: Fax: www.	(702) 743-0012 (651) 732-8435 3M.com/tcm (800) 553-1380 (702) 743-0012 (651) 732-8435 3M.com/tcm (252) 536-2574	Series 270 Series 380AW and Series 380IES	Type IV IES is a standard high performance optic WR ES is a standard high performance, wet reflective optics Type IV IES is a standard high performance optic WR ES is a standard high performance, wet reflective optics	approved 5 /6 /2011
3M Transportation Safety Div Eric Dornak PO Box 231393 Las Vegas NV 8 ejdornak@mmm.com 3M Transportation Safety Div Eric Dornak PO Box 231393 Las Vegas NV 8 ejdornak@mmm.com Advance Traffic Markings Raeleen Lucas 100 Patch Rubber Road Weldon NC 2	vision 89105 vision	Cell: Fax: www. Phone: Cell: Fax: www. Phone: Cell: Fax:	(702) 743-0012 (651) 732-8435 3M.com/tcm (800) 553-1380 (702) 743-0012 (651) 732-8435 3M.com/tcm (252) 536-2574 (714) 397-4428 (252) 536-4940	Series 270 Series 380AW and Series 380IES Series 300	Type IV IES is a standard high performance optic WR ES is a standard high performance, wet reflective optics Type IV IES is a standard high performance optic WR ES is a standard high performance, wet reflective optics	approved 5 /6 /2011
3M Transportation Safety Div Eric Dornak PO Box 231393 Las Vegas NV 8 ejdornak@mmm.com 3M Transportation Safety Div Eric Dornak PO Box 231393 Las Vegas NV 8 ejdornak@mmm.com Advance Traffic Markings Raeleen Lucas 100 Patch Rubber Road Weldon NC 2 lucasco@ralucasco.com	vision 89105 vision 89105	Cell: Fax: www. Phone: Cell: Fax: www. Phone: Cell: Fax: www.	(702) 743-0012 (651) 732-8435 3M.com/tcm (800) 553-1380 (702) 743-0012 (651) 732-8435 3M.com/tcm (252) 536-2574 (714) 397-4428 (252) 536-4940 trafficmarkings.co	Series 270 Series 380AW and Series 380IES Series 300	Type IV IES is a standard high performance optic WR ES is a standard high performance, wet reflective optics Type IV IES is a standard high performance optic WR ES is a standard high performance, wet reflective optics Type IV white/yellow available	approved 5 /6 /2011 approved 10/19/2012
3M Transportation Safety Diversity D	vision 89105 vision 89105	Cell: Fax: www. Phone: Cell: Fax: www. Phone: Cell: Fax: www.	(702) 743-0012 (651) 732-8435 3M.com/tcm (800) 553-1380 (702) 743-0012 (651) 732-8435 3M.com/tcm (252) 536-2574 (714) 397-4428 (252) 536-4940 trafficmarkings.com	Series 270 Series 380AW and Series 380IES Series 300	Type IV IES is a standard high performance optic WR ES is a standard high performance, wet reflective optics Type IV IES is a standard high performance optic WR ES is a standard high performance, wet reflective optics	approved approved 10/19/2012
3M Transportation Safety Div Eric Domak PO Box 231393 Las Vegas NV 8 ejdornak@mmm.com 3M Transportation Safety Div Eric Domak PO Box 231393 Las Vegas NV 8 ejdornak@mmm.com Advance Traffic Markings Raeleen Lucas 100 Patch Rubber Road Weldon NC 2 lucasco@ralucasco.com	vision 89105 vision 89105	Cell: Fax: www. Phone: Cell: Fax: www. Phone: Cell: Fax: www. Cell: Cell:	(702) 743-0012 (651) 732-8435 3M.com/tcm (800) 553-1380 (702) 743-0012 (651) 732-8435 3M.com/tcm (252) 536-2574 (714) 397-4428 (252) 536-4940 trafficmarkings.cc (252) 536-2574 (714) 397-4428	Series 270 Series 380AW and Series 380IES Series 300	Type IV IES is a standard high performance optic WR ES is a standard high performance, wet reflective optics Type IV IES is a standard high performance optic WR ES is a standard high performance, wet reflective optics Type IV white/yellow available	approved 5 /6 /2011 approved 10/19/2012
3M Transportation Safety Diversity D	vision 89105 vision 89105	Cell: Fax: www. Phone: Cell: Fax: www. Phone: Cell: Fax: www.	(702) 743-0012 (651) 732-8435 3M.com/tcm (800) 553-1380 (702) 743-0012 (651) 732-8435 3M.com/tcm (252) 536-2574 (714) 397-4428 (252) 536-4940 trafficmarkings.com	Series 270 Series 380AW and Series 380IES Series 300	Type IV IES is a standard high performance optic WR ES is a standard high performance, wet reflective optics Type IV IES is a standard high performance optic WR ES is a standard high performance, wet reflective optics Type IV white/yellow available	approved approved 10/19/2012

Vendor Name / Address	5		Product Name	Remarks	
Brite Line Technologies	Phone:	(303) 375-1293	Series Deltaline XRP	Type IV	approved
Shea Durkin	Cell:	(720) 217-1747			2 /2 /2010
10660 E. 51st Ave.	Fax:	(303) 375-8557			
Denver CO 8 sdurkin@brite-line.com	0239 www.	brite-line.com			
			THERMORI ACTIC		
732.03.04a PAVE Vendor Name / Address	MENT MARKINGS	(HOT APPLIED	Product Name	Remarks	
		(700) 550 0500			
Crown USA, Inc.	Phone:	(706) 553-9500	Ecotherm Yellow Alkyd	Yellow Lead free	approved
Jean Elliott	Cell:	(800) 457-6267			10/23/2013
35 Industrial Park Drive Woodbury GA 3	0293 Fax:	(866) 553-9501			
jelliott@crownthermo.com		crownthermo.com	1		
Crown USA, Inc.	Phone:	(800) 457-6267	TuffLine Alkyd	White	
Jean Elliott	Cell:	(706) 553-9500	•		approved
35 Industrial Park Drive		,			10/14/2004
Woodbury GA 3	0293 Fax:	(706) 553-9501			
jelliott@crownthermo.com	www.	crownthermo.com	1		
Ennis-Flint, Inc.	Phone:	(800) 331-8118	W: 885555 Alkyd	Lead free	approved
QPL Administrator	Cell:	(336) 477-8363	Thermoplastic Y: 884685 Alkyd	W = White; Y = Yellow	9 /30/2009
4161 Piedmont Pkwy, Ste. 37	rax.	(336) 475-7900	1. 004003 Alkyu		
Greensboro NC 2	7410	,			
qpladmin@ennisflint.com	https	://www.ennisflinta	americas.com/		
Ozark Materials, LLC	Phone:	(334) 213-2995	ThermoAccel	White and yellow. Product previously known as Accel Thermoplastic.	approved
Derron Henderson	Cell:		Thermoplastic	7,000 Momophasia.	3 /27/2019
591 Glendale Ave.	Fax:	(334) 371-2302			
	6037				
derron@ozarkmaterials.net	www.	ozarkmaterials.ne	et		
Ozark Materials, LLC	Phone:	(334) 213-2995	Thermoplastic	White and yellow.	approved
Derron Henderson	Cell:				3 /27/2019
591 Glendale Ave.	Fax:	(334) 371-2302			
Greenville AL 3 derron@ozarkmaterials.net	6037	ozarkmaterials.ne	at a		
732.03.04b PAVE Vendor Name / Address	MENT MARKINGS	(PREFORMED	Product Name	Remarks	
		(000) 457 0005			
Crown USA, Inc. Jean Elliott	Phone:	(800) 457-6267	Tuff-Mark	select 0.125" / 125 mil thick product	approved
Jean Elliott 600 Poplar Drive	Cell:	(706) 553-9500			7 /22/2019
	_	(700) 552 0504			
•	0286 Fax:	(706) 553-9501			

Vendor Name / Address			Product Name	Remarks	
Ennis-Flint, Inc.	Phone:	(800) 331-8118	HotTape	select 0.125" / 125 mil thick product	approved
QPL Administrator	Cell:	(336) 477-8363			5 /3 /2001
4161 Piedmont Pkwy, Ste. 370 Greensboro NC 27410	Fax:	(336) 475-7900			0,0,200.
qpladmin@ennisflint.com	https:	//www.ennisflint	americas.com/		
Ennis-Flint, Inc.	Phone:	(800) 331-8118	PreMark	select 0.125" / 125 mil thick product	approved
QPL Administrator	Cell:	(336) 477-8363			5 /3 /2001
4161 Piedmont Pkwy, Ste. 370 Greensboro NC 27410	Fax:	(336) 475-7900			
qpladmin@ennisflint.com	https:	//www.ennisflint	americas.com/		
Ennis-Flint, Inc.	Phone:	(336) 477-8363	PreMarkXF	select 0.125" / 125 mil thick product	approved
QPL Administrator	Cell:	(800) 311-8118			9 /17/2019
4161 Piedmont Pkwy, Ste. 370 Greensboro NC 27410	Fax:	(336) 475-7900			371172010
qpladmin@ennisflint.com	http:/	/www.ennisflinta	mericas.com		
Geveko Markings, Inc.	Phone:	(770) 847-9410	OPTAMARK	select 0.125" / 125 mil thick product	approved
Michael Brown	Cell:				12/20/2017
1883 New Harvest Road	Fax:	(470) 226-3394			
Gainesville GA 30507					
mbrown@gevekomarkings.com	www.	geveko-markings.	.us		
Ozark Materials, LLC	Phone:	(334) 213-2995	Preformed Thermoplastic	select 0.125" / 125 mil thick product	approved
Derron Henderson	Cell:				12/17/2018
591 Glendale Ave. Greenville AL 36037	Fax:	(334) 371-2302			
derron@ozarkmaterials.net	www.	ozarkmaterials.ne	et		
Preform, LLC	Phone:	(888) 826-5161	PREFORM	select 0.125" / 125 mil thick product. Alternate contact is Roxanne Brown (rox@preform.us), direct#	approved
Susan Wacha	Cell:			512-736-5282.	6 /22/2021
3845 Deerpark Blvd.	Fax:				
Elkton FL 32033 susan@preform.us	www.	preform.us			
Swarco Industries, LLC	Phone:	(503) 421-5227	Preformed Thermoplastic	select 0.125" / 125 mil thick product	approved
Jonathan Knutson	Cell:	(503) 421-5227			7 /2 /2018
270 Rutherford Ln / PO Box 89	Fax:	(503) 208-2785			1 12 120 10
Columbia TN 38401					

QPL NOTES December 20, 2021

If specified in a contract's Special Provisions under the "Notice to Contractors", contractors are required to use that Qualified Products List (QPL). This dated QPL is distributed to the contractors along with contract documentation.

The QPL is maintained by the NDOT Research Section. Products will remain on the QPL as long as their performance is satisfactory and the product vendor/manufacturer complies with NDOT requirements. Poor performance in the field will result in suspension and/or removal at any time from the QPL, as per established NDOT product evaluation procedures. The NDOT Product Evaluation Coordinator must be notified of any modification of material, composition or configuration of a product or change in manufacturer's name and address in a timely manner (defined as within 30 days). Failure to disclose this information may result in suspension of approval and/or removal from the QPL.

The evaluation of a product listed on the QPL does not constitute an endorsement by the Department nor does it imply a commitment to purchase, recommend, or specify the product in the future.

If you have any questions regarding QPL and/or product evaluation process, contact Sabra Gilbert -Young, Product Evaluation Coordinator, via e-mail at sgilbert-young@dot.nv.gov or by telephone at (775) 888-7894.

Past Editions of the NDOT QPL

NDOT typically publishes a QPL four times a year but may do so at any time to capture significant changes. If the QPL you are trying to find is no longer available on the NDOT website, please contact the Product Evaluation Coordinator to request the specific QPL you are looking for.

2022:	March 14
2021:	December 20, September 21, June 22, April 15, March 11,
2020:	December 10, September 17, June 11, April 1
2019:	December 31, September 17, July 22, May 2, March 29
2018:	December 31, December 17, September 26, July 2, June 30, April 18, March 28, February 9
2017:	December 27, October 2, June 27, April 25
2016:	December 6, September 30, June 22, May 2, April 13, March 17
2015:	May 14
2014:	December 24, September 9, June 9, February 7, January 3
2013:	September 10, June 25, February 8
2012:	December 7, September 18, May 17, April 5, March 2, February 8, January 4
2011:	December 5, November 29, October 14, September 23, August 8, August 3, July 22, June 9, June 2, May 27,
	April 14, April 6, April 5, March 31, March 29, March 21, January 25, January 6
2010:	December 10, October 28, August 23, July 20, July 7, June 7, May 7, April 15, March 2, February 22
2009:	December 3, October 8, June 22, May 1, April 14, March 24, March 17
2008:	November 12, November 4, September 3, July 16, June 2, April 4, March 31, March 6, January 22
2007:	November 27, November 20, September 14, August 10, July 6, May 21, March 30, February 21
2006:	November 14, October 23, August 1, June 22, May 22, May 8, March 28, March 23, February 21, January 19
2005:	November 10, August 29, February 9
2004:	None known
2003:	May 22, March 23
2002:	May 30
2001:	November 30

QPLs displayed in red were not previously displayed on the Product Evaluation webpage. While the Product Evaluation program welcomes inquires it can only provide a specific QPL that a product appeared on. It cannot answer questions regarding which products were used on a specific project or why one product was selected instead of another. Inquiries of that nature are best directed to the contractor who was awarded that work.

STATE OF NEVADA

STEVE SISOLAK GOVERNOR

TERRY REYNOLDS DIRECTOR

SHANNON M. CHAMBERS LABOR COMMISSIONER



Office of the Labor Commissioner 3300 West Sahara Avenue, Suite 225 Las Vegas, Nevada 89102 Phone: (702) 486-2650 Fax (702) 486-2660

Office of the Labor Commissioner 1818 College Parkway, Suite 102 Carson City, NV 89706 Phone: (775) 684-1890 Fax (775) 687-6409

2022 PREVAILING WAGE RATES WASHOE COUNTY

DATE OF DETERMINATION: October 1, 2021

APPLICABLE FOR PUBLIC WORKS PROJECTS OVER \$100,000 BID/AWARDED OCTOBER 1, 2021 THROUGH SEPTEMBER 30, 2022

Pursuant to Nevada Revised Statutes (NRS) section 338.030(9)(a), "If the contract for a public work: (a) Is to be awarded pursuant to a competitive bidding process, the prevailing wages in effect at the time of the opening of the bids for a contract for a public work must be paid until the completion or termination of the contract or for the 36 months immediately following the date on which the bids were opened, whichever is earlier." For contracts not awarded pursuant to competitive bidding, please see NRS section 338.030(9)(b). However, if a project exceeds 36 months new wage rates may apply pursuant to NRS section 338.030(9)(10). Prevailing Wage Rates may be adjusted based on Collective Bargaining Agreements (CBA's) and adjustments to those agreements. (See NRS 338.030)

PREVAILING WAGE DETERMINATIONS - NRS 338.030 subsection 7, the wages so determined must be:

(a) Issued by the Labor Commissioner on October 1 of the odd-numbered year in which the survey was conducted and, except as otherwise provided in subsection 8, remain effective for 2 years after that date; and (b) Made available by the Labor Commissioner to any public body which awards a contract for any public work.

Senate Bill 243 passed during the 80th Nevada Legislative Session (2019) and set forth in NRS section 338.025, now requires the Labor Commissioner to calculate the Prevailing Wage Rates by region. NRS section 338.025 Prevailing wage regions. For the purpose of determining the prevailing rate of wages pursuant to NRS section 338.030, four prevailing wage regions are hereby established in this State as follows:

- 1. The Washoe Prevailing Wage Region consisting of Washoe County;
- 2. The Northern Rural Prevailing Wage Region consisting of Carson City and the counties of Churchill, Douglas, Elko Eureka, Humboldt, Lander, Lyon, Mineral, Storey, Pershing and White Pine;
- 3. The Clark Prevailing Wage Region consisting of Clark County; and
- 4. The Southern Rural Prevailing Wage Region consisting of the counties of Esmeralda, Lincoln and Nye.

OBJECTIONS TO PREVAILING WAGE DETERMINATIONS – NRS section 338.030 subsection 2. Objections to the Prevailing Wage Determinations must be submitted within 30 days after the Prevailing Wage Determinations are issued.

Pursuant to NRS section 338.030 subsection 8, the Labor Commissioner will review the prevailing wage rates in each even-numbered year to determine if adjustments should be made.

As <u>Amendments/Revisions</u> are made to the wage rates, they will be posted on the website for each respective Region. Please review regularly for any Amendments/Revisions that are posted or contact our offices directly for further assistance.

Air Balance Technician	4
Alarm Installer	<u>5</u>
Boilermaker	6
Bricklayer	7
Carpenter	8
Cement Mason	9
Electrician - Communication Technician	10
Electrician - Lineman	
Electrician – Neon Sign	
Electrician - Wireman	1 <u>5</u>
Elevator Constructor	16
Fence Erector	1 <u>8</u>
Flagperson	1 <u>9</u>
Floorcoverer	20
Glazier	21
Highway Striper	22
Hod Carrier-Brick Mason	
Hod Carrier – Plasterer Tender	24
Ironworker	26
Laborer	29
Lubrication And Service Engineer (Mobile And Grease Rack)	4 <u>6</u>
Mechanical Insulator	31
Millwright	32
Operating Engineer	
Operating Engineer – Steel Fabricator & Erector	34
Operating Engineer – Piledriver	3 <u>5</u>
Painter	
Piledriver (Non-Equipment)	39
Plasterer	
Plumber/Pipefitter	41
Refrigeration	42
Roofer	<u>43</u>
Sheet Metal Worker	
Soils and Material Tester	46
Sprinkler Fitter	46
Surveyor	
Taper	
Tile/Terrazzo Worker/Marble Mason Finisher	49
Tile/Terrazzo Worker/Marble Mason	49
Traffic Barrier Erector	51
Truck Driver	52
Well Driller	54
Group Classifications	
Labor Group Classifications	55
Onerating Engineers	50

NRS section 338.010 subsection (25) "Wages" means:

- a) The basic hourly rate of pay; and
- b) The amount of pension, health and welfare, vacation and holiday pay, the cost of apprenticeship training or other similar programs or other bona fide fringe benefits which are a benefit to the worker.

NRS section 338.035 Bona Fide Fringe Benefits - Discharge of part of obligation of contractor or subcontractor engaged on public work to pay wages by making certain contributions in name of workman. "Bona fide fringe benefit" means a benefit in the form of a contribution that is made not less frequently than monthly to an independent third party pursuant to a fund, plan or program: (a) Which is established for the sole and exclusive benefit of a worker and his or her family and dependents; and (b) For which none of the assets will revert to, or otherwise be credited to, any contributing employer or sponsor of the fund, plan or program. The term includes, without limitation, benefits for a worker that are determined pursuant to a collective bargaining agreement and included in the determination of the prevailing wage by the Labor Commissioner pursuant to NRS section 338.030.

Please see NRS sections 338.010, 338.020, and 338.035 and Nevada Administrative Code (NAC) sections 338.0097 and 338.092 through 338.100 for further details on "Bona fide fringe benefits" and reporting requirements and exceptions.

Job Descriptions for Recognized Classes of Workers

Regarding job descriptions for public works projects, please take notice of the following:

- 1. The job description links have been redacted to include ONLY the scope of work for the craft.
- 2. Pursuant to NAC section 338.0095(1)(a) A worker employed on a public work must be paid the applicable prevailing rate of wage for the type of work that the worker actually performs on the public work and in accordance with the recognized class of the worker.
- 3. The work description for a particular class is not intended to be jurisdictional in scope.
- 4. Any person who believes that a type of work is not classified, or who otherwise needs clarification pertaining to the recognized classes or job descriptions, shall contact the Labor Commissioner in writing for a determination of the applicable classification and pay rate for a particular type of work.
- 5. The job descriptions set forth or referenced herein supersede any, and all descriptions previously agreed upon by the Labor Commissioner in any settlement agreements or stipulations arising out of contested matters.
- 6. The following specific provisions, where applicable, shall prevail over any general provisions of the job descriptions:
 - Amendments to the prevailing wage determinations.
 - Group Classifications and/or descriptions recognized by the Labor Commissioner and included with wage determinations for a particular type of work in a particular county.

Zone Rates

The zone rate has been added to each applicable craft.

Premium Pay Premium pay for hours worked in excess of a shift of 8 hours or 12 hours, or such other time increment set forth in the Collective Bargaining Agreement or on a weekend or holiday.

Craft: AIR BALANCE TECHNICIAN (Union Rate)

Prevailing wage rates include the base rate as well as all applicable fringes

Air Balance Technician Journeyman	68.43
Air Balance Technician-Foreman	72.45
Air Balance Technician-General Foreman	76.47

ADD ZONE RATE

In addition to AIR BALANCE rates add the applicable amounts per hour, calculated based on a road from the courthouse in Reno, Nevada:

Zone 1	0 to 75 miles	\$0.00
Zone 2	75 to 100 miles	\$5.00
Zone 3	Over 100 miles	\$10.00 the employee shall be provided reasonable lodging and meal expenses.

ADD PREMIUM PAY

All hourly rates are subject to Over Time (One and one half 1 ½) of the Regular rate:

- 1. For all hours worked over Eight (8) Hours in one day or shift.
- 2. For the first Eight (8) Hours work on Saturday.

All hourly rates are subject to Double Time of the Regular Rate:

- 1. For all hours worked over Ten (10) Hours in one day or shift.
- 2. For all hours worked over Eight (8) Hours on Saturday.
- 3. For all hours worked on Sunday, New Year's Day, President's Day, Memorial Day, Independence Day, Labor Day, Nevada Day, Thanksgiving Day, Day after Thanksgiving, Day before Christmas, and Christmas Day.

RECOGNIZED HOLIDAYS

New Year's Day, President's Day, Memorial Day, Independence Day, Labor Day, Nevada Day, Thanksgiving Day, Day after Thanksgiving, Day before Christmas, and Christmas Day

JOB DESCRIPTION: Excerpt from Sheet Metal Local 26 Collective Bargaining Agreement

(a) manufacture, fabrication, assembling, handling, erection, installation, dismantling, conditioning, adjustment, alteration, repairing and servicing of all ferrous or nonferrous metal work and all other materials used in lieu thereof and of all HVAC systems, air veyor systems, exhaust systems, and air-handling systems regardless of material used including the setting of all equipment and all reinforcements in connection therewith; (b) all lagging over insulation and all duct lining; (c) testing and balancing of all air-handling equipment and duct work; (d) the preparation of all shop and field sketches whether manually drawn or computer assisted used in fabrication and erection, including those taken from original architectural and engineering drawings or sketches; (e) metal roofing; and (f) all other work included in the jurisdictional claims of International Association of Sheet Metal, Air, Rail and Transportation Workers.

Craft: ALARM INSTALLER (Non-Union Rate)

Prevailing wage rates include the base rate as well as all applicable fringes

Alarm Installer	2.	. 7	7	7	7
-----------------	----	-----	---	---	---

JOB DESCRIPTION:

Includes but is not limited to:

- 1. Installing or testing electrical protective signaling systems used to provide notification of fire, burglary or other irregularities on the premises of the subscriber of the system;
- 2. Installing of wiring and signaling units;
- 3. Repairing electrical protective signaling systems
- 4. Starting up, programming and documenting systems;

Craft: BOILERMAKER (Union Rate) Prevailing wage rates include the base rate as well as all applicable fringes

Boilermaker	65.94
Boilermaker Foreman	
Boilermaker General	

ADD PREMIUM PAY

Premium pay for hours worked in excess of a shift of 8 hours or 12 hours or such other time increment set forth in the Collective Bargaining Agreement or on a weekend or holiday.

JOB DESCRIPTION:

Includes but is not limited to:

- 1. Constructing, assembling, maintaining and repairing stationary steam boilers and boiler house auxiliaries;
- 2. Aligning structures or plate sections to assemble boiler frame tanks or vats;
- 3. Assisting in the testing of assembled vessels, directing cleaning of boilers and boiler furnaces;
- 4. Inspecting and repairing boiler fittings, including, without limitation, safety valves, regulators, automatic-control mechanisms, water columns and auxiliary machines.

Craft: BRICKLAYER (Union Rate) Prevailing wage rates include the base rate as well as all applicable fringes

Bricklayer Journeyman	46.91
Bricklayer Foreman	48.16

Add Zone pay

Zone	75 miles and Over	\$8.13
------	-------------------	--------

ADD PREMIUM PAY

One and one half $(1 \frac{1}{2})$ the regular straight time hourly rate shall be paid:

- 1. For all hours worked over eight (8) hours in one day or shift.
- 2. For any hours worked on Saturday from midnight to midnight.

Double the regular straight time hourly rate shall be paid for all time:

- 1. For all hours worked over twelve (12) hours in one day or shift.
- 2. For any hours worked on Sunday from midnight to midnight.
- 3. For any hours worked on holidays from midnight to midnight.

RECOGNIZED HOLIDAYS

New Year's Day, Memorial Day, 4th of July, Labor Day, Admission Day, Thanksgiving Day, Day after Thanksgiving Day, Christmas Day.

<u>JOB DESCRIPTION:</u> Excerpt from Agreement between No, NV Masonry Contractors and LIUNA Local 169

This shall apply to and cover the work of Brick/Block Masonry, Stone Masonry, Artificial Masonry Marble Masonry.

Craft: CARPENTER (Union Rate)

Prevailing wage rates include the base rate as well as all applicable fringes

Carpenter Journeyman	53.16
Carpenter Foreman	56.52
Carpenter General Foreman	60.22

ADD ZONE RATE

(Building and Heavy Highway and Dam Construction)

In addition to CARPENTER rates add the applicable amounts per hour, calculated from the Washoe County Courthouse:

Zone 1	0 to 75 miles	\$0.00 (Road miles from the Washoe County Courthouse)
Zone 2	75 to 150 miles	\$4.00
Zone 3	150 to 300 miles	\$5.00
Zone 4	Over 300 miles	\$6.00

ADD PREMIUM PAY

Any work performed over eight (8) hours per day and on Saturdays shall be compensated at time and one-half (1-1/2x) the appropriate hourly rate. All work performed on Sundays, holidays and over twelve (12) hours in one (1) day shall be compensated at two times (2x) the appropriate hourly rate. In the event a day's work is lost because of severe weather conditions or major mechanical breakdown, work may be performed on a voluntary basis on a Saturday at the straight time hourly rate for eight (8) hours provided the straight time hours worked in one (1) week do not exceed forty (40) hours.

RECOGNIZED HOLIDAYS

New Year's Day, Memorial Day, 4th of July, Labor Day, Admission's Day, Thanksgiving Day, the Friday after Thanksgiving, Christmas Day.

JOB DESCRIPTION Excerpt from Southwest Regional Council of Carpenters and Affiliated Local Unions Master Labor Agreement

- (1) All building construction, including but not limited to the construction, erection, alteration, repair, modification, demolition, addition, or improvement in whole or in part of any building structure. All rigging of Carpenters', and Piledrivers' materials.
- (2) All heavy, highway and engineering construction, including but not limited to the construction, improvement, modification and demolition of all or any part of the streets, highways, bridges, viaducts, railroads, tunnels, airports, water supply, irrigation, flood control and draining systems, sewers and sanitation projects, dams, power houses, refineries, aqueducts, canals, river and harbor projects, wharves, docks, breakwaters, jetties, quarrying of breakwaters or rip rap stone or operations incidental to such heavy construction work and whether such work is above or below the water line level.
- (3) The character of such work covered by this Agreement shall include but not be limited to all carpenter, concrete form work, shoring, drywall, metal stud, drywall finishing, plaster, scaffold, modular furniture, trade show work, insulation, acoustical, and lathing work on such construction
- (4) All interior and/or exterior wall finish work, including EIFS and other wet wall finish work.

Craft: CEMENT MASON (Union Rate)

Prevailing wage rates include the base rate as well as all applicable fringes

Cement Mason -	Journeyman	47.12
Cement Mason -	Foreman	50.57

ADD ZONE RATE

In addition to CEMENT MASON rates add the applicable amounts per hour, calculated from the Reno Post Office, 50 So. Virginia St., Reno, Nevada:

Zone 1	0 to 90 miles	\$0.00
Zone 2	over 90 miles	\$6.00

ADD PREMIUM PAY

OVERTIME – Any worked performed over eight (8) hours per day shall be compensated at time and one half the hourly rate. All work performed after twelve (12) consecutive hours shall be paid at double the hourly rate. All worked performed on Saturdays shall be compensated at time and one half the hourly rate. All Sunday and Holiday work shall be paid for at double time.

RECOGNIZED HOLIDAYS

New Year's Day, Memorial Day, Independence Day, Labor Day, Admissions Day, Thanksgiving Day and the following Friday following Thanksgiving Day, and Christmas

JOB DESCRIPTIONS

- 1. All building construction, including but not limited to the construction, erection, alteration, repair, modification, demolition, addition, or improvement in whole or in part of any building structure.
- 2. All heavy, highway and engineering construction, including but not limited to construction, improvement, modification, demolition, of all or any part of streets and highways (including sidewalks, curbs and gutters), bridges, viaducts, rail roads, tunnels, airports, water supply, irrigation, flood control and drainage systems, sewers and sanitation projects, dams, power houses, refineries, aqueducts, canals, river and harbor projects, wharves, docks, breakwaters, jetties, quarrying of breakwater or rip-rap stone, or operation incidental to such heavy construction work.
- 3. The work to be performed by Cement Masons shall include but not be limited to the following, when tools of the Cement Masons trade are used or required:

Setting screeds, screed pins, curb forms and curb and gutter forms, rodding, spreading and tamping concrete, hand application of curing compounds, applying topping (wet or dry) colors or grits; using Darby and push floats, hand troweling or hand floating; marking edging, brooming or brushing, using base cove or step tools; chipping, and stoning, patching or sacking; dry packing; spreading and finishing gypsum, operating mechanical finishers (concrete) such as Clary, Jackson, Bidwell Bridge Deck Paver or similar types; grinding machines; troweling machines, floating machines powered concrete saws; finishing of epoxy and resin materials, bush hammering and exposed finishes for architectural work.

Operation of skill saw, chain saw, Laser Screed, Laser Level, Curb and Slipform machines, Epoxy Type Injection pumps, stamps or other means of texturing, any new devices, which are beneficial to the construction of or with concrete or related products.

Craft: ELECTRICIAN COMMUNICATION TECHNICIAN (Union Rate)

Prevailing wage rates include the base rate as well as all applicable fringes

Communication Installer	41.15
Communication Technician	45.78
Senior Technician	48.87

ADD ZONE RATE

In addition to Electrician Communication Tech rates add the applicable amounts per hour, calculated from the Washoe County Courthouse:

Zone 1	0 to 70 miles	\$0.00
Zone 2	70 to 90 miles	\$8.00
Zone 3	90 miles and over	\$10.00

ADD PREMIUM PAY

One and one half (1 ½) the regular straight time hourly rate shall be paid:

- 1. For all hours worked over eight (8) hours in one day or shift.
- 2. For the first eight (8) hours worked on Saturday

Double the regular straight time hourly rate shall be paid for all time:

- 1. For all hours worked over eight (10) hours in one day or shift.
- 2. For any hours worked on Sunday
- 3. For any hours worked on Holidays

Shift Rates

- 1. Swing shift to be paid at seventeen-point three (17.3) percent the regular straight time rate for hours between 4:30 p.m. and 1:00 a.m.
- 2. Graveyard shift to be paid at thirty-one-point four (33.4) percent the regular straight time rate for hours between 12:30 a.m. and 9:00 a.m.
- 3. Shifts are established for at least five (5) consecutive days or double the regular straight time rate shall be paid.

JOB DESCRIPTION:

The work covered by this Agreement shall include the installation testing, service and maintenance, of the following systems which utilize the transmission and/or transference of voice, sound, vision and digital for commercial, education, security and entertainment purposes for the following: TV monitoring and surveillance, background-foreground music, intercom and telephone interconnect, inventory control systems, microwave transmission, multi-media, multiplex, nurse call system, radio page, school intercom and sound, burglar alarms and low voltage master clock systems.

A. SOUND AND VOICE TRANSMISSION/TRANSFERENCE SYSTEMS 1. Background-foreground music 2. Intercom and telephone interconnect systems 3. Telephone systems 4. Nurse call systems 5. Radio page systems 6. School intercom and sound systems 7. Burglar alarm systems 8. Low-voltage

^{**}Note – Double the straight time rate is the max rate paid. (No pyramiding of overtime rates)

master clock systems 9. Multi-media/multiplex systems 10. Sound and musical entertainment systems 11. RF Systems 12. Antennas and Wave Guide

- B. FIRE ALARM SYSTEMS * 1. Installation, wire pulling and testing
- C. Television and Video Systems 1. Television monitoring and surveillance systems 2. Video security systems 3. Video entertainment systems 4. Video educational systems 5. Microwave transmission systems 6. CATV and CCTV
- D. Security Systems 1. Perimeter security systems 2. Vibration sensor systems 3. Card access systems 4. Access control systems 5. Sonar/Infrared monitoring equipment
- E. COMMUNICATION SYSTEMS THAT TRANSMIT OR RECEIVE INFORMATION AND/OR CONTROL SYSTEMS THAT ARE INTRINSIC TO THE ABOVE LISTED SYSTEMS (IN THE SCOPE) 1. SCADA (Supervisory Control and Data Acquisition) 2. PCM (Pulse Code Modulation) 3. Inventory Control Systems 4. Digital Data Systems 5. Broadband and Baseband and Carriers 6. Point of Sale Systems 4.7. VSAT Data Systems 8. Data Communication Systems 9. RF and Remote-Control Systems 10. Fiber Optic Data Systems

Craft: ELECTRICIAN LINEMAN/GROUNDMAN/HEAVY EQUIPMENT OPERATOR (Union Rate)

Prevailing wage rates include the base rate as well as all applicable fringes

Electrician-Groundman	56.09
Lineman-Journeyman	81.13
Lineman-Foreman	87.80
Lineman-General Foreman	94.54
Lineman-Equipment Man	67.81

ADD ZONE RATE

Electrician Lineman/Groundman/Heavy Equipment Operator, rates, add the applicable amounts per Day, Road Miles from the Employee's Residence to the Reporting Location:

ADD PREMIUM PAY

Premium pay for hours worked in excess of a shift of 8 hours or 12 hours or such other time increment set forth in the Collective Bargaining Agreement or on a weekend or holiday.

RECOGNIZED HOLIDAYS

New Year's Day, Martin Luther King Holiday, President's Day, Memorial Day, Independence Day, Labor Day, Nevada Day, Veteran's Day, Thanksgiving Day, Day after Thanksgiving Day, Christmas Day.

JOB DESCRIPTION:

Outside, overhead and underground construction and maintenance work on electrical transmission lines, switch yards, substations and distribution systems which shall include:

- 1. Pole line work (whether built of wood, metal or other material): the digging and back-filling of holes for poles or anchors (by hand or mechanical equipment): the loading or unloading, handling, sorting and moving of materials; the assembly or erection of all materials including the guying, stringing of conductors and fiber optics or other work necessary on through to the ultimate completion of such pole work.
- 2. Steel or metal structures used for the purpose of carrying electrical wire, conductors, or equipment (this includes transmission towers, outdoor substations, switch racks, or similar electrical structures); the moving of men, tools or equipment; the loading or unloading, handling, sorting and moving of materials; the assembly and erection of all materials used on the job site, including the assembly of the grillage and foundations, on through to the ultimate completion of such structures. Work covered shall include the grounding of all such structures except the bonding of stub-angle to rebar cage; the stringing and installation of wires, cables and insulators or other electrical equipment suspended from structure; also the handling and placing of transformers or O.C.B.'s and other related electrical equipment.

The moving of men, tools or equipment; the loading or unloading, handling, sorting and moving of materials; the assembly of all electrical materials on race-ways such as ducts, shall be performed by workmen under the Agreement. This shall also include CIC (cable in conduit), CC (coiliable conduit), the placing of fish wire, the pulling of cables or wires through such race-ways, installing and making up of termination and the splicing of such conductors.

Street lighting systems where such work properly comes under the outside jurisdiction shall be handled in the same manner as pole line construction.

Installing and maintaining the catenary and trolley work and bonding of rails shall be handled in the same manner as pole line, and steel construction.

In connection with all of the above items, it is understood the scope of this Agreement shall include not only new installation work but shall also govern the repair, maintenance or dismantling of such structures, lines or equipment; the handling and operating of all equipment used to transport men, tools and/or materials on the job site as well as the equipment used to move, raise or place materials used in the Outside Branch of the Electrical Industry shall be performed by workmen under this Agreement unless otherwise excluded herein.

Craft: ELECTRICIAN – NEON SIGN (Non-Union Rate)

Prevailing wage rates include the base rate as well as all applicable fringes

Licotriolari (1001) Olgir Godino yinari	trician Neon Sign Journeyman	35.9	92
---	------------------------------	------	----

ELECTRICIAN-NEON SIGN, includes but is not limited to:

- 1. Installing, servicing and repairing plastic, neon and illuminated signs;
- 2. Ascending ladders or operating hydraulic or electric hoist to install, service, or examine sign to determine cause of malfunction;
- 3. Wiring, rewiring or removing defective parts and installing new parts using electrician's tools;
- 4. Removing sign or part of sign for repairs, such as structural fabrication, scroll repair, or transformer repair;

Craft: ELECTRICIAN WIREMAN (Union Rate)

Prevailing wage rates include the base rate as well as all applicable fringes

Wireman	63.45
Wireman-Cable Splicer	
Wireman Forman	
Wireman General Foreman	72.20

ADD ZONE RATE

In addition to ELECTRICIAN-Wireman, rates, add the applicable amounts per hour, calculated from Washoe County Courthouse, Reno Nevada:

Zone 1	0 to 70 miles	\$0.00
Zone 2	70 to 90 miles	\$8.00
Zone 3	90 miles and over	\$10.00

ADD PREMIUM PAY

Premium pay for hours worked in excess of a shift of 8 hours or 12 hours or such other time increment One and one half (1 ½) the regular straight time hourly rate shall be paid:

- 1. For all hours worked over eight (8) hours in one day or shift.
- 2. For the first eight (8) hours worked on Saturday

Double the regular straight time hourly rate shall be paid for all time:

- 3. For all hours worked over ten (10) hours in one day or shift.
- 4. For any hours worked on Sunday
- 5. For any hours worked on Holidays

Shift Rates

- 1. Swing shift to be paid at seventeen-point three (17.3) percent the regular straight time rate for hours between 4:30 p.m. and 1:00 a.m.
- 2. Graveyard shift to be paid at thirty-one-point four (33.4) percent the regular straight time rate for hours between 12:30 a.m. and 9:00 a.m.
- 3. Shifts are established for at least five (5) consecutive days or double the regular straight time rate shall be paid.

RECOGNIZED HOLIDAYS

New Year's Day, Memorial Day, Independence Day, Labor Day, Admission Day, Veteran's Day, Thanksgiving Day, Friday following Thanksgiving Day, Christmas Day.

JOB DESCRIPTION: Excerpt from Agreement between NECA and Local Union 401, IBEW

All electrical construction, installation, or erection work including fabrication or prefabrication of boxes, brackets, bends and nipples and all electrical maintenance thereon including the final running tests. This shall include the installation and maintenance of temporary wiring and the installation of all electrical lighting, heat and power equipment, installation of all raceway systems, including underground conduits and all supports, underground utility conduits, photovoltaic power generation systems, wind power generation systems and geothermal power generating systems. Further all salvage of electrical work shall be included.

^{**}Note – Double the straight time rate is the max rate paid. (No pyramiding of overtime rates)

Craft: ELEVATOR CONSTRUCTOR (Union Rate)

Prevailing wage rates include the base rate as well as all applicable fringes

Elevator	Constructor-Journeym	nan Mechanic		 113.70
Elevator	Constructor-Journeym	nan Mechanic In	Charge	 123.43

ADD PREMIUM PAY

Work performed on Construction Work on Saturdays, Sundays and before and after 30 the regular working day on Monday to Friday, inclusive, shall be classed as overtime, and paid for at double the rate of single time.

RECOGNIZED HOLIDAYS

New Year's Day, Memorial Day, Independence Day, Labor Day, Nevada Day, Veteran's Day, Thanksgiving Day, Day after Thanksgiving Day, Christmas Day.

JOB DESCRIPTION: Excerpt from Agreement of International Union of Elevator Constructors

The handling and unloading of all equipment coming under the jurisdiction of the Elevator Constructor, from the time such equipment arrives at or near the building site, shall be handled and unloaded by the Elevator Constructors. Mechanical equipment such as a forklift or truck mounted swing boom may be used by the Elevator Constructors. A derrick, crane or material hoist can be used under the supervision of Elevator Constructors to handle and unload the heavy material described in Par. 5(a). Where unusual conditions are expected to exist prior to delivery of equipment at or near the building site in regard to handling and unloading of equipment in the primary or secondary jurisdiction of the local union, the Company shall contact the Local's Business Representative to make appropriate arrangements for the handling and unloading of such equipment. In areas outside the jurisdiction of the local union, the Company shall contact the Regional Director.

- (b) The erecting and assembling of all elevator equipment to wit: electric, hydraulic, steam, belt, dumbwaiters, residence elevators, parking garage elevators (such as Bowser, Pigeon Hole, or similar types of elevators), shuttles, compressed air and handpower, automatic people movers, monorails, airport shuttles and like-named devices used in the transportation of people for short distances of travel (less than 5 miles), as well as vertical reciprocating conveyor systems.
- (c) It is understood and agreed that the preassembly of all escalators, moving stairways and link belt carriers that may be done in the factory shall include the following:
- 1. Truss or truss sections with tracks, drive units, machines, handrail drive sheaves, drive chains, skirts on the incline sections but not curved sections, step chains and steps installed and permanently aligned.
- 2. Balustrade brackets may be shipped attached but not aligned.
- 3. Setting of all controllers and all wiring and conduit from the controller.

All other work on escalators, moving stairways and link belt carriers shall be performed in the field before or after the truss or truss sections are joined and/or hoisted and placed in permanent position. This includes any and all work not done in the factory. The erecting and assembly of all theater stage and curtain elevator equipment and guides and rigging thereto, organ consoles and orchestra elevators

- (d) All wiring, conduit, and raceways from main line feeder terminals on the controller to other elevator apparatus and operating circuits. Controllers are not to be shipped from the factory with extended wiring attached thereto.
- (e) The erecting of all guide rails.
- (f) The installation of all grating under the control of the Company. The installation of all counterweight screens, overhead work, either wood or iron, and all material used for mounting of elevator apparatus in machine room, overhead or below.
- (g) The drilling of overhead beams for attaching machines, sheaves, kick angles, and all other elevator equipment.
- (h) The setting of all templates.
- (i) All foundations, either of wood or metal, that should take the place of masonry.
- (j) The assembly of all cabs complete.
- (k) The installation of all indicators.
- (1) The erecting of all electrical or mechanical automatic or semi-automatic gates complete.
- (m) The hanging of all automatic or semi-automatic elevator hoistway doors, together with the installation of hangers and tracks.
- (n) The installation of all devices for opening and closing and locking of elevator car and hoistway doors and gates.
- (o) The drilling of doors for mounting of closing devices.
- (p) The drilling of angle supports for mounting of closing devices except one template hole.
- (q) The drilling of sills for sill trips.
- (r) The operating of temporary cars.
- (s) The setting of all elevator pressure open or pit tanks.
- (t) The setting of hydraulic power units (power units include: motor, pump, drive valve system, internal piping, muffler, internal wiring, controller and tank). Where power units arrive in parts, they shall be assembled at the job site. The wiring and piping to and between multiple hydraulic power units shall be performed at the job site.
- (u) All air cushions with the exception of those built of brick or those put together with hot rivets.
- (v) Landing door entrances.

Craft: FENCE ERECTOR (Union Rate)

Prevailing wage rates include the base rate as well as all applicable fringes

Fence E	Erector	43	.9	18
000 =				_

ADD ZONE RATE

In addition to FENCE ERECTOR rates add the applicable amounts per hour, calculated based on a <u>road</u> miles from either the Carson City Courthouse or the Washoe County Courthouse:

Zone 1	0 to 75 miles	\$0.00
Zone 2	75 to 150 miles	\$4.00
Zone 3	150 to 300 miles	\$5.00
Zone 4	300 miles or over	\$6.00

ADD PREMIUM PAY

One and one half $(1 \frac{1}{2})$ the regular straight time hourly rate shall be paid:

- 1. For all hours worked over eight (8) hours in one day or shift.
- 2. For any hours worked on Saturday from midnight to midnight.

Double the regular straight time hourly rate shall be paid for all time:

- 1. For all hours worked over twelve (12) hours in one day or shift.
- 2. For any hours worked on Sunday from midnight to midnight.
- 3. For any hours worked on holidays from midnight to midnight.

RECOGNIZED HOLIDAYS

If any of these holidays fall on Sunday, the Monday following shall be considered a Holiday. New Year's Day, President's Day, Memorial Day, Independence Day, Labor Day, Veteran's Day, Thanksgiving Day, Day after Thanksgiving Day, Christmas Day.

JOB DESCRIPTION:

Includes but is not limited to:

- 1. Erecting or repairing chain link, wooden, tortoise, wire/wire mesh, or temporary fencing;
- 2. Mixing and pouring concrete around bases of posts and tamping soil into post hole to embed post;
- 3. Digging post holes with a spade, post hole digger or power-driven auger;
- 4. Aligning posts through the use of lines or by sighting;
- 5. Verifying vertical alignment of posts with a plumb bob or spirit level;

Craft: FLAG PERSON (Union Rate)

Prevailing wage rates include the base rate as well as all applicable fringes

Flag	Person	40	8.0
riag	Person	40	,

ADD ZONE RATE

In addition to FLAG PERSON add the applicable amounts per hour, calculated based on a road miles from either the Carson City Courthouse or the Washoe County Courthouse:

Zone 1	0 to 75 miles	\$0.00
Zone 2	75 to 150 miles	\$4.00
Zone 3	150 to 300 miles	\$5.00
Zone 4	300 miles or over	\$6.00

ADD PREMIUM PAY

One and one half (1 ½) the regular straight time hourly rate shall be paid:

- 1. For all hours worked over eight (8) hours in one day or shift.
- 2. For any hours worked on Saturday from midnight to midnight.

Double the regular straight time hourly rate shall be paid for all time:

- 1. For all hours worked over twelve (12) hours in one day or shift.
- 2. For any hours worked on Sunday from midnight to midnight.
- 3. For any hours worked on holidays from midnight to midnight.

RECOGNIZED HOLIDAYS

If any of these holidays fall on Sunday, the Monday following shall be considered a Holiday. New Year's Day, Memorial Day, 4th of July, Labor Day, Admission Day, Thanksgiving Day, Day after Thanksgiving Day, Christmas Day

JOB DESCRIPTION

FLAG PERSON, includes but is not limited to:

- 1. Directing movement of vehicular traffic through construction projects;
- 2. Distributing traffic control signs and markers along site in designated pattern;
- 3. Informing drivers of detour routes through construction sites;

Craft: FLOOR COVERER (Union Rate)

Prevailing wage rates include the base rate as well as all applicable fringes

Floor Coverer Journeyman	49.19
Floor Coverer Foreman	51.46

ADD PREMIUM PAY

Shift work

1. \$2.00 per hour will be added to the taxable net wage to shift schedule of hours worked between 6:00 p.m. and 6:00 a.m.

One and one half $(1 \frac{1}{2})$ time -shall be calculated using one (1) hour of the taxable net wage and one half (1/2) the base wage, to be paid for all time:

- 1. For all hours worked over ten (10) hours in one day or shift.
- 2. For any hours worked on Saturday from midnight to midnight

Double time -shall be calculated using one (1) hour of the taxable net wage and one (1) of the base wage, to be paid for all time:

- 1. For any hours worked on Sunday from midnight to midnight
- 2. For any hours worked on holidays from midnight to midnight

RECOGNIZED HOLIDAYS

New Year's Day, Memorial Day, Independence Day, Labor Day, Admissions Day, Thanksgiving Day, Day after Thanksgiving Day, Christmas Day.

<u>JOB DESCRIPTION:</u> Excerpt from Agreement between Painters and Allied Trades DC 16 and Independent Flooring Contractors of No Nevada

Measuring, cutting, fabricating, fitting, installing to be cemented, tacked or otherwise applied to its base wherever it may be, all materials whether used either as a decorative covering or as an acoustical appliance such as carpets of all types and designs, wall carpets, sheet rubber, sheet vinyl, cork carpet, rubber tile, asphalt tile, tile, cork tile, linoleum tile, mastic in sheets or the tile from vinyl tile, interlocking tile, laminate flooring, engineered wood, hardwood, composition in sheet or tile form and all derivatives of above; the fittings of all devices for the attachment of the above materials and the fitting of all decorative or protective trim to and adjoining the above materials which shall include the drilling and plugging of holes and attaching of strips, slats, nosing, etc. on any base where the above materials are to be installed, or applied, such as drilling, plugging, slating, and slating for installing or fastening of carpet, the installing of all nosing, cap strips, corner beads and edging of any material and the preparatory work of the craft for all of the aforesaid. Also, the cleaning of rugs, carpets, and drapery hanging, make-up and the installation of drapes, the spraying and/or rolling of adhesives as required for double stick installation and carpet tiles.

Craft: GLAZIER (Non-Union Rate)

Prevailing wage rates include the base rate as well as all applicable fringes

Glazier Journeyman	24.	.4	19
--------------------	-----	----	----

JOB DESCRIPTION:

Includes but is not limited to:

- 1. Installing, setting, cutting, preparing, or removal of glass, or materials used in lieu thereof, including, without limitation, in windows, doorways, showers, bathtubs, skylights and display cases;
- 2. Installing glass on surfaces, including, without limitation, fronts of buildings, interior walls and ceilings;
- 3. Installing pre-assembled framework for windows and doors designed to be fitted with glass panels, including stained glass windows by using hand tools;
- 4. Loading and arranging of glass on trucks at the site of the public work;

Craft: Highway Striper (Union Rate)

Prevailing wage rates include the base rate as well as all applicable fringes

Highway	Striper4	1 6.48
Highway	Striper Foreman	1 6.98

ADD ZONE RATE

In addition to HIGHWAY STRIPER rates add the applicable amounts per hour, calculated based on a road miles from either the Carson City Courthouse or the Washoe County Courthouse:

Zone 1	0 to 75 miles	\$0.00
Zone 2	75 to 150 miles	\$4.00
Zone 3	150 to 300 miles	\$5.00
Zone 4	300 miles or over	\$6.00

ADD PREMIUM PAY

One and one half $(1 \frac{1}{2})$ the regular straight time hourly rate shall be paid:

- 1. For all hours worked over eight (8) hours in one day or shift.
- 2. For any hours worked on Saturday from midnight to midnight.

Double the regular straight time hourly rate shall be paid for all time:

- 1. For all hours worked over twelve (12) hours in one day or shift.
- 2. For any hours worked on Sunday from midnight to midnight.
- 3. For any hours worked on holidays from midnight to midnight.

RECOGNIZED HOLIDAYS

If any of these holidays fall on Sunday, the Monday following shall be considered a Holiday. New Year's Day, Memorial Day, 4th of July, Labor Day, Admission Day, Thanksgiving Day, Day after Thanksgiving Day, Christmas Day.

JOB DESCRIPTION:

Includes but is not limited to:

- 1. Painting highways, streets and parking surfaces by using manually propelled or mechanically propelled machines, brushes, rollers or spray guns;
- 2. Installing any device or application of any material used in lieu of paint for traffic direction, including, without limitation, buttons, tapes, plastics, rumble bars and other similar materials;

Craft: Hod Carrier-Brick Mason Tender (Union Rate)

Prevailing wage rates include the base rate as well as all applicable fringes

Brick Mason Journeyman	44.23
Brick Mason Foreman	44.63

ADD ZONE RATE

In addition to Hod Carrier Brick Mason Tender rates add the applicable amounts per hour, calculated based on road miles from the Washoe County Courthouse:

Zone 75 miles and Over \$8.13

ADD PREMIUM PAY

One and one half (1 ½) the regular straight time hourly rate shall be paid:

- 1. For all hours worked over eight (8) hours in one day or shift.
- 2. For any hours worked on Saturday from midnight to midnight.

Double the regular straight time hourly rate shall be paid for all time:

- 1. For all hours worked over twelve (12) hours in one day or shift.
- 2. For any hours worked on Sunday from midnight to midnight.
- 3. For any hours worked on holidays from midnight to midnight.

RECOGNIZED HOLIDAYS

If any of these holidays fall on Sunday, the Monday following shall be considered a Holiday. New Year's Day, Memorial Day, 4th of July, Labor Day, Admission Day, Thanksgiving Day, Day after Thanksgiving Day, Christmas Day.

JOB DESCRIPTION: Excerpt from Agreement between No, NV Masonry Contractors and LIUNA Local 169

Conveying of all materials used by the Brick and Stone Masons from the first point of delivery to the Mechanic whether done manually or by a piece of machinery or equipment devised to replace the wheelbarrow or buggy, including but not limited to the forklift. The handling of Bricks, Blocks, mortar, or any other material to serve the bricklayer in any capacity building and dismantling scaffolds of any kind or type used by Bricklayers for masonry work including but not limited to tower scaffolds, access scaffolds, or other specialty scaffolds, mixing and tempering mortar by hand and/or machine, mixing grout and cleaning up after the bricklayer, the repairing and maintenance of all equipment, either on the job or in the yard.

Craft: Hod Carrier-Plasterer Tender (Union Rate)

Prevailing wage rates include the base rate as well as all applicable fringes

Plasterer i	Tender-Journeyman	44.57
Plasterer '	Tender- Gun Tender	45.57
Plasterer ¹	Tender-Foreman	45.93

ADD ZONE RATE

In addition to: HOD CARRIER-PLASTERER TENDER rates add the applicable amounts per hour, calculated based on road miles from So. Virginia St., Reno, Nevada:

Zone 1	0 to 70 miles	\$0.00
Zone 2	70 miles and Over	\$8.00

ADD PREMIUM PAY

One and one half (1 ½) the regular straight time hourly rate shall be paid:

- 1. For all hours worked over eight (8) hours in one day or shift.
- 2. For any hours worked on Saturday from midnight to midnight.

Double the regular straight time hourly rate shall be paid for all time:

- 1. For all hours worked over twelve (12) hours in one day or shift.
- 2. For any hours worked on Sunday from midnight to midnight.
- 3. For any hours worked on holidays from midnight to midnight.

RECOGNIZED HOLIDAYS

If any of these holidays fall on Sunday, the Monday following shall be considered a Holiday. New Year's Day, Memorial Day, Fourth of July, Labor Day, Veteran's Day, Thanksgiving Day, Day after Thanksgiving Day, Christmas Day.

<u>JOB DESCRIPTION:</u> Excerpt from Agreement between Plasterers Contractors and LIUNA Local Union 169

Any Employee within the scope of this division tending or serving any other worker performing plasterers work, any plasterer, plasterers, or apprentices in any capacity performing plasterers work including but not limited to, handling and conveying of all materials after delivery used by plasters, including but not limited to, inside finish coat, outside finish coat, brown coat, scratch coat, sprayed or trawled on fireproofing, EIFS systems, and other materials or systems for the same or similar purpose whether done manually or by a piece of machinery or equipment devised to replace the wheelbarrow or buggy, including but not limited to the forklift, tusky hoist, and rigging and signaling for cranes to the point or points of application or installation, making mixing and preparing after delivery all materials used by plasters, whether by hand or machine including but not limited to mixers, pumps for plaster or fire proofing, plaster, finish coats, fireproofing, including Monocoat, Cafco or other materials for the same or similar use, moving any rolling scaffolding, building and handling all necessary trestle, scaffolding and planking of scaffolding for plasterers and lathers, building mortar boxes, mortar boards and stands, and the repairing and maintenance of all equipment either on the job or in the yard, the spreading of all temporary protective drop cloths, building paper or plastic covers and taping of same (in a composite crew with the plasterers when necessary), the cleaning of all floors, and debris, behind the plasterers or any other worker performing plasterers work in connection with the work performed all work necessary for cold weather protection and cure including but not limited to handling installing or tending to blankets, visqueen, and space heaters, and running putty.

Tending to plasterers or any other worker performing plasterers work on EFIS system work shall include all work after the wallboard is installed including but not limited to any preparatory sealing or leveling, placing foam, mesh, and plaster including any rough, finish, and color coats.

For sprayed on fire proofing work only, including Monocoat, Cafco or other materials for the same or similar use an Employer signatory to this Agreement and the Local 169, Laborers Master Agreement may employ Laborers at the Group 1 wage rate to perform overspray protection, the spreading of all temporary protective drop cloths, building paper or plastic covers and taping of same, the cleaning of all floors, and debris, cold weather protection and cure including but not limited to handling installing or tending to blankets, visqueen, and space heaters and moving rolling scaffolding.

Craft: Ironworker (Union Rate)

Prevailing wage rates include the base rate as well as all applicable fringes

Ironworker-Journeyman	76.90
Ironworker - Foreman	80.57
Ironworker -General Foreman	85.93

ADD ZONE RATE

SEE AMENDMENT 1

In addition to Iron Worker rates add the applicable amounts per day, calculated based on a road mile from the Reno City Hall.

Zone 1	60 to 75 miles	\$25.00
Zone 2	75 to 100 miles	\$50.00
Zone 3	100 miles and over	\$60.00

ADD PREMIUM PAY

One and one half (1X) the regular straight time hourly rate shall be paid:

- 1. For the first two (2) hours worked in excess of eight (8) on a regular workday Monday-Friday
- 2. For the first eight (8) hours on Saturday

Double the regular straight time hourly rate shall be paid for all time:

- 1. For all hours worked over ten (10) hours in one day or shift.
- 2. For any hours worked on Sunday.
- 3. For all hours worked over eight (8) on Saturday
- 4. For all hours worked on Holidays

Shift Pay

- 1. 2nd shift add 6% of hourly wage
- 2. 3rd shift add 13% of hourly wage
- 3. Dedicated shift add 6% of hourly wage

RECOGNIZED HOLIDAYS

New Year's Day, President's Day, Memorial Day, Independence Day, Labor Day, Thanksgiving Day, Day after Thanksgiving Day, Christmas Day.

JOB CLASSIFICATION: Excerpt from Agreement between NV AGC and DC of Ironworkers

All work in connection with field fabrication and/or erection or deconstruction of structural, ornamental and reinforcing steel, including but not limited to the fabrication, rigging and signaling, erection and construction of all iron and steel, ornamental lead, bronze, brass, copper and aluminum, plastics and all other substitute materials, including, but not limited to, composites, carbon fiber and fiberglass, all barrier railings, handrail, aluminum, steel, glass and plastic, reinforced concrete structures or parts thereof; bridges, viaducts, inclines, dams, docks, dredges, vessels, locks, gates, guides, aqueducts, reservoirs, spillways, flumes, caissons, cofferdams, subways, tunnels, cableways, tramways, monorails, blast furnaces, stoves, kilns, coolers, crushers, agitators, pulverizers, mixers, concentrators, ovens, cupolas, roof decking such as but not limited to "Cofar", "Trusdeck", Mahon "M"; smoke conveyors, penstocks, flag poles, drums, shafting, shoring, fur and storage rooms, fans and hot rooms, stacks, bunkers, conveyors, dumpers, elevators, vats, tanks, enamel tanks, enamel vats, towers, pans, hoppers, plates, anchors, caps, corbels, lintels, Howe and combination trusses, grillage and foundation work, grating, bucks, partitions, hanging ceilings, hangers, clips, brackets, flooring, floor construction and domes, rolling shutters, curtains, frames; aluminum, rolling fire, won and iron doors, including supports; cast tiling, air ducts, duct and trench frames and plates; wire work, railings, wire cable

including pipe, guards, fencing, grill work, sidewalk and vault lights, skylights, roofs, canopies, light steel framing, marquees, awnings, the erection and installation of playground equipment to include bolting, fastening, welding of swings, slides, jungle gyms, footings and other related equipment elevator and dumb waiter enclosures, elevator cars, tracks, fascias, aprons, operating devices, steel and aluminum sash, hardware and screens, frames, fronts, lockers, racks, book stacks, tables, shelving, metal furniture, seats, chutes, escalators, stairways including pre-engineered stairs, ventilators, boxes, fire escapes, signs, jail and cell work, safes, vaults, vault doors, safe deposit boxes, corrugated sheets when attached to steel frames, including insulation; frames in support of boilers; materials altered in field such as framing, cutting, bending, drilling, burning and welding including by acetylene gas and electric machines; metal forms and false work pertaining to concrete construction; seismic isolation systems and dampening systems including base isolators, sectional water tube and tubular boilers and stokers; traveling sheaves, vertical hydraulic elevators, bulkheads, skip hoists, making and installation of articles made of wire and fibrous rope, rigging in connection with pumps, compressors, forced and induced draft fans, air meters, Bailey meters, agitators, oxygen converters, cindering machines, pelletizing machines, reactor vessels, reactor spheres, completed tanks and assembled sections of completed tanks, scroll cases, refineries, hydroelectric power houses and steam plants, cogeneration plants, vessels and government departments; false work, travelers, scaffolding, pile drivers, sheet piling, derricks and powered derrick swinger including the erection, installation, handling and operating. Cranes erection, installation, handling and operating of same on all forms and types of construction work. The operation of Valla and Spider type battery and/or propane powered portable floor cranes having no operator seat utilized to install ironworker scope of work and the same on all forms and types of construction work. Crane work at the ports, including hammer-head cranes, container cranes and rubber tire cranes. Offloading, relocations, and commissioning of all burning and removal of sea bracing track layout; erection of apex boom extensions, back reach extensions, and rail replacement. Includes all welding, containment and structural modifications of the aforementioned items; railroad bridge work including maintenance thereof; moving, hoisting and lowering of machinery, modules, skid modules and placing of same on foundation, including bridges, cranes, intermittent use forklifts, derricks, buildings, piers and vessels; loading, unloading, necessary maintenance, erection, installation, removal, wrecking and dismantling of all of the above and all reinforcing work and submarine diving in connection with or about same; erection of steel towers, chutes and spouts for concrete where attached to towers and handling and fastening of cables and guys for same; unloading, racking, sorting, cutting, bending, hoisting, placing and tying including the use of any and all mechanical tying devices, burning and welding including stud welding of all iron, steel and metal in reinforced concrete construction including mesh for floor arches and the making of hoops and stirrups, metal forms and metal supports thereof; jacking of slip forms, installation of all wire, cable, parabolic cans, steel and all other materials, including, but not limited to, composites, carbon fiber and fiberglass, used for the purposes of prestressing including grouting of ducts, post stressing concrete girders, beams, columns, etc.; loading, unloading, hoisting, handling, signaling, placing and erection of all prestressed, post stressed, precast materials, G.F.R.C., Dryvit System, including the securing by bolting and/or welding and the installation of steeltex and wire mesh of any type when used for reinforced concrete construction; erection of all curtain wall; glass handrail; stay in place deck; automated and/or mechanical parking structures; offloading, staging, hoisting and setting of modular structures and micro-units; curtain wall systems and associated Window wall and entrances, panels, insulated and non-insulated, factory and field assembled, porcelain enameled panels, ceramic, laminated spandrelite, louvers and sunscreens; application of thiokol, neoprene and other sealants used to seal materials installed by Iron Workers; installation and handling of phenolic panels, including but not limited to, Trespa products and all similarly related materials and/or systems; installation of metal window stools and sills; installation of aluminum, bronze and steel thresholds; erection and dismantling of all types of cranes and changing of booms; erection of rock, sand and gravel plants, dismantling and loading out conveyors, aggregate plants, batch plants, ableways, refrigeration plants, etc.; erection and dismantling of Monigan walking dragline, launchhammer bucket wheel excavator and other trenching equipment; signaling on highlines, whirley cranes and derricks, buck hoists, man hoists, fork lifts, material towers and scanning antennae;

metal and steel supports of all types; fabrication, assembling and erection of offshore drilling platforms or similar installations; dust collectors, precipitators, multi-plate, specialty welding processes, unloading, loading, hoisting, handling and rigging of all building materials delivered to the job site; hanging ceilings, tees, channels, beams, acoustical elements, sound barriers, computer floors, etc.; installation of stage rigging (including counterweights), curtains, draperies, traverse rods, tracks, cables, window cleaning equipment, powered work platforms, including and loading and unloading, erection installation and removal of powered chassis mounted elevating mast climbing work platforms, rigging in connection with display shows; ski lifts, etc.; wrecking of bridges, viaducts, elevated roads and structural steel and iron in buildings; all steel frames for openings, all porches, verandas, canopies and balconies; all overhead travelers, duo rails, tram rails; erection, setting, repairing of guard or collision rails on bridges and approaches, road ways or any other structures; handling and setting of all types of steel and metal joists, including metal box joists for truss lab and preformed keystone shaped metal joists; erection of steel and metal houses and packaged buildings; all translucent and plastic material on steel frame construction; the erection of solar energy systems, including but not limited to. photo voltaic, heliostat and parabolic systems, energy producing windmill type towers, wind turbine erection to included, but not limited to, prep work, boltup, tensioning or torque of bolts on base and all tower section turbine and blade assemblies; nuclear reactors, electromagnetic shielding plates and atomic vessels including all component parts; the plumbing, aligning and leveling of all materials and equipment through the use of optical instruments, LASER beams, etc., and the use of instruments to establish layout, installation and disposition of ironworker installed scope of work; the unloading, distributing, stockpiling and handling of all materials coming under the jurisdictional claims of the UNION such as to rail heads, storage yards, loading and unloading, hoisting, handling, signaling of all fabricated material and equipment at the jobsite (except FOB deliveries) related to the Iron Workers jurisdiction that is within the individual employers' contractual scope of work including from and to barge and ships to a lay down yard or construction project, etc., shall be done by the Iron Workers.

All reinforcing work in connection with field fabrication, including but not limited to the pre-assembly of reinforcing cages, loading and unloading, handling, racking, sorting, cutting, bending, hoisting, intermittent use of forklifts, placing, burning, welding and tying of all material including the use of any and all mechanical tying devices, or substitute materials, including but not limited to, composites, carbon fiber and fiberglass, stainless steel, used to reinforce concrete construction shall be done by Iron Workers within the individual employers' scope of work at the jobsite, excluding FOB deliveries. A working Iron Worker shall be employed for maintenance on jobs of substantial size while concrete is being poured on reinforcing steel, wire mesh and paper back steeltex but will not be required as a stand-by man. All work in connection with the installation, alignment, repair & modification of panelized roofing systems, pre-engineered fabric structures, aluminum clarifier coverings, carports, ministorages, and dock planks. All work in connection with the installation, alignment, repair and modification of bleachers, planking and stadium seating. All work in connection of installation of amusement rides including, but not limited to, the erection and alignment of all track, machinery and related components.

Craft: Laborer (Union Rate)

Prevailing wage rates include the base rate as well as all applicable fringes

Landscaper	38.57
Furniture Mover	40.07
Group 1	43.73
Group 1A	40.86
Group 2	43.83
Group 3	43.98
Group 3A	47.41
Group 4	44.23
Group 4A	46.73
Group 5	44.53
Group 6	
Nozzlemen, Rodmen	43.53
Gunmen, Materialmen	44.23
Reboundmen	43.88
Gunite Foreman	

ADD ZONE RATE

In addition to LABORER rates add the applicable amounts per hour, calculated based on a <u>road</u> miles from either the Carson City Courthouse or the Washoe County Courthouse:

Zone 1	0 to 75 miles	\$0.00
Zone 2	75 to 150 miles	\$4.00
Zone 3	150 to 300 miles	\$5.00
Zone 4	300 miles or over	\$6.00

ADD PREMIUM PAY

One and one half $(1 \frac{1}{2})$ the regular straight time hourly rate shall be paid:

- 1. For all hours worked over eight (8) hours in one day or shift.
- 2. For any hours worked on Saturday from midnight to midnight.

Double the regular straight time hourly rate shall be paid for all time:

- 1. For all hours worked over twelve (12) hours in one day or shift.
- 2. For any hours worked on Sunday from midnight to midnight.
- 3. For any hours worked on holidays from midnight to midnight.

RECOGNIZED HOLIDAYS

If any of these holidays fall on Sunday, the Monday following shall be considered a Holiday. New Year's Day, President's Day, Memorial Day, Independence Day, Labor Day, Veteran's Day, Thanksgiving Day, Day after Thanksgiving Day, Christmas Day.

JOB DESCRIPTION: Excerpt from Agreement between AGC and LIUNA Local 169

The construction, erection, alteration, repair, modification, demolition, addition, improvement of all building, heavy and highway, utility, industrial and all other type(s) of construction.

SEE GROUP CLASSIFICATIONS

Craft: LUBRICATION AND SERVICE ENGINEER (MOBILE AND GREASE RACK) (Union Rate)

Prevailing wage rates include the base rate as well as all applicable fringes

ADD ZONE RATE

In addition to: **LUBRICATION AND SERVICE ENGINEER (MOBILE AND GREASE RACK)** rates add the applicable amounts per hour calculated based on a road miles from the Carson City Courthouse or Washoe County Courthouse.

Zone 1	0 to 75 miles	\$0.00
Zone 2	75 to 150 miles	\$4.00
Zone 3	150 to 300 miles	\$5.00
Zone 4	300 miles and over	\$6.00

ADD PREMIUM PAY

- 1. One and one-half (1-1/2) times the applicable straight-time rate for the day, shift, work, equipment and classification shall be paid for all work (including repair work and field survey work) performed on Saturday and before a shift begins and after it ends, except when operating equipment servicing a craft that is receiving double time on commercial building construction, in which case double time shall be paid.
- 2. Overtime. The following rates shall apply on Sundays and holidays and all work before a shift begins and after it ends:

RECOGNIZED HOLIDAYS

Holidays. Double the applicable straight-time rate shall be paid for all work (including repair, maintenance and field survey work) performed on Sundays and the following holidays: New Year's Day (January 1); Memorial Day (last Monday in May); Independence Day (July 4); Labor Day (1st Monday in September); Nevada Admission Day (last Friday in October); Thanksgiving Day (4th Thursday in November); the day after Thanksgiving Day; and Christmas Day (December 25). Holidays falling on Sunday shall be observed on the following Monday. Holiday hours shall be reckoned on the same basis as Sunday hours.

Saturday Shift Period. On any shift, Saturday shall be the twenty-four-hour period commencing at 12:00 midnight Friday.

Sunday Shift Period. On any shift, Sunday shall be the twenty-four-hour period commencing at 12:00 midnight Saturday.

3. For hours worked in excess of 12) on any such workday, an Employee shall be paid two (2) times the regular straight-time rate of pay for each hour so worked.

Craft: Mechanical Insulator (Union Rate)

Prevailing wage rates include the base rate as well as all applicable fringes

Mechanical	Insulator-Mechanic	69.11
Mechanical	Insulator-Foreman	73.11
Mechanical	Insulator-General Foreman	75.11

ADD ZONE RATE

In addition to MECHANICAL INSULATOR rates add the applicable amounts per hour, calculated based on a radius figured from Reno City Hall:

Zone 1	0 to 20 miles	\$11.00
Zone 2	21 to 40 miles	\$21.00
Zone 3	41 to 60 miles	\$31.00
Zone 4	Over 60 miles	\$85.00

ADD PREMIUM PAY

One and one half times the minimum hourly wage rate shall be paid for the first two (2) hours of overtime work, directly following eight (8) hours Monday through Friday, and for the first ten (10) hours worked on Saturdays. Double the minimum hourly wage rate shall be paid for all other overtime worked Monday through Friday and in excess of ten (10) hours on Saturdays.

RECOGNIZED HOLIDAYS

New Year's Day, President's Day, Good Friday, Memorial Day, Independence Day, Labor Day, Veteran's Day, Thanksgiving Day, Day after Thanksgiving Day, Christmas Day.

<u>JOB DESCRIPTION:</u> Excerpt from the Int'l Assoc. of Heat and Frost Insulators and Allied Workers Local 16 and the No. CA Chapter. Western Insulation Contractors Assoc.

- 65. Lining of all mechanical room surfaces and air handling shafts.
- 66. The filling and damming of fire stops and penetrations including, but not limited to, electrical and mechanical systems.
- 67. All foam applications for the purpose of thermal, acoustical, or fire protective purposes, including RTV foams or equivalents, applied to mechanical or electrical systems.
- 68. All duct lining, and duct wrapping, done on the job site, direct application and installation of fire protection of grease ducts, exhaust systems, or any other ductwork for acoustical or thermal purposes.
- 69. The insulation of all field joints on pre-insulated underground piping, and the pouring of Gilsilite or its equivalent.
- 70. Any finish material which is contiguous to the thermal or acoustical application.
- 71. The preparation, distribution of materials on job sites, assembling, molding, spraying, pouring, mixing, hanging, adjusting, repairing, dismantling, reconditioning, maintaining, finishing, and weather proofing of hot or cold thermal or acoustical insulation with such materials as may be specified.
- 72. The application of any material, including metal and PVC jacketing, Alumaguard or equivalent, on piping, fittings, valves, flanges, boilers, ducts, plenums, flues, tanks, vats, equipment and any other hot or cold surface for the purpose of thermal control.
- 73. The Agreement shall cover all other work of a specialty nature.

Craft: Millwright (Union Rate)

Prevailing wage rates include the base rate as well as all applicable fringes

Millwright Journeyman	68.61
Millwright Welder	69.61
Millwright Foreman	72.67
Millwright General Foreman	77.14

ADD ZONE RATE

In addition to MILLWRIGHT rates, add the applicable amounts per hour, calculated on road miles from the Washoe County Courthouse:

Zone 1	0 to 15 Miles	\$0.00
Zone 2	15 to 35 Miles	\$2.50
Zone 3	Over 35 Miles	\$4.25

ADD PREMIUM PAY

First two (2) hours outside the regular constituted shift shall be at the rate of time and one-half (1½X).

Saturdays up to the first ten (10) hours shall be at the rate of time and one-half (1½X). All additional hours and Sundays and holidays shall be the rate of double time (2X). When working on Sundays and holidays, there will be one dollar and fifty cents (\$1.50) per hour additional paid to Pension Annuity. Admission Day is a recognized holiday in lieu of Veterans' Day.

RECOGNIZED HOLIDAYS

New Year's Day, Washington's Birthday (President's Day), Memorial Day, 4th of July, Labor Day, Veteran's Day, Thanksgiving Day, the Friday after Thanksgiving, Christmas Day.

JOB DESCRIPTION Excerpt from Southwest Regional Council of Carpenters and Affiliated Local Unions Master Labor Agreement

5006.18

The work of the millwrights, as spelled out in the Jurisdictional Claims Handbook referenced in Paragraph 5006.17 above, is as follows: The term "MILLWRIGHTS AND MACHINE ERECTORS" shall mean the, unloading, hoisting, rigging, skidding, moving, dismantling, aligning, erecting, assembling, repairing, maintaining and adjusting of all machinery and equipment installed either in buildings, factories, structures, or processing areas, either undercover, underground or elsewhere required to process material, handle, manufacture or service, be it powered or receiving power manually, by steam, gas, electric, gasoline, diesel, nuclear, solar, water, air or chemically; and in industries such as and including but not limited to the following (which are identified for the purpose of description: woodworking plants, canning industries, steel, coffee roasting plants, paper and pulp, cellophane, stone crushing, gravel and sand washing and handling, refineries, grain storage and handling, asphalt plants, sewage disposal and water plants, laundry, bakery, mixing plants, can, bottle and bag packing plants, textile mills, paint mills, breweries and milk processing plants, power plants, aluminum processing or manufacturing plants, and the amusement or entertainment field.

5006.19

Also included are installation of mechanical equipment in atomic energy plants, installation of reactors in power plants, installation of control rods and equipment in reactors, installation of mechanical

equipment in rocket missile bases, launchers, launching gantry, floating bases, hydraulic escape doors and any and all component parts thereto either assembled, semi-assembled or disassembled.

5006.20

Further included is the installation of, but not limited to the following: setting of all engines, motors, generators, air compressors and fans, pumps, scales, hoppers, conveyors of all types and sizes and their supports, escalators, man lifts, moving machinery, mechanical operator and/or automatic doors, roll-up doors, mechanical stage equipment, amusement devices, mechanical pin setters and spotters in bowling alleys, refrigeration equipment and installation of all types of equipment necessary and required to process material either in manufacturing or servicing, the handling and installation of pulleys, gears, sheaves, fly wheels, air and vacuum drives, worm drives and gear drives directly or indirectly coupled to motors, belts, chains, screws, legs, boots, guards, boot tanks, all bin valves, turn heads and indicators, shafting, bearing, cable sprockets, cutting all key seats in new and old work, troughs, chippers, filters, calendars, rolls, winders, reminders, slitters, cutters and wrapping machines; blowers, forging machines, rams, hydraulic or otherwise, planing, extruder, ball, dust collectors, equipment in meat packing plants and splicing of ropes and cables.

5006.21

Additionally included are the laying out, fabrication and installation of protection equipment, including machinery guards, the making and setting of templates for machinery, fabrication of bolts, nuts, pins and drilling of holes for any equipment which the millwrights install regardless of materials; all welding and burning regardless of type; fabrication of all lines, hose or tubing used in lubricating machinery installed by millwrights; grinding, cleaning, servicing and machine work necessary for any part of any equipment installed by the millwrights; and the breaking in and trial run, of any equipment or machinery installed by the millwrights

5006.22

When requested in writing by the Millwright Union, individual Employers who are parties to this Agreement shall furnish signed letters promptly on a date mutually agreed upon by both parties, but in no case more than thirty (30) days, on the letterhead of the individual Employer stating he is employing or had employed millwrights on a specific type of work and a specific job and paid the negotiated scale of wages and fringe benefits for such work.

5006.23

The individual Employer and the Local Union will cooperate promptly in attempting to resolve jurisdictional disputes that may arise on any job or project.

Craft: OPERATING ENGINEER (Union Rate) Prevailing wage rates include the base rate as well as all applicable fringes

Operating Engineers	(SEE GROUP CLASSIFICATIONS)
Group 1	60.16
Group 1A	62.82
Group 2	63.36
•	63.62
Group 4	64.36
Group 5	64.66
Group 6	64.86
Group 7	65.08
Group 8	65.67
Group 9	65.99
Group 10	66.34
Group 10A	66.53
	66.77
Group 11A	68.41
Group 11B	69.22
•	68.41
Add \$12.5% to base rate for "Special" Shift	

Add Operating Engineers Zone Pay Add Premium Pay

Craft: OPERATING ENGINEER (Union Rate) STEEL FABRICATOR & ERECTOR

Prevailing wage rates include the base rate as well as all applicable fringes

Operating Engineers	(SEE GROUP CLASSIFICATIONS)
Group 1	75.36
Group 1 Truck Crane Oiler	69.19
Group 1 Oiler	67.23
Group 2	73.85
Group 2 Truck Crane Oiler	68.94
Group 2 Oiler	67.02
Group 3	72.61
Group 3 Truck Crane Oiler	68.72
Group 3 Oiler	66.80
Group 3 Hydraulic	68.39
Group 4	70.88
Group 5	69.78
Add \$12.5% to base rate for "Special" Shift	

Add Operating Engineers Zone Pay Add Premium Pay

Craft: OPERATING ENGINEER (Union Rate) PILEDRIVER

Prevailing wage rates include the base rate as well as all applicable fringes

Operating Engineers	(SEE GROUP CLASSIFICATIONS)
Group 1	74.73
Group 1 Truck Crane Oiler	69.17
Group 1 Oiler	67.25
Group 2	73.09
Group 2 Truck Crane Oiler	68.96
	67.05
•	71.64
Group 3 Truck Crane Oiler	68.74
Group 3 Oiler	66.82
Group 4	70.13
	69.02
	65.74
Group 7	
Group 8	

ADD ZONE RATE

In addition to: OPERATING ENGINEER, STEEL FABRICATOR & ERECTOR, and OPERATING ENGINEER PILEDRIVER, rates add the applicable amounts per hour calculated based on a road miles from the Carson City Courthouse or Washoe County Courthouse

Zone 1	0 to 75 miles	\$0.00	
Zone 2	75 to 150 miles	\$4.00	
Zone 3	150 to 300 miles	\$5.00	
Zone 4	300 miles over	\$6.00	

ADD PREMIUM PAY

- 1. One and one-half (1-1/2) times the applicable straight-time rate for the day, shift, work, equipment and classification shall be paid for all work (including repair work and field survey work) performed on Saturday and before a shift begins and after it ends, except when operating equipment servicing a craft that is receiving double time on commercial building construction, in which case double time shall be paid.
- 2. Overtime. The following rates shall apply on Sundays and holidays and all work before a shift begins and after it ends:

RECOGNIZED HOLIDAYS

Holidays. Double the applicable straight-time rate shall be paid for all work (including repair, maintenance and field survey work) performed on Sundays and the following holidays: New Year's Day (January 1); Memorial Day (last Monday in May); Independence Day (July 4); Labor Day (1st Monday in September); Nevada Admission Day (last Friday in October); Thanksgiving Day (4th Thursday in November); the day after Thanksgiving Day; and Christmas Day (December 25). Holidays falling on Sunday shall be observed on the following Monday. Holiday hours shall be reckoned on the same basis as Sunday hours.

Saturday Shift Period. On any shift, Saturday shall be the twenty-four-hour period commencing at 12:00 midnight Friday.

Sunday Shift Period. On any shift, Sunday shall be the twenty-four-hour period commencing at 12:00 midnight Saturday.

3. For hours worked in excess of 12) on any such workday, an Employee shall be paid two (2) times the regular straight-time rate of pay for each hour so worked.

JOB DESCRIPTION, includes but is not limited to:

Operate one or several types of power construction equipment, such as motor graders, bulldozers, scrapers, compressors, pumps, derricks, shovels, tractors, or front-end loaders to excavate, move, and grade earth, erect structures, or pour concrete or other hard surface pavement.

Craft: PAINTER (Union Rate)

Prevailing wage rates include the base rate as well as all applicable fringes

Brush/Roller Painter	45.50
Spray Painter/Paperhanger	46.83
Sandblaster	46.88
Structural Steel & Steeplejack	46.88
Swing Stage	
Special Coating Application-Brush	
Special Coating Application-Spray	
Special Coating Application-Spray Steel	47.29
Foreman	

ADD PREMIUM PAY

One and one half (1 ½) the regular straight time hourly rate shall be paid:

- 1. For all hours worked over eight (8) hours in one day or shift unless the Union is notified when four (4) tens (10's) are instituted.
- 2. For any hours worked on Saturday from midnight to midnight
- 3. For any work performed in excess of the regular work week of forty (40) hours.

Double the regular straight time hourly rate shall be paid for all time:

- 1. For any hours worked on Sunday from midnight to midnight
- 2. For any hours worked on holidays from midnight to midnight

RECOGNIZED HOLIDAYS

New Year's Day, President's Day, Memorial Day, Independence Day, Labor Day, Veteran's Day, Thanksgiving Day, Day after Thanksgiving Day, Christmas Day.

<u>JOB DESCRIPTION:</u> Excerpt from Agreement between Painters and Allied Trades DC 16 and Independent Flooring Contractors of No Nevada

- a. All painting of residences, buildings, structures, industrial plants, tanks, vats, pipes, vessels, bridges, light poles, high tension poles, traffic and parking lines on highways, parking lots, playgrounds, factories, and air line strips; all sign, pictorial, coach, car automobile, carriage, aircraft machinery, ship and railroad equipment, mural and scenic painting; spackling of all surfaces where adhesive materials are used; and all drywall pointing, taping and finishing.
- b. All decorators, paperhangers, hard wood finishers, grainers, glaziers, varnishers, enamellers
- 1. Paperhangers work shall be all material of whatever kind or quality applied to walls or ceilings with paste or adhesive; all tacking on the muslin or other materials which is used as wall or ceiling coverings or covered with material pasted on.
- **2.** The scraping off of old paper, preparing of walls, etc., for paper hangers work.
- **3.** The application of relief, stucco, plaster or decorative work shall not be considered paperhanger's work exclusively.
- **(c)** All men engaged in applying or removing paints, pigments, extenders, metal primers and metal pigments, clear pigments, binders, thinners and dryers, primers and sealers, oil paints and enamels,

water colors and emulsions, clear coatings, waxes, stains, mastics, cement enamels and other special coatings, plastics, adhesives, coatings and sheet rubber and other linings, oils, varnishes, water colors, wall paper, wall coverings or other materials used in the various branches of the trade, and the cleaning and bleaching of all interior and exterior walls and surfaces with liquid, steam, sandblast or any other process and all work incidental thereto.

Craft: PILEDRIVER (Union Rate)

Prevailing wage rates include the base rate as well as all applicable fringes

Piledriver-Journeyman	53.66
Piledriver-Welder	54.66
Piledriver-Foreman	57.07
Piledriver-General Foreman	60.82
Tender	57.07
Stand-By Diver	58.07
Diver-Diving (Wet Pay)	

ADD ZONE RATE

In addition to PILEDRIVER rates add the applicable amounts per hour, calculated from the Washoe County Courthouse:

Zone 1	0 to 75 miles	\$0.00
Zone 2	75 to 150 miles	\$4.00
Zone 3	150 to 300 miles	\$5.00
Zone 4	Over 300 miles	\$6.00

ADD PREMIUM PAY

First two (2) hours outside the regular constituted shift shall be at the rate of time and one-half (1½X).

Saturdays up to the first ten (10) hours shall be at the rate of time and one-half (1½X). All additional hours and Sundays and holidays shall be the rate of double time (2X). When working on Sundays and holidays, there will be one dollar and fifty cents (\$1.50) per hour additional paid to Pension Annuity.

RECOGNIZED HOLIDAYS

New Year's Day, Memorial Day, 4th of July, Labor Day, Veteran's Day, Thanksgiving Day, the Friday after Thanksgiving, Christmas Day.

JOB DESCRIPTION

In addition, the operation of the power pack and vibratory hammer controls when driving or pulling, sheet pile, pile, soldier beams, cassinos or casing.

- (1) In the construction of waterfront and marine facilities, such as docks, piers, wharves, bulkheads, jetties, and similar structures, the pile driver classification should continue to apply, up to and including the decking thereof.
- (2) On all pile driving and caisson work on both land and water, the Pile Driver classification should apply.
- (3) In the construction of wooden bridges whether over land or over water, when composed of heavy timber, the Pile Driver classification should apply.
- (4) In the construction of concrete or steel bridges over land, the Pile Driver classification shall apply to the driving of piles and/or caisson work including the forms required for the capping of the piles or caissons immediately top of the piles or caissons. The capping of the piles is herein interpreted as being that concrete, wood, or other material resting on the top of the piles where driven or placed and does not include any further form work above the capping. In many instances it has been found that the capping is called the girder. The above shall apply on such concrete or steel bridges constructed over land, highways, railroads, overpasses and include cloverleafs, interchanges, etc.

- (5) In the construction of concrete or steel bridges over water, the Pile Driver classification shall apply up to and including all of the form work to the top of the column, piers, or abutments supporting the steel and/or any other superstructures.
- (6) In the erection of false work, when necessary for the support of work under the Pile Driver classification, then such false work shall fall within their classification. False work necessary for the support of work under the Carpenter classification shall be done within such Carpenter classification, with the exception that where pile driving or power equipment is used for heavy timber false work, then such work shall come under the Pile Driver classification. This would include all rigging, signaling and tagging incidental to the placing of the heavy timber.
- (7) In the construction of open-cut sewers, the Pile Driver classification shall apply on all piling including wood, steel or concrete sheet piling, all bracing timber and form work incidental to the construction thereof.

Craft: PLASTERER (Union Rate)

Prevailing wage rates include the base rate as well as all applicable fringes

Plasterer-Journeyman	48.82
Plasterer-Foreman	52.13

ADD ZONE RATE

In addition to PLASTERER rates add the applicable amounts per hour, calculated from the South Virginia and Mill Street, Reno, Nevada:

Zone 1	0 to 70 miles	\$0.00
Zone 2	70 miles and over	\$8.00

ADD PREMIUM PAY

OVERTIME Eight (8) consecutive hours (exclusive of a meal period) shall constitute a day's work at straight time. Five (5) consecutive days of eight (8) consecutive hours (exclusive of a meal period), Monday through Friday, shall constitute a week's work. One and one half (1 ½) the regular straight time hourly rate shall be paid for all work over eight (8) hours. Sunday will be paid at double the regular straight time rate.

RECOGNIZED HOLIDAYS

New Year's Day, Memorial Day, 4th of July, Labor Day, Admissions Day, Thanksgiving Day, the Friday after Thanksgiving, Christmas Day.

JOB DESCRIPTION: Excerpt from Agreement No NV. Plasterers Master Labor Agreement

This includes but is not limited to:

- 1. All building construction, including but not limited to the construction, erection, alteration, repair, modification, demolition, addition, or improvement in whole or in part of any building structures,
- 2. All interior or exterior plastering construction, restoration, repair and inspection of cement, stucco, stone imitation or any patent material when ornamental molded plaster, and the setting of same. All specialty finishes such as veneer, venetian, marmoreno and grasello. All custom and specialty finishes, including but not limited to custom rock, carved plaster, brick and block veneer, stone and wood. Smooth and finish surfaces of full system E.I.F.S. including sticking and shaping of foam pieces or surfaces by adhesive or mechanical installation. All spray or toweled on fireproofing, including cementitious and intumescent products. All plaster acoustical finish systems including, but not limited to, BASWA Phon and Fellert.
- 3. All work processes which represent technological change, replacement, modification or substitution for the work described above. In addition, all work and use of new materials or 2020-2024 Reno Plasterers Master Labor Agreement 4 techniques involved in plaster construction including but not limited to what is known as green or sustainable construction technology.

Craft: PLUMBER/PIPEFITTER (Union Rate)

Prevailing wage rates include the base rate as well as all applicable fringes

Plumber/Pipefitter-Journeyman	63.95
Plumber/Pipefitter-Foreman	68.18
Plumber/Pipefitter-General Foreman	72.41

ADD ZONE RATE

In addition to PLUMBER/PIPEFITTER rates add the applicable amounts per statute air mile radius from the Nevada freeway interchange of Interstate 80 and 580.

Zone 1	0 to 75	\$0.00
Zone 2	Over 75 miles	\$8.00

A separate free zone will be established for employees permanently residing and working within a seventy-five (75) statute air mile radius of the Elko, Nevada Post Office.

Zone 1	0 to 75	\$0.00
Zone 2	Over 75 miles	\$8.00

ADD PREMIUM PAY

Premium pay for hours worked in excess of a shift of 8 hours or 12 hours or such other time increment set forth in the Collective Bargaining Agreement or on a weekend or holiday.

RECOGNIZED HOLIDAYS

New Year's Day, Memorial Day, Fourth of July, Labor Day, Nevada Admission Day, Thanksgiving Day, the Friday after Thanksgiving Day, Day Before Christmas and Christmas Day and any Friday preceding a Holiday falling on a Saturday, if worked, holidays shall be compensated at the double time rate.

<u>JOB DESCRIPTION</u> Excerpt from Agreement between LU 350 of United Assoc. of Journeymen and Apprentices of the Plumbing and Pipefitting Industry of United States and Canada

Installation of all hearing and refrigeration systems and competent parts thereof, including fabrication, assembling, erection installation, dismantling, repairing, reconditioning, adjusting, altering servicing, handling, distributing, and tying on all piping materials appurtenances and equipment by method, including all hangars and supports of every description, all other work including the the trade relevant to oil burner and all other types of heating and refrigeration equipment including low voltage controls.

Craft: REFRIGERATION MECHANIC (Union Rate)

Prevailing wage rates include the base rate as well as all applicable fringes

Refrigeration-Journeyman	 59.34
Refrigeration -Foreman	 62.81
•	

ADD PREMIUM PAY

Premium pay for hours worked in excess of a shift of 8 hours or 12 hours or such other time increment set forth in the Collective Bargaining Agreement or on a weekend or holiday.

RECOGNIZED HOLIDAYS

New Year's Day, Memorial Day, Fourth of July, Labor Day, Nevada Admission Day, Thanksgiving Day, the Friday after Thanksgiving Day, Day Before Christmas and Christmas Day and any Friday preceding a Holiday falling on a Saturday, if worked, holidays shall be compensated at the double time rate.

JOB DESCRIPTION Excerpt from Agreement between LU 350 of United Assoc. of Journeymen and Apprentices of the Plumbing and Pipefitting Industry of United States and Canada

Installation of all hearing and refrigeration systems and competent parts thereof, including fabrication, assembling, erection installation, dismantling, repairing, reconditioning, adjusting, altering servicing, handling, distributing, and tying on all piping materials appurtenances and equipment by method, including all hangars and supports of every description, all other work including the trade relevant to oil burner and all other types of heating and refrigeration equipment including low voltage controls.

Craft: ROOFER (Non-Union Rate) (Does not include sheet metal roofs)

Prevailing wage rates include the base rate as well as all applicable fringes

ofer-Journeyman32.63

ROOFER

Includes but is not limited to:

- 1. Installing and covering roofs and structures with slate, asphalt, wood and other related materials, other than sheet metal, by using brushes, knives, punches, hammers and other tools;
- 2. Spraying roofs, sidings and walls with material to bind, seal, insulate or soundproof sections of a structure;
- 3. Installation of all plastic, slate, slag, gravel, asphalt and composition roofing, and rock asphalt mastic when used for damp and waterproofing;
- 4. Installation of all damp resisting preparations when applied on roofs with mop, three-knot brush, roller, swab or spray system;
- 5. All types of preformed panels used in waterproofing;
- 6. Handling, hoisting and storing of all roofing, damp and waterproofing materials;
- 7. The tear-off and/or removal of roofing and roofing materials;

Craft: SHEET METAL WORKERS (Union Rate)

Prevailing wage rates include the base rate as well as all applicable fringes

Sheet Metal Worker Journeyman	68.43
Sheet Metal Worker -Foreman	72.45
Sheet Metal Worker -General Foreman	76.47

ADD ZONE RATE

In addition to SHEET METAL rates add the applicable amounts per hour, calculated based on a road from the courthouse in Reno, Nevada:

Zone 1	0 to 75 miles	\$0.00
Zone 2	75 to 100 miles	\$5.00
Zone 3	Over 100 miles	\$10.00 the employee shall be provided reasonable lodging and meal expenses.

ADD PREMIUM PAY

All hourly rates are subject to Over Time (One and one half 1 ½) of the Regular rate:

- 1. For all hours worked over Eight (8) Hours in one day or shift.
- 2. For the first Eight (8) Hours work on Saturday.

All hourly rates are subject to Double Time of the Regular Rate:

- 1. For all hours worked over Ten (10) Hours in one day or shift.
- 2. For all hours worked over Eight (8) Hours on Saturday.
- 3. For all hours worked on Sunday, New Year's Day, President's Day, Memorial Day, Independence Day, Labor Day, Nevada Day, Thanksgiving Day, Day after Thanksgiving, Day before Christmas, and Christmas Day.

RECOGNIZED HOLIDAYS

New Year's Day, President's Day, Memorial Day, Independence Day, Labor Day, Nevada Day, Thanksgiving Day, Day after Thanksgiving, Day before Christmas, and Christmas Day

JOB DESCRIPTION: Excerpt from Sheet Metal Local 26 Collective Bargaining Agreement

(a) manufacture, fabrication, assembling, handling, erection, installation, dismantling, conditioning, adjustment, alteration, repairing and servicing of all ferrous or nonferrous metal work and all other materials used in lieu thereof and of all HVAC systems, air veyor systems, exhaust systems, and air-handling systems regardless of material used including the setting of all equipment and all reinforcements in connection therewith; (b) all lagging over insulation and all duct lining; (c) testing and balancing of all air-handling equipment and duct work; (d) the preparation of all shop and field sketches whether manually drawn or computer assisted used in fabrication and erection, including those taken from original architectural and engineering drawings or sketches; (e) metal roofing; and (f) all other work included in the jurisdictional claims of International Association of Sheet Metal, Air, Rail and Transportation Workers.

Craft: SPRINKLER FITTER (Non-Union Rate)

Prevailing wage rates include the base rate as well as all applicable fringes

Sprinkler Fitter-Journeyman

JOB DESCRIPTION

Installing, dismantling, maintenance, repairs, adjustments and corrections of all fire protection and fire control systems Including the unloading, handling by hand, power equipment and installation of all piping or tubing, appurtenances and equipment pertaining thereto, including both overhead and underground water mains, fire hydrants and hydrant mains, standpipes, and hose connections to sprinkler systems, sprinkler tank heaters, air lines and thermal systems used in connection with sprinkler and alarms systems, also all tanks and pumps connected thereto. Also including shall be CO2 and Cardox Systems, Dry Chemical Systems, Foam Systems and all other fire protection systems, but excluding steam fire protection systems.

Craft: SOILS and MATERIAL TESTER (Non-Union Rate)

Prevailing wage rates include the base rate as well as all applicable fringes

Soil Tester (Certified)	42.84
Soils and Materials Tester	42.84

Craft: SURVEYOR (Non-Union Rate)

Prevailing wage rates include the base rate as well as all applicable fringes

_		-	\sim	A
•	vevor	, , ,	\sim	/1
•	VEVUI		. ,-	•

SURVEYOR, includes but is not limited to:

- 1. Planning ground surveys designed to establish base lines, elevation and other geodetic measurements:
- 2. Compiling data relevant to the shape, contour, gravitation, location, elevation and dimension of land and land features on or near the surface of the Earth for engineering, map making, mining, land evaluation, construction and other purposes;
- 3. Surveying bodies of water to determine navigable channels and to secure data for construction of breakwaters, piers and other marine structures;
- 4. Computing data necessary for driving and connecting underground passages, underground storage and volume of underground deposits.

Craft: TAPER (Union Rate)

Prevailing wage rates include the base rate as well as all applicable fringes

Taper-Journeyman	51.36
Taper-Foreman	52.86
Taper-General Foreman	53.86

ADD ZONE RATE

In addition to: TAPER rates add the applicable amounts per hour Zone Pay shall commence from Maryland Parkway and Charleston Boulevard and shall be paid as follows:

Zone 1	0 to 40 miles	\$0.00
Zone 2	40 to 60 miles	\$2.50
Zone 3	over 60 miles	\$4.25

RECOGNIZED HOLIDAYS

New Year's Day, President's Day, Memorial Day, Independence Day, Labor Day, Veteran's Day, Thanksgiving Day, Day after Thanksgiving Day, Christmas Day.

ADD PREMIUM PAY

All overtime, except Sundays and holidays, will be time and one-half (1 1/2).

Sundays and holidays will be paid double time (2X). Any and all work performed in excess of the regular workday of eight (8) hours, or ten (10) hours if mutually agreed to, and the regular workweek of forty (40) hours shall be considered overtime and shall be paid for at one and one-half (1 1/2) times the regular hourly rate.

<u>JOB DESCRIPTION:</u> Excerpt from Agreement between DC 16 and the independent Drywall Contractors of Northern Nevada

SECTION 1 -- The scope of work covered by this Agreement shall include (but not be limited to) all work operations, including distribution to the point of application, as follows:

- (a) Work or services pertaining to the preparation, spotting, pointing, detailing, flushing, sanding and finishing of interior and/or exterior gypsum, drywall, thin wall, concrete, steel, wood and plaster surfaces, spackling of all surfaces where adhesive materials are used; and all drywall pointing, taping and finishing.
- (b) Work or services pertaining to the application of all finish or flushing materials regardless of method of application or type of surface on which materials are applied, including but not limited to texture and simulated acoustic materials of all types and the application of radiant heat fill and steel fireproofing materials.
- (c) Work or services pertaining to the installation of protective coverings and masking prior to the application of finish materials.
- (d) The operation and care of all taping tools and texturing equipment used in the finishing and texturing of drywall and other surfaces including brushes, rollers, spray texturing equipment, miscellaneous hand, mechanical, and power tools, and the operation and maintenance of compressors required in the finishing and texturing of such surfaces.
- (e) No limitation shall be placed on the work covered by this Agreement by reason of the surface, type of material or purpose for which the materials used are designed or intended.
- (f) The cleanup of all materials and debris occasioned by any job operation at the site of construction, alteration, or repair undertaken whether such operation occurs on the interior or exterior of a building structure.

Craft: TILE SETTER/TERRAZZO WORKER/MARBLE MASON FINISHER (Union Rate)

Prevailing wage rates include the base rate as well as all applicable fringes

Tile	Setter/Terrazzo	Worker/Marble	Mason-	Finisher.			 36.3	32
Tile	Setter/Terrazzo	Worker/Marble	Mason-	Finisher	Foreman.		 37.	57
Tile	Setter/Terrazzo	Worker/Marble	Mason I	Finisher-	General F	oremen	 39.3	32

ADD PREMIUM PAY

All work in excess of forty (40) hours during the established work week shall be paid at the rate of one and one-half (1-1/2) times the hourly base wage rate in effect.

Employees shall be paid one and one-half (1-1/2) times the hourly wage rate for all hours worked over eight (8) in a single day and double time after ten (10) hours in a single day, Monday through Friday, except recognized holidays.

Daily Overtime Saturdays the first ten (10) hours performed on Saturday shall be paid at one and one-half (1-1/2) times the straight time wage rate.

Daily Overtime Sunday- Employees shall be paid double time on Sundays if forty (40) straight time hours have been worked during the proceeding work week.

Holidays shall be paid double time for hours owed on recognized holidays.

RECOGNIZED HOLIDAYS

New Year's Day, President's Day, Memorial Day, Independence Day, Labor Day, Veteran's Day, Thanksgiving Day, Day after Thanksgiving Day, Christmas Day. Any holiday falling on a Sunday will be observed on Monday.

<u>JOB DESCRIPTION:</u> Excerpt from Agreement between BAC 13 Nevada of the Mountain West Administrative District Council Master Labor Agreement

FINISHER'S WORK:

Finisher's work shall consist of assisting, helping or supporting the tile, marble and terrazzo mechanic by performing their historic and traditional work assignments. required to complete the proper installation of the work covered by Sections 5, 7 and 8 of this Code.

Craft: TILE SETTER/TERRAZZO WORKER/MARBLE MASON (Union Rate)

Prevailing wage rates include the base rate as well as all applicable fringes

Tile Setter Journeyman	46.12
Tile Setter Foreman	
Tile Setter General Foreman	
- "	47.40
Terrazzo/Marble Mason-Journeyman	47.12
Terrazzo/Marble Mason-Foreman	48.32
Terrazzo/Marble Mason-General Foreman	EO 40

ADD ZONE RATE

In addition to TILE SETTER/TERRAZZO WORKER/MARBLE MASON rates add the applicable amounts per hour, calculated based on a road miles of over fifty (50) miles from the Washoe County Courthouse in Reno, Nevada:

Zone 1	0 to 50 miles	\$0.00
Zone 2	50 to 75 miles	\$3.75
Zone 3	Over 70 miles	\$8.13

ADD PREMIUM PAY

All work in excess of forty (40) hours during the established work week shall be paid at the rate of one and one-half (1-1/2) times the hourly base wage rate in effect.

Employees shall be paid one and one-half (1-1/2) times the hourly wage rate for all hours worked over eight (8) in a single day and double time after ten (10) hours in a single day, Monday through Friday, except recognized holidays.

Daily Overtime Saturdays the first ten (10) hours performed on Saturday shall be paid at one and one-half (1-1/2) times the straight time wage rate.

Daily Overtime Sunday- Employees shall be paid double time on Sundays if forty (40) straight time hours have been worked during the proceeding work week.

Holidays shall be paid double time for hours owed on recognized holidays.

RECOGNIZED HOLIDAYS

New Year's Day, President's Day, Memorial Day, Independence Day, Labor Day, Veteran's Day, Thanksgiving Day, Day after Thanksgiving Day, Christmas Day. Any holiday falling on a Sunday will be observed on Monday.

<u>JOB DESCRIPTION:</u> Excerpt from Agreement between BAC 13 Nevada of the Mountain West Administrative District Council Master Labor Agreement

TILE LAYERS' WORK:

Tile laying shall consist of, but not be limited to, the following work procedures and installation of the following materials:

- A. The laying, cutting or setting of all tile where used for floors, walls, ceilings, walks, promenade roofs, stair treads, stair risers, facings, hearths, fireplaces, and decorative inserts, together with any marble plinths, thresholds or window stools used in connection with any tile work; also, preparing and setting all concrete, cement, brickwork, or other foundation or materials that may be required to properly set and complete such work; setting or bedding all tiling, stone, marble, composition, glass, mosaic, or other materials forming the facing, hearth or fireplace of a mantel, or the mantel complete, together with setting of all cement, brickwork, or other materials required in connection with the above work; also the slabbing and fabrication of tile mantels, counters and tile panels of every description, and the erection and installation of same; the building, shaping, forming, construction or repairing of all fireplace work, whether in connection with a mantel hearth facing or not, and the setting and preparing of all material, such as cement, plaster, mortar, brickwork, iron work or other materials necessary for the proper and safe construction and completion of such work, except that a mantel made exclusively of brick, marble or stone, shall be conceded to be bricklayers', marble setters' or stonemasons' work, respectively.
- B. It will be understood that the word "tile" refers to all burned clay products, as used in the tile industry, either glazed or unglazed, and to all composition materials made in single units up to 15"x20"x2", except quarry tiles larger than 9"x9"x1 1/4", also to mixtures in tile form of cement, plastics and metals that are made for and intended for use as a finished floor surface, whether upon interior or exterior floors, stair treads, promenade roofs, garden walks, interior walls, ceilings, swimming pools, and all places where tile may be used to form a finished surface for practical use, sanitary finish or decorative purposes, for setting all accessories in connection therewith, or for decorative inserts in other materials.
- C. All terra cotta called unit tile in sizes of 6"x12" or under, regardless of method of installation, quarry tile 9"x9"x1 1/4" or less; split brick or quarry tile or similar material where the bed is floated or screeded and the joints grouted. Where the work is installed by tile layers, the grouting and cleaning shall be supervised by the mechanic. The bedding, jointing, and pointing of the above materials shall be the work of the craft installing the same. All clay products known as terra cotta tile, unit tile, ceramic veneer and machine-made terra cotta, and like materials in sizes 6"x12" and less regardless of the method of installation. Where the preponderance of materials to be installed comes within the provisions of this Section and when there is also some material in excess of the sizes provided for in this Section, the tile setter shall install all such materials.
- D. The preparation, setup, calibration, operation, cleaning, and routine maintenance of any mechanical devices or robotics used to install tile and related materials, or that otherwise assist the tile layer in performing any of the work described in Article II and Code 1 of the IU Constitution, as well as the preparation and ongoing maintenance of the work area to allow proper installation of tile and related materials.

Craft: TRAFFIC BARRIER ERECTOR (Union Rate)

Prevailing wage rates include the base rate as well as all applicable fringes

Traffic Barrier Erector43.7	73
-----------------------------	----

ADD ZONE RATE

In addition to LABORER rates add the applicable amounts per hour, calculated based on a road miles from either the Carson City Courthouse or the Washoe County Courthouse:

Zone 1	0 to 75 miles	\$0.00
Zone 2	75 to 150 miles	\$4.00
Zone 3	150 to 300 miles	\$5.00
Zone 4	300 miles and over	\$6.00

ADD PREMIUM PAY

One and one half (1 ½) the regular straight time hourly rate shall be paid:

- 1. For all hours worked over eight (8) hours in one day or shift.
- 2. For any hours worked on Saturday from midnight to midnight.

Double the regular straight time hourly rate shall be paid for all time:

- 1. For all hours worked over twelve (12) hours in one day or shift.
- 2. For any hours worked on Sunday from midnight to midnight.
- 3. For any hours worked on holidays from midnight to midnight.

RECOGNIZED HOLIDAYS

If any of these holidays fall on Sunday, the Monday following shall be considered a Holiday. New Year's Day, President's Day, Memorial Day, Independence Day, Labor Day, Veteran's Day, Thanksgiving Day, Day after Thanksgiving Day, Christmas Day.

JOB DESCRIPTION: Excerpt from Agreement between AGC and LIUNA Local 169

- 1. Distributing traffic control signs and markers along site in designated pattern;
- 2. Informing drivers of detour routes through construction sites;

Craft: Truck Driver (Non-Union Rate)

Prevailing wage rates include the base rate as well as all applicable fringes

Dump Trucks (Single or Multiple Units Including Semi's & Double Transfer Units), Di	<u>impcretes</u>
and Bulk Cement Spreader)	
Under 4 yds. (water level)	
4 yds. & under 8 yds. (water level)	
8 yds. & under 18 yds. (water level)	
18 yds. & under 25 yds. (water level))	
25 yds. & under 60 yds. (water level)	27.86
60 yds. & under 75 yds. (water level))	
75 yds. & under 100 yds. (water level))	
100 yds. & under 150 yds. (water level))	
150 yds. & under 250 yds. (water level))	
250 yds. & under 350 yds. (water level))	
350 yds. & over (water level)	27.86
<u>Transit Mix</u>	
Under 8 yrds	
Under 8 yrds & including 12 yrds	
Over 12 yrds	27.86
Transit Mix (Using Boom)	
Transit mix with boom shall receive 16 cents per hour above the appropriate yardage	
classification rate of pay when such boom is used	27.86
Water & Jetting Trucks	
Up to 2,500 gallons	
Up to 2,500 gallons & over	
DW 20's & 21's & other similar Cat type, Terry Cobra LeTourneau pulls, Tournerocker, Euc	
similar type equipment when pulling Aqua/Pak, Water Tank Trailers, & Fuel, and/or Grease	: Tank
Trailer, or other miscellaneous Trailers, (except as defined under "Dump Trucks")	
Heavy Duty Transport (High Bed)	
Heavy Duty Transport(Gooseneck low bed)	
Tiltbed or Flatbed Pull Trailers	
Bootman, Comb. Bootman & Road Oiler	
Flat Rack (2 or 3 axle unit)	27.86
Bus & Manhaul Drivers	
Up to 18,000 lbs. (single unit)	
18,000 lbs. and over	
Warehousemen Spotter	27.86
Winch Truck & "A" Frame Drivers	
Up to 18,000 lbs.	
18,000 lbs. and over	
Warehousemen Spotter	
Warehouse Clerk	
Tire Repairmen	
Truck Repairmen	
Pick Up Truck & Pilot Cars (Jobsite)	
Pick Up Truck & Pilot Cars (Over the road)	
Truck Oil Greaser	
Fuel Truck Driver	
Fuel Man & Fuel Island Man	27.86 27.86
באחבו ווו	.) / טע

Oil Tanker with Pup	27.86
Foreman	27.86

TRUCK DRIVER

Includes but is not limited to:

Driving a tractor trailer combination or a truck to transport goods or materials at the site of a public work or between sites of a public work. (Also, see descriptions listed with Truck Driver rates, if any.)

Craft: WELL DRILLER (Non-Union Rate)

Prevailing wage rates include the base rate as well as all applicable fringes

Well	Driller	30	.3	3!	5

JOB DESCRIPTIONS

- 1. Setting, operating or tending to portable drilling rig machinery and related equipment to drill wells;
- 2. Extending stabilizing jackscrews to support and level a drilling rig;
- 3. Installing water well pumps;
- 4. Drillings wells for industrial water supplies, irrigation water supplies or water supplies for any other purpose; dewatering or other similar purposes; exploration; hole drilling for geologic and hydrologic information; and core drilling for geologic information.

GROUP CLASSIFICATIONS

LABORER, includes but is not limited to:

Group 1

- All cleanup work of debris, grounds, and building including windows and tile
- Dumpmen or Spotter (other than asphalt)
- Handling and Servicing of Flares, Watchmen
- General Laborer
- Guideposts and Highway Signs
- Guardrail Erection and Dismantling
- Limber, Brushloader and Piler
- Pavement Marking and Highway Striping
- Traffic Barrier Erector
- Tending to portable space heaters
- Profilograph work all types manual, self propelled or carts
- Gabion basket, building, handling, installation and rigging
- Dry set paver work
- Traffic Barrier Erector

Group 2

- Choker setter or Rigger (clearing work only) Pittsburgh
- Chipper and similar type brush shredders
- Concrete worker (wet or dry) all concrete work not listed in Group 3 included but not limited to: concrete forms stripping, handling, cleaning, oiling and moving to the next point of installation.
- Crusher or Grizzly Tender
- Greasing Dowels
- Guinea Chaser (Stakemen)
- Panel Forms (wood or metal) handling, cleaning and stripping of Loading and unloading, (Carrying and handling of all rods and material for use in reinforcing concrete
- Railroad Trackmen (maintenance, repair or builders)
- Sloper
- Semi-Skilled Wrecker (salvaging of building materials other than those listed in Group 3)
- Waterproofing work
- Epoxy rebar/dowels and anchoring dowel baskets
- Placement pouring of concrete including any epoxy resin or similar materials, rodding, spreading and tamping concrete, brooming or brushing, hand application of curing compounds, applying topping (wet or dry) colors or grits, and exposed finishes for architectural work
- Concrete patching, dry packing, chipping, stoning, and grouting
- Concrete cold whether/rain protection and curing
- Placement /anchoring of all earth stabilization/filters fabrics.
- Mechanically stabilized Earth (MSE) and Keystone type retaining walls rigging, placing, aligning, backfilling and installation of dead men and any stablilization compenents

- Asphalt Workers (Ironers, Shovelers, Cutting Machine)
- Buggymobile

- Chainsaw, Faller, Logloader and Bucker
- Compactor (all types)
- Concrete Mixer under 1/2 yard
- Concrete Pan Work (Breadpan type), handling, cleaning\stripping
- Concrete Saw, Chipping, Grinding, Sanding, Vibrator
- Cribbing, Shoring, Lagging, Trench Jacking, Hand-Guided Lagging Hammer
- Curbing or Divider machine
- Curb Setter (precast or cut)
- Ditching Machine (hand-guided)
- Drillers Helper, Chuck Tender
- Fence erector including safety, chain link, turtle, field and barbe wire fencing
- Form Raiser, Slip Forms
- Grouting of Concrete Walls, Windows and Door Jams
- Headerboardmen
- Jackhammer, Pavement Breaker, Air Spade
- Mastic Worker (wet or dry)
- Pipewrapper, Kettlemen, Potmen, and men applying asphalt, creosote and similar type materials
- All Power Tools (air, gas, or electric), Post Driver
- Riprap-Stonepaver and RockSlinger, including placing of sack concrete wet or dry Rototiller
- Rigging and Signaling in connection with Laborers' work
- Sandblaster, Potmen, Gunmen or Nozzlemen water blasting not covered in group 5A
- Vibra-screed
- All demolition and wrecking work including but not limited t any torch work cutting, burning, plasma are, dust control, and salvaging (removing and salvaging of all materials, windows, doors, plumbing, and electrical fixtures) and use of customary tools and equipment for demolition and wrecking
- All underpinning foundation work, digging and underpinning pits, removal of debris with tuggers or other methods, cutting, handling and installing all shoring boards and lagging boards used for underpinning and foundation work, placement and tying of steel reinforcing for underpinning piers, all tiebacks and soil nail work drilling and grouting, all soldier beam work and us of customary tools and equipment for underpinning foundation work

Group 3A

- Concrete Specialist
- Setting screeds
- · Screed pins
- Curb forms and curb and gutter forms,
- Using Darby and push floats,
- Hand trowels or hand floating
- Marking edging
- Using base cove or step tools
- Spreading and finishing gypsum
- Concrete grinding machines (the terms does not include Rotomill machines for highway overlay grinding)
- Troweling machines,
- Floating machines
- · Finishing of epoxy or resin materials,
- Operation of skill saw

- Laser Screed
- Laser Level
- Curb and Slipform machines,
- Stamps or other means or texturing,
- Any new devices which are beneficial to the construction of or with concrete or related products.

Group 4

- Burning and Welding in connection with Laborers' work
- Joy Drill Model TWM-2A, Gardner Denver Model DN143 and similar type drills (in accordance with Memorandum of Understanding between Laborers and Operating Engineers dated at Miami, Florida, Feb. 3, 1954) and Track Drillers, Diamond Core Drillers, Wagon Drillers, Mechanical Drillers on Multiple Units
- High scalers including but not limited to laying, anchoring, pinning, cabling and stretching of any rock fall netting, mesh or wire fabric and use of customary tools and equipment for high scaling
- Concrete pump operator
- Heavy Duty Vibrator with Stinger 5" diameter or over
- Pipelayer, Caulker and Bander
- Pipelayer-waterline, Sewerline, Gasoline, Conduit and all other types of composition for any purpose buried under ground outside of building including, stringing, trench shoring, backfilling sanding, caution taping, all walk behind equipment and spotting
- Laborer work in connection with micro tunneling, directional drilling and pipe-jacking
- Cathodic protection, grounding for pipe work
- Cleaning of Utility Lines
- Slip Lining of Utility Lines (including operation of Equipment)
- TV Monitoring and Grouting of Utility Lines
- Asphalt Rakers and Asphalt dump Man
- All mechanical and pressurized pipe work, including the installation of pipe above and below ground, cathodic protection, bolt up, and support installation in connection to water conveyance, c

Group 4A

Foreman

Group 5

- Construction Specialists
- Blasters and Powdermen, all work of loading, placing, and blasting of all powder and explosives of any type, regardless of method used for such loading and placing Asbestos removal
- Lead abatement
- Hazardous waste
- Material removal

Group 5A

- Pavement Marking and Highway Striping
- Pavement Marking and Highway Striping Foreman
- Pavement Marking and Highway Striping work includes but is not limited to: All work by any
 method preformed in connection with the permanent or temporary application and installation
 of pavement marking of any kind, brand, type or style on parking lots, airfields, highways,

streets and other such surfaces and all work performed in connection with removal of pavement.

- Gunite Foremen, Nozzlemen, Rodmen, Gunmen, Materialmen, Reboundmen
- Tunnel and shaft workers/miners and use of customary tools and equipment for tunnel and mine work All worked performed in a compressed air tunnel shaft or chamber including the use of hand, power tools or equipment as necessary in connection with compressed air work

OPERATING ENGINEER, includes but is not limited to:

Group 1

Engineer Assistant

Group 1A

- Heavy Duty Repairman Helper
- Oiler
- Parts man

Group 2

- Compressor Operator
- Material Loader and/or Conveyor Operator (handling building materials)
- Pump Operator

Group 3

- Bobcat or similar loader, 1/4 cu. yd. or less
- Concrete Curing Machines (streets, highways, airports, canals)
- Conveyor Belt Operator (tunnel)
- Forklift (under 20)
- Engineer Generating Plant (500 K.W.)
- Mixer Box Operator (concrete plant)
- Motorman
- Rotomist Operator
- Oiler (truck crane)

Group 4

- Concrete Mixer Operator, Skip type
- Dinky Operator
- Forklift (20' or over) or Lumber Stacker
- Ross Carrier
- Skip Loader Operator (under one (1) cu. yd.)
- Tie Spacer

Group 5

- Concrete Mixers (over one (1) cu. yd.)
- Concrete Pumps or Pumpcrete Guns
- Elevator and Material Hoist (one (1) drum)
- Groundman for Asphalt Milling and similar

- Auger type drilling equipment up to and including 30 ft. depth digging capacity M.R.C.
- Boom Truck or Dual-Purpose a-Frame Truck
- B.L.H. Lima Road Pactor or similar
- Chip Box Spreader (Flaherty type or similar)
- Concrete Batch Plant (wet or dry)
- Concrete Saws (highways, streets, airports, canals)
- Locomotives (over thirty (30) tons)
- Maginnis International Full Slab Vibrator (airports, highways, canals and warehouses)
- Mechanical Finishers (concrete) (Clary, Johnson, Bidwell Bridge Deck or similar types)

- Mechanical Burn, Curb and/or Curb and Gutter Machine (concrete or asphalt)
- Pavement Breaker, Truck Mounted, with compressor combination
- Pavement Breaker or Tamper (with or without compressor combination)
- Power Jumbo Operator (setting slip-forms, etc., in tunnels)
- Roller Operator (except asphalt)
- Self-Propelled Tape Machine
- Self-Propelled Compactor (single engine)
- Self-Propelled Power Sweeper Operator
- Slip-Form Pump (power-driven by hydraulic, electric, air, gas, etc. lifting device for concrete forms)
- Small Rubber-Tired Tractors
- Snooper Crane, Paxton-Mitchell or similar
- Stationary Pipe Wrapping, Cleaning and Bending Machine Operator

Group 7

- Auger type drilling equipment over 30 ft. depth digging capacity M.R.C.
- Compressor (over 2)
- Concrete Conveyor or Concrete Pump, truck or equipment mounted (any assistance required shall be performed by an Assistant to Engineer) Boom length to apply Concrete Conveyor, Building Site
- Drilling and Boring Machine, vertical and horizontal (not to apply to waterliners, wagon drills or jack hammers)
- Crusher Plant Engineer
- Generators
- Kolman Loader
- Material Hoist (two (2) or more drums)
- Mine or Shaft Hoist
- Pipe Bending Machines (pipeline only)
- Pipe Cleaning Machines (tractor-propelled and supported)
- Pipe Wrapping Machines (tractor-propelled and supported)
- Portable Crushing and Screening Plants
- Post Driller And/Or Driver
- Pumps (over 2)
- Screedman (except asphaltic or concrete paving)
- Self-Propelled Boom-Type Lifting Device (center mount) (on ten (10) ton capacity or less)
- Slusher Operator
- Surface Heater and Planer Operator
- Trenching Machine (maximum digging capacity three (3) ft. depth) (Any assistance in the operation, if needed, shall be performed by an Assistant to Engineer)
- Truck-Type Loader
- Welding Machines (gasoline or diesel)

- Asphalt Plant Engineer
- Asphalt Milling Machine
- Cast-In-Place Pipe-Laying Machine
- Combination Slusher and Motor Operator
- Concrete Batch Plant (multiple units)
- Dozer Operator

- Drill Doctor
- Elevating Grader Operator
- Grooving and Grinding Machine (highways)
- Ken Seal Operator
- Loader (up to and including two and one-half (2 1/2) cu. yds)
- Mechanical Trench Shield
- Mechanical Finishers or Spreader Machine (asphalt, Barber-Greene or similar)
- Mixermobile
- Push Cats
- Road Oil Mixing Machine Operator Wood-Mixer (and other similar Pugmill equipment)
- Roller Operator (asphalt)
- Rubber-Tired Earthmoving Equipment (up to and including thirty-five (35) cu. yds. "struck " M.R.C., Euclids, T-Pulls, DW10, 20, 21 and similar)
- Screedman (Barber-Greene and similar) (asphaltic or concrete paving)
- Self-Propelled Compactors with Dozer; Hyster 450, Cat 825 or similar
- Sheepfoot
- Small Tractor (with boom)
- Soil Stabilizer (P & H or equal)
- Timber Skidder (rubber-tired) or similar equipment
- Tractor-Drawn Scraper
- Tractor Operator
- Tractor-Mounted Compressor Drill Combination
- Trenching Machine Operator (over three (3) feet depth)
- Tri-Batch Paver
- Tunnel Badger or Tunnel Boring Machine Operator
- Tunnel Mole Boring Machine
- Vermeer T-600b Rock Cutter

Group 9

- Chicago Boom
- Combination Backhoe and Loader (up to and including 3/8 cu. yd.)
- Combination Mixer and Compressor (gunite)
- Heavy Duty Repairman and/or Welder
- Lull Hi-Lift (twenty (20) feet or over)
- Mucking Machine
- Sub-Grader (Gurries or other types)
- Tractor (with Boom) (D6 or larger)
- Track-Laying-Type Earthmoving Machine (single engine with tandem scrapers)

- Boom-Type Backfilling Machine
- Bridge Crane
- Cary-Lift or similar
- Chemical Grouting Machine
- Derricks (two (2) Group 10 Operators required when swing engine remote from hoist)
- Derrick Barges (except excavation work)
- Euclid Loader and similar types
- Heavy Duty Rotary Drill Rigs
- Lift-Slab (Vagtborg and similar types)

- Loader (over two and one-half (2 1/2 cu. yds. up to and including four (4) cu. yds.)
- Locomotive (over one hundred (100) tons, single or multiple units)
- Multiple-Engine Earthmoving Machines (Euclid Dozers, etc.)
- Pre-Stress Wire Wrapping Machine
- Rubber-Tired Scraper, Self-Loading
- Single-Engine Scraper (over thirty-five (35) cu. yds.)
- Shuttle Car (Reclaim Station)
- Train Loading Station
- Trenching Machine multi-engine with sloping attachments (Jefco or similar)
- Vacuum Cooling Plant
- Whirley Crane (up to and including twenty-five (25) tons)

Group 10A

- Backhoe-Hydraulic (up to and including one (1) cu. yd.)
- Backhoe (up to and including one (1) cu. yd.) (Cable)
- CMI Dual Lane Auto-Grader SP30 or similar type
- Cranes (not over twenty-five (25) tons) (hammerhead and gantry)
- Finish Blade
- Gradalls (up to and including one (1) cu. yd.)
- Motor Patrol Operator
- Power Shovels, Clamshells, Draglines, Cranes (up to and including one (1) cu. yd.)
- Rubber-Tired Scraper, Self-Loading (twin engine)
- Self-Propelled Boom-Type Lifting Device, center mount (over 10 tons up to and including 25 tons)

- Automatic Asphalt or Concrete Slip-Form Paver
- Automatic Railroad Car Dumper
- Canal Trimmer
- Cary Lift, Campbell or similar type
- Cranes (over twenty-five (25) tons)
- Euclid Loader when controlled from the Pullcat
- Gradesetter, Grade Checker
- Highline Cableway Operator
- Loader (over four (4) cu. yds. up to and including twelve (12) cu. yds.)
- Multi-Engine Earthmoving Equipment (up to and including seventy-five (75) cu. yds. struck m.r.c.)
- Multi-Engine Scrapers (when used to Push Pull)
- Power Shovels, Clamshells, Draglines, Backhoes Gradalls (over one (1) cu. yd. and up to and including seven (7) cu. yds. m.r.c.)
- Self-Propelled Boom-Type Lifting Device (center mount) (over 25 tons m.r.c.)
- Self-Propelled Compactor (with multiple-propulsion power units)
- Single-Engine Rubber-Tired Earthmoving Machine, with Tandem Scraper
- Slip-Form Paver (concrete or asphalt)
- Tandem Cats and Scraper
- Tower Crane Mobile (including Rail Mount)
- Truck Mounted Hydraulic Crane when remote control equipped (over 10 tons up to and including 25 tons)
- Universal Liebher and Tower Cranes (and similar types)

- Wheel Excavator (up to and including seven hundred fifty (750) cu. yds. per hour)
- Whirley Cranes (over twenty-five (25) tons)

Group 11A

- Band Wagons (in conjunction with Wheel Excavators)
- Operator of Helicopter) when used in construction work)
- Loader (over twelve (12) cu. yds.)
- Multi-Engine Earthmoving Equipment (over seventy-five (75) cu. yds. "struck" m.r.c.)
- Power Shovels. Clamshells, Draglines, Backhoes, and Gradalls (over seven 7 cu. yds. m.r.c.)
- Remote-Controlled Earth Moving Equipment
- Wheel Excavator (over seven hundred fifty (750) cu. yds. per hour)

Group 11B

• Holland Loader or similar or Loader (over 18 cu. yds.)

OPERATING ENGINEERS - Steel Fabricator & Erector

Group 1

- Cranes over 100 tons
- Derrick over 100 tons
- Self-Propelled Boom Type Lifting Devices over 100 tons

Group 2

- Cranes over 45 tons up to and including 100 tons
- Derrick, 100 tons and under
- Self-Propelled Boom Type Lifting Device, over 45 tons
- Tower Crane

Group 3

- Cranes, 45 tons and under
- Self-Propelled Boom Type Lifting Device, 45 tons and under

Group 4

- Chicago Boom
- Forklift, 10 tons and over
- Heavy Duty Repairman/Welder

Group 5

Boom Cat

OPERATING ENGINEER -PILEDRIVER

Group 1

- Derrick Barge Pedestal mounted over 100 tons
- Clamshells over 7 cu. yds.
- Self-Propelled Boom Type Lifting Device, over 100 tons
- Truck Crane or Crawler, land or barge mounted over 100 tons

- Derrick Barge Pedestal mounted 45 tons up to and including 100 tons
- Clamshells up to and including 7 cu. yds.
- Self-Propelled Boom Type Lifting Device over 45 tons
- Truck Crane or Crawler, land or barge mounted, over 45 tons up to and including 100 tons

Group 3

- Derrick Barge Pedestal mounted under 45 tons
- Self-Propelled Boom Type Lifting Device 45 tons and under
- Skid/Scow Piledriver, any tonnage
- Truck Crane or Crawler, land or barge mounted 45 tons and under

Group 4

- Assistant Operator in lieu of Assistant to Engineer
- Forklift, 10 tons and over
- Heavy Duty Repairman/Welder

Group 5

No current classification

Group 6

Deck Engineer

Group 7

No current classification

Group 8

- Deckhand
- Fireman

Contract #3930 - SPSR-0659(004)



State of Nevada Department of Business & Industry

Office of the Labor Commissioner

INV	Agencies	JODS	

○ Search This Site ○ Search All Sites

ADA Assistance



2021-2022 Prevailing Wage Rate Amendment 1

Amendment 1

- AMENDMENT 1
- Classification Ironworker Zone Rate correction
- County All Regions
- Effective October 4, 2021

The following represents the amended wage rates.

ADD ZONE RATE

In addition to Iron Worker rates add the applicable amounts per DAY, calculated based on a road mile from the Reno or Las Vegas City Hall.

Zone 1-	60 - 75 Miles	\$20.00
Zone 2-	75 - 100 Miles	\$25.00
Zone 3-	100 miles and over	\$75.00

State of Nevada Department of Business & Industry

Office of the Labor Commissioner

\mathbf{NV}^{gov}	<u>Agencies</u>	<u>Jobs</u>	

 \bigcirc Search This Site \bigcirc Search All Sites

ADA Assistance



2021-2022 Prevailing Wage Rate Amendment 1a

Amendment 1a

- AMENDMENT 1a
- Classification Ironworker Wage and Zone Rate combined
- County All Regions
- Effective October 11, 2021

The following represents the amended wage rates.

Craft: Ironworker (Union Rate)

Prevailing wage rates include the base rate as well as all applicable fringes

 Ironworker - Journeyman
 .79.90

 Ironworker - Foreman
 .81.20

 Ironworker - General Foreman
 .85.93

ADD ZONE RATE

In addition to Iron Worker rates add the applicable amounts per day, calculated based on a road mile from the Reno or Las Vegas City Hall.

ቀኅብ ብብ

Zone	60 – 75 miles	ֆ20.00
Zone 2	75 - 100 miles	\$25.00

60 75 miles

Zone 3 100 miles and over \$75.00

ADD PREMIUM PAY

One and one half (1X) the regular straight time hourly rate shall be paid:

For the first two (2) hours worked in excess of eight (8) on a regular workday Monday-Friday

For the first eight (8) hours on Saturday

Double the regular straight time hourly rate shall be paid for all time:

For all hours worked over ten (10) hours in one day or shift.

For any hours worked on Sunday.

For all hours worked over eight (8) on Saturday

For all hours worked on Holidays

Shift Pay

- 1. 2nd shift add 6% of hourly wage
- 2. 3rd shift add 13% of hourly wage
- 3. Dedicated shift add 6% of hourly wage

RECOGNIZED HOLIDAYS

New Year's Day, President's Day, Memorial Day, Independence Day, Labor Day, Thanksgiving Day, Day after Thanksgiving Day, Christmas Day.



State of Nevada Department of Business & Industry

Office of the Labor Commissioner

NV	<u>Agencies</u> <u>Jobs</u>	

○ Search This Site ○ Search All Sites

ADA Assistance



2021-2022 Prevailing Wage Rate Amendment 5

Amendment 5

- AMENDMENT 5
- Classification Mechanical Insulator ZONE RATE
- County Washoe County and Northern Nevada Rural Regions
- Effective November 12, 2021

The following represents the amended wage rates.

Craft: MECHANICAL INSULATOR ZONE PAY(Union Rate)

Prevailing wage rates include the base rate as well as all applicable fringes

ADD ZONE RATE

In addition to MECHANICAL INSULATOR rates add the applicable amounts per <u>DAY</u>, calculated based on a radius figured from Reno City Hall:

Zone 1	0 to 20 miles	\$11.00
Zone 2	21 to 40 miles	\$21.00
Zone 3	41 to 60 miles	\$31.00
Zone 4	Over 60 miles	\$85.00



State of Nevada Department of Business & Industry

Office of the Labor Commissioner

IN V	Agencies Jobs	

○ Search This Site ○ Search All Sites

ADA Assistance

TX 7.gov



2021-2022 Prevailing Wage Rate Amendment 6

Amendment 6

- AMENDMENT 6
- Classification Laborer Recognized Holidays
- County Washoe County and Northern Nevada Rural Regions
- Effective November 23, 2021

The following represents the amended wage rates.

Craft: Laborer(Union Rate)

Prevailing wage rates include the base rate as well as all applicable fringes

RECOGNIZED HOLIDAYS

If any of these holidays fall on Sunday, the Monday following shall be considered a Holiday.

New Year's Day, President's Day, Memorial Day, Fourth of July, Labor Day, Admission Day, Thanksgiving Day, Day after Thanksgiving Day, Christmas Day.

NDOT BIDDER SUBCONTRACTOR AND SUPPLIER INFORMATION

ENTERPRISE SUBCONTRACTORS AND SUPPLIERS

DBEs and SBEs must be certified by the Nevada Unified Certification Program. DBE and SBE participation is calculated at 100% of each subcontractor's bid amount and 60% of each supplier's bid amount. Total DBE and SBE participation is subject to NDOT verification.

Contract No.: 3930 Location: SR 659

Project No(s): SPSR-0659(004) **Bid Amount:** \$2,633,633.00

Contractor: Granite Construction Company

Address: 585 West Beach Street Watsonville, CA 95076

Enterprise Goal Type: SBE

Enterprise Goal: 4.50 % **Phone:** (831) 724-1011

	Subcontractor or Supplier	<u>Supplier</u>	Bid Amount	Non-Enterprise Bid Amount	<u>Participation</u>
1	Titan Electrical Contracting, Inc. 5450 Mill Street #100 Reno, NV 89502 (775) 857-4500 Enterprise Type: SBE	No	\$86,960.00	\$0.00	\$86,960.00
	Description: Electrical Item No(s).: 6230230, 6230775, 6231820, 6280120)(Partial)			
2	MAPCA SURVEYS INC 9650 Gateway Drive, Suite 102 RENO, NV 89521 (775) 842-2421 Enterprise Type: DBE/SBE Description: Survey Item No(s).: 6280120(Partial)	No	\$14,885.00	\$0.00	\$14,885.00
3	Desert Commercial Sweeping Inc. 5620 Madras Street Carson City, NV 89704 Enterprise Type: SBE Description: Sweeping	No	\$29,900.00	\$10,000.00	\$19,900.00
	Item No(s).: 2020990(Partial), 2020995(Partial)				
1	Total Participation Goal: \$118,513.49		Total	Participation:	\$121,745.00

Contract Number: 3930 -- Granite Construction Company

NDOT BIDDER SUBCONTRACTOR AND SUPPLIER INFORMATION

SUBCONTRACTORS EXCEEDING FIVE (5) PERCENT OF THE BID AMOUNT

None Listed

SUBCONTRACTORS EXCEEDING ONE (1) PERCENT OF THE BID AMOUNT

Subcontractors exceeding 1 percent or \$50,000 (whichever is greater)

Company Name: Titan Electrical Contracting, Inc. Exceeds \$250,000: No

NV License No.: 69814 Supplier: No

NV License Limit: Unlimited

Description: Electrical

Item No(s).: 6230230, 6230775, 6231820, 6280120(Partial)

Company Name: Nevada Barricade & Sign Company, Inc. Exceeds \$250,000: No

NV License No.: 0052315 Supplier: No

NV License Limit: Unlimited

Description: Signage / Striping / Guardrail

Item No(s).: 6180250, 6280120(Partial), 6320800, 6320830, 6320870, 6320920, 6320930, 6320950, 6321010,

6341030, 6341060

Company Name: Pavement Recycling Systems, Inc. Exceeds \$250,000: No

NV License No.: 0036228 Supplier: No

NV License Limit: Unlimited

Description: Cold Milling

Item No(s).: 2020990(Partial), 2020995(Partial)

OTHER SUBCONTRACTORS AND SUPPLIERS USED

Subcontractors and suppliers not otherwise listed in the Enterprise, or Exceeding 5%, or 1% Reports

None Listed

OTHER SUBCONTRACTORS AND SUPPLIERS NOT USED

None Listed

Bid Tabulation Nevada Department of Transportation

Contract No.: 3930

Contract Description: mill and fill

Project No(s).: SPSR-0659(004)

Awarded To: Granite Construction Company 585 West Beach Street Watsonville, CA 95076

Bids Opened:July 07, 2022, 1:30 PM

Contract Location: SR 659

Amount: \$2,633,633.00

Date: July 21, 2022

				Engineer's	Estimate	Granite Constru 585 West B Watsonville	each Street	Sierra Nevada C PO Box Sparks, I	50760				
Item No.	Quantity	Unit	Description	Unit Price	Amount	Unit Price	Amount	Unit Price	Amount	Unit Price	Amount	Unit Price	Amount
2020925	13,000	EACH	REMOVAL OF PULL BOX	\$200.00	\$2,600.00	\$240.00	\$3,120.00	\$250.00	\$3,250.00				•
2020935	20.000	CUYD	REMOVAL OF COMPOSITE SURFACE	\$200.00	\$4,000.00	\$200.00	\$4,000.00	\$300.00	\$6,000.00				
2020955	16.000	LINFT	REMOVAL OF BITUMINOUS SHOULDER DIKE	\$10.00	\$160.00	\$37.00	\$592.00	\$30.00	\$480.00				
2020990	56,867.000	SQYD	REMOVAL OF BITUMINOUS SURFACE (COLD MILLING)	\$1,50	\$85,300.50	\$5.40	\$307,081.80	\$4.25	\$241,684.75				
2020995	2,843,000	SQYD	REMOVAL OF BITUMINOUS SURFACE (MISCELLANEOUS COLD MILLING)	\$2,00	\$5,686.00	\$5.90	\$16,773,70	\$4,25	\$12,082,75				
3020140	15.000	CUYD	TYPE 1 CLASS B AGGREGATE BASE	\$300,00	\$4,500.00	\$290.00	\$4,350.00	\$250.00	\$3,750.00				
4020130	16,000	LINFT	PLANTMIX BITUMINOUS SHOULDER DIKES	\$25,00	\$400.00	\$170.00	\$2,720.00	\$200.00	\$3,200.00				
4020180	9,278.000	TON	PLANTMIX SURFACING (TYPE 2) (WET)	\$100.00	\$927,800.00	\$132.00	\$1,224,696.00	\$145.00	\$1,345,310.00				
4030110	2,182.000	TON	PLANTMIX OPEN-GRADED SURFACING (3/8-INCH) (WET)	\$105.00	\$229,110.00	\$205.00	\$447,310.00	\$215,00	\$469,130.00				
6090260	9.000	EACH	ADJUSTING MANHOLE COVERS (METHOD B)	\$1,500.00	\$13,500.00	\$4,200.00	\$37,800.00	\$2,000.00	\$18,000.00				
6090570	1.000	EACH	ADJUSTING COVERS (SPECIAL)	\$2,500,00	\$2,500.00	\$4,200.00	\$4,200.00	\$2,000.00	\$2,000.00				
6090600	3,000	EACH	ADJUSTING VALVE COVERS (METHOD B)	\$1,000.00	\$3,000.00	\$4,200.00	\$12,600,00	\$1,500.00	\$4,500.00				
6130880	19.000	LINFT	CLASS AA CONCRETE CURB AND GUTTER (TYPE 7) (MODIFIED)	\$200.00	\$3,800.00	\$195.00	\$3,705,00	\$345,00	\$6,555.00				
6180250	84,000	LINFT	REMOVE AND RESET GUARDRAIL	\$15.00	\$1,260,00	\$65.75	\$5,523.00	\$67.00	\$5,628.00				
6230230	13.000	EACH	NO, 5 PULL BOX	\$1,500.00	\$19,500.00	\$1,040.00	\$13,520,00	\$1,040.00	\$13,520.00				
6230775	96.000	EACH	LOOP DETECTOR	\$550.00	\$52,800.00	\$690,00	\$66,240.00	\$690.00	\$66,240.00				
6231820	120.000	LINFT	3-INCH CONDUIT	\$40.00	\$4,800.00	\$40.00	\$4,800.00	\$40.00	\$4,800.00				
6240130	1,000	FA	UNIFORMED TRAFFIC CONTROL OFFICER	\$21,000.00	\$21,000.00	\$21,000.00	\$21,000.00	\$21,000.00	\$21,000.00				
6240140	30.000	DAY	TRAFFIC CONTROL SUPERVISOR	\$800.00	\$24,000.00	\$1,400.00	\$42,000.00	\$650.00	\$19,500.00				
6250490	1.000	LS	RENT TRAFFIC CONTROL DEVICES	\$150,000.00	\$150,000.00	\$150,000.00	\$150,000.00	\$140,454.50	\$140,454.50				
6280120	1.000	l,S	MOBILIZATION	\$99,028.59	\$99,028.59	\$192,947.25	\$192,947.25	\$175,000.00	\$175,000.00				
6320800	1,120,000	SQFT	EPOXY PAVEMENT STRIPING (VARIES)	\$25.00	\$28,000,00	\$10.00	\$11,200.00	\$10,00	\$11,200,00				
6320830	633.000	LINFT	EPOXY PAVEMENT STRIPING (8-INCH DOTTED WHITE)	\$4.00	\$2,532,00	\$0,75	\$474.75	\$0.75	\$474,75				
6320870	2.960	MILE	EPOXY PAVEMENT STRIPING (BROKEN WHITE)	\$1,800.00	\$5,328.00	\$1,000.00	\$2,960,00	\$1,000.00	\$2,960.00				
6320920	1.580	MILE	EPOXY PAVEMENT STRIPING (6-INCH SOLID WHITE)	\$3,500.00	\$5,530.00	\$5,000.00	\$7,900.00	\$5,000.00	\$7,900.00				
6320930	2,640.000	LINFT	EPOXY PAVEMENT STRIPING (8-INCH SOLID WHITE)	\$5.00	\$13,200.00	\$0.75	\$1,980.00	\$0.75	\$1,980.00				
6320950	68.000	LINFT	EPOXY PAVEMENT STRIPING (12-INCH SOLID WHITE)	\$15.00	\$1,020.00	\$6.00	\$408.00	\$6.00	\$408.00				
6321010	1.480	MILE	EPOXY PAVEMENT STRIPING (SOLID YELLOW)	\$2,500.00	\$3,700.00	\$4,000.00	\$5,920.00	\$4,000.00	\$5,920.00				

Item No.	Quantity	Unit	it Description	Engineer's Estimate		Granite Construction Company 585 West Beach Street Watsonville, CA 95076		Sierra Nevada Construction, Inc. PO Box 50760 Sparks, NV 89435					
				Unit Price	Amount	Unit Price	Amount	Unit Price	Amount	Unit Price	Amount	Unit Price	Amourt
6341030	1,071.000	LINFT	THERMOPLASTIC PAVEMENT MARKING (24-INCH SOLID WHITE)	\$25.00	\$26,775.00	\$16.50	\$17,671.50	\$16.75	\$17,939.25				
6341060	907,000	SQFT	THERMOPLASTIC PAVEMENT MARKING (VARIES)	\$25,00	\$22,675.00	\$20.00	\$18,140.00	\$20.00	\$18,140.00				
6370110	1,000	LS	TEMPORARY POLLUTION CONTROL	\$5,000.00	\$5,000.00	\$2,000.00	\$2,000.00	\$5,000.00	\$5,000.00				
			Totals:		\$1,768,505,09	·	\$2,633,633.00		\$2,634,007.00				

CLERK OF THE COURT

MONTHLY FINANCIAL STATEMENT

STATE OF NEVADA, COUNTY OF WASHOE

Month Ending July 31, 2022

Alicia L. Lerud, Clerk of the Court, in compliance with NRS 19.090,and being first duly sworn, and under penalty of perjury, deposes and says that the following is a full and correct statement of all fees, percentages or compensation received in my official capacity during the preceding month:

Clerk of the Court	Law Library Fund	\$ 5,445.00
	Additional Divorce Filing Fee	\$ 135.00
	*County General Fund	\$ 96,666.50
	eFile Fee (General Fund)	\$ 12,900.00
	State Civil Fee	\$ 16,737.00
	Legal Aid Filing Fee	\$ 21,259.00
	TOTAL	\$153,142.50

District Court Administrator/Clerk of Court

^{*} Included in County General Fund are the following fees: balance of civil action, certified copies of all miscellaneous.

CASH REGIS	STER
READOL	JT
T.R. Rec.No.	
(Doc. No)	

UNIT ID. CLERK - JUDICIAL
Date: August 2, 2022

FOR AUDIT AND CONTROL PURPOSES PLEASE INDICATE THE REASON FOR THIS COLLECTION. (Attach any additional document if this would help to clarify the collection.)

DISTRICT COURT FEES COLLECTED FOR July 2022

ACCOUNTS TO BE CREDITED						1		
		ACCOUNTING CODE NUMBERS			AMOUNT			
CR/GF/OP	ACCOUNT DESCRIPTION	ORDER	COST CENTER	ACCOUNT	-			
OP	Legal Aid (Washoe Legal Services) (01)		990023	441007	11,035.50	legalaid	\$	21,259.0
OP	Legal Aid (Elderly Indigent) Sr. Center (02)		250411	460720	3,818.50			
OP	State Civil (03)		990019	441022	11,392.00	state civil	100000	16,737.0
GF	Law Library (04)		123100	460222		law library		5,445.0
GF	Clerk Fees (05,6,7)		120101	460210	24,472,00	general	\$	109,566.5
CR	DC Technology SB106 (06)	20038	120105	460210	504.00			
OP	Legal Aid (Washoe Legal Services) (08)		990023	441078	6,405.00		her to the terminal of the ter	
GF	Additional Divorce Answer Fee (09)		120231	460220	135.00	add'l div	\$	135.0
GF	Mediation (10)		120331	471205	2,340.00			
OP	Neighborhood Justice Center (10J)		270710	460225	2,340.00			
GF	Arbitration (11)		120111	471215		TOTAL:	\$	153,142.5
OP	Displaced Homemakers (12)		990019	441021	3,150.00		-	
GF	Divorce Training (13)		120231	460223	550.00			
GF	Family Mediation Fee (14)		120331	471210	150.00	1		
GF	CD Recording/Record on CD (15,17)		120311	485300	525.00			
OP	Vital Statistics (State of NV) (18)		990019	441004	1,100.00			
OP	State of NV (OAC / Tech) (19)		990019	441020	630.00			
OP	State of NV (OAC / Judges) (20)		990019	441019	315.00			
CR	Court Expansion Fees AB65 (21)	20326		460211	54,892.00	1		
CR	Court Security Fees AB65 (22)	20335		460213	9,360.00			
CR	Mtn to Modify Div SB388	20408		460214	770.00			
CR	Opp Mtn to Mod Div SB388	20409		460215	164.00			
GF	eFile Subscription		120106	460212	12,900.00			
GF	Attorney ID Badge Fee	VI -oc	120101	485320		1		
GF	Attorney ID Badge Fee PW	المستفيين	160100	485100		1		
GF	Law Library Fine/Fee		123100	485100				
OP	Foreclosure Mediation State (34)		990019	460121	150.00			
GF	Foreclosure Mediator (35)	20444		460220	600.00			
GF	Over/Short (Filing Office)		120231	711300	(0.50)	1		

 Prepared By:
 Valerie Moser

 ACCEPTED BY:
 Linda Jacobs

 Washoe County Interim Treasurer